

2011-12 UTSA Roadrunners Women's Basketball Almanae



1 • Judy Jones5-9 • G/F • So.Monroe, La.



3 • Jermini Malone 5-2 • G • Jr. Saline, La.



4 • Jalisa Montgomery 5-9 • F • Jr. Little Rock, Ark.



10 • Kamra King 5-6 • G • Fr. Norman, Okla.



11 • Jenny Menz 5-11 • F • Fr. Jena, Germany



15 • Simone Young 5-8 • G • Jr. Marion, Ark.



22 • Ashley Gardner 6-0 • G/F • Sr. North Little Rock, Ark.



23 • Whitney York 5-5 • G • Jr. Bryan, Texas



24 • Ashley Spaletta 5-9 • G • Fr. Magnolia, Ark.



30 • Ijeoma Waturuocha 5-9 • G/F • Sr. Houston, Texas



32 • Whitney Wright 6-3 • C • Jr. Springer, Okla.



33 • Mannasha Bell 5-11 • F • Fr. Fort Smith, Ark.



34 • Lyndi Thorman 6-3 • F • Jr. Macomb, Ill.



55 • Cori Cooper 6-1 • F • Jr. Copperas Cove, Texas



Rae Rippetoe Blair Head Coach 12th Season



Lubomyr Lichonczak Associate Head Coach 10th Season



Tai Dillard Assistant Coach Fifth Season



Koty Cowgill Assistant Coach Seventh Season



KC Cowgill Director of Operations Third Season

Table of Contents

Season Outlook	2-3
Preseason Honors	4
Roster	<u>.</u> 5
Schedule	
	6 7
Media Information	
goUTSA.com	8
Ashley Gardner	10-11
ljeoma Waturuocha	12-13
Jermini Malone	14-15
\A/hitnov Vork	16-17
Whitney Wright	18-19
Lyndi Thorman	20-21
Lyndi Thorman	
Ćori Cooper	22-23
Judy Jones	24-25
Jalisa Montgomery/Simone Young	26
Kamra King/Jenny Menz	27
Ashley Spaletta/Mannasha Bell	28
Meet The Staff	
Rae Rippetoe-Blair	30-32
Lubomyr Lichonczak	33
T · D·II′ I	$\frac{1}{2}$ 34
	35
Koty Cowgill	36
KC Cowgill	30
Support Staff	36
Dr. Ricardo Romo	37
Lynn Hickey	38
Opponents	
Opponents	40-43
Southland Conference Tournament	44-45
Southland Conference	46
Season Review	
2010-11 Results	48
Final Stats	— <u>19</u>
Team/Individual Highs	— 7 ,
Box Scores	50-55
Southland Conference Review	56
	50
History/Records	
Team Records	58
Individual Records	59
Career Top 10 Lists	
Single-Season Top 10 Lists	61
1,000-Point Club	62
Top Scorers	63
Top Scorers	64
Top Rebounders	65
Honor Roll	66
Opponent Records	
	68
	69-75
Year-by-Year Results	
All-Time Series Results	76-82
Monica Gibbs	83
All-Time Letterwinners	84

General Information	
Location	San Antonio, Texas
Enrollment	31,114
Founded	1969
Nickname	Roadrunners
Colors _ Navy blue (289),	orange (1665) and white
Home Court	Convocation Center
Capacity	
Conference	Southland (West)
Affiliation	NCAA Division I
Athletic Director	Lynn Hickey
Alma Mater	Ouachita Baptist/1973
President	Dr. Ricardo Romo
Alma Mater	Texas/1967
Athletic Department Phone	e210-458-4161
Ticket Office Phone	210-458-UTSA
Internet Address	goUTSA.com

Team Information

Head Coach	Rae Rippetoe-Blair
Alma Mater	Oklahoma State/1985
Career Record	299-1 <i>77/17t</i> h season
School Record	192-133/12th season
Associate Head Coach _	Lubomyr Lichonczak
Alma Mater	Idaho/1978
Assistant Coach	Tai Dillard
Alma Mater	Texas/2003
Assistant Coach	Koty Cowgill
Alma Mater	Briar Cliff/2004
Director of Basketball Ope	
Basketball Office Phone_	210-458-4171
Basketball Office Fax	210-458-4180
First Year of Basketball	1981-82
Overall All-Time Record _	435-401
Overall SLC All-Time Reco	ord168-160
Last NCAA Apperance _	_ 2009 (L, 82-87 (OT), Baylor)

CREDITS

The 2011-12 Women's Basketball Almanac was designed, written and edited by Assistant Athletics Communications Director Jordan Korphage. Assistance provided by Athletics Communications Director Kyle Stephens, Associate Director Brian Hernandez and Assistant Director Tony Baldwin.

Photography

Jeff Huehn and Mark McClendon.

Season Outlook

After winning the Southland Conference's West Division for the second time in the last three seasons, the UTSA women's basketball team will look to add to its trophy case again in 2011-12 with a mixture of newcomers and veterans.

Selected by the league's head coaches and sports information directors to win the West Division, the Roadrunners return eight players from last year's squad that finished 16-15 overall, including an 11-5 Southland mark. Joining the returners will be six newcomers that include a pair of junior college transfers – Jalisa Montgomery and Simone Young – to go along with freshmen Mannasha Bell, Kamra King, Jenny Menz and Ashley Spaletta.

Rae Rippetoe-Blair, the longest tenured coach in program history, returns to the bench in 2011 and welcomes back Cori Cooper, Ashley Gardner, Jermini Malone, Lyndi Thorman, Ijeoma Waturuocha and Whitney Wright. In addition, Blair welcomes back a pair of all-conference performers in Whitney York and Judy Jones, both of whom missed the 2010-11 season.

Blair enters the season needing just one win to reach 300 for her career while eight wins would give her 200 at UTSA.

UTSA will be charged with replacing all-league performers Amber Gregg and Ashleigh Franklin along with Alysse Davis, who set the school's single-season and career blocks record last year.

The frontcourt received a boost last season with the addition of Thorman, who joined UTSA after a year at Western Illinois. The Macomb, Ill., native became a key part of the squad down the stretch. Thorman averaged 8.5 points and 4.2 rebounds per game in conferece action, where she shot 45.9-percent and recorded double-doubles in wins against Stephen F. Austin (Feb. 12) and Nicholls (Feb. 19).

Wright and Cooper will look to build upon their campaigns last season in which the pair combined to start 10 games while newcomers Montgomery, Menz and Bell will vie for playing time, as well.

Montgomery led Arkansas Baptist in rebounding last season and at 5-11, Menz will provide valuable size and a wealth of international playing experience after spending time on the 16U, 18U and 20U German National teams. Bell, a 5-11 freshman, is another versatile athlete at Blair's disposal. The Fort Smith, Ark., native was a McDonald's All-America nominee and was named All-Class 7A three times in four different sports (basketball, volleyball, softball, track & field).

While the backcourt will look different without Gregg, the school's all-time leader in 3-pointers made, the return of York will help lead an experienced group for the Roadrunners.

The Bryan, Texas, native led the team with 15.0 points per game in 2009-10 and was a preseason first-team All-Southland pick a year ago before an injury in fall practice prematurely ended her campaign. York is joined by Malone, who spent much of last season among the nation's best in assist to turnover ratio.



Junior Jermini Malone ranked among the nation's best distributors for much of last season. She finished with 91 assists (2.9 apg).

Season Outlook



Junior Lyndi Thorman came alive in the second half of the 2010-11 season and averaged 8.5 points and 4.2 rebounds in Southland action.


Malone averaged 4.7 points and 3.0 assists per game and appeared in every contest with eight starts. She was a key part in most of UTSA's victories, especially her effort to lead a 17-1 run in the final three minutes of a comeback win at Texas State (Jan. 22), in which Malone scored nine points and collected three steals.

Waturuocha and Jones, who returns after redshirting the 2010-11 season, will also see time in the backcourt along with newcomers King, Spaletta and Young. Another versatile athlete, Jones averaged 10.6 points and 6.8 rebounds per game in 2009-10 and was named second-team All-Southland. At 5-9, Jones also can play small forward or provide a matchup problem for opponents in the backcourt.

Known for her outside shooting, Young comes to UTSA after averaging more than 11 points per contest in two seasons at Arkansas Baptist, where she was teammates with Montgomery and Gardner. She helped lead the Lady Buffaloes to a 40-18 record during her tenure after being a four-year starter at West Memphis High school.

King and Spaletta join the Roadrunners after stellar high school careers. Like Bell, the pair were both McDonald's All-America nominees last season. A four-year starter at point guard for Norman (Okla.) High School, King was named to the Oklahoma Girls Basketball Coaches Association's All-State Team after averaging 14.8 points per game. As a sophomore, she earned notoriety as the state's most accurate 3-point shooter and scored 50 points in three straight state tournament games. Spaletta, a three-time All-Class 5A selection at Magnolia (Ark.) High School averaged 16 points per contest as a senior and was twice named to the state's All-Tournament Team.

UTSA opens its season on Nov. 11 against Missouri at the Convocation Center. The 2011-12 slate includes 11 postseason squads from a season ago and 18 home games. The Roadrunners have qualified for the Southland Tournament every year under Blair and will look to earn its third NCAA Tournament berth at the conference tournament, March 6-9 at the Merrell Center in Katy, Texas.



Junior Whitney York returns after missing the 2010-11 season with an injury. In 2009-10, York was a second-team All-Southland selection after averaging 15.0 points per game.

2011-12 Southland Conference Women's Basketball Preseason Polls

Head Coaches (first-place votes)		SIDs (first-place votes)	
East Division		East Division	
McNeese State (9)	_ 64	McNeese State (9)	64
Central Arkansas (2)	_ 54	Central Arkansas (2)	
Lamar (1)	_ 50	Lamar (1)	
Northwestern State	_ 33	Northwestern State	34
Nicholls	_ 23	Southeastern Louisiana	26
Southeastern Louisiana		Nicholls	
West Division		West Division	
UTSA (6)	_60	UTSA (5)	<i>57</i>
Stephen F. Austin (4)	_ 56	Stephen F. Austin (3)	56
Sam Houston State (2)	_ 52	Sam Houston State (3)	52
UT Arlington	_ 31	UT Arlington	
Texas State		Texas State (1)	
Texas A&M-Corpus Christi	_ 21	Texas A&M-Corpus Christi	22

2011-12 Southland Conference Women's Basketball Preseason Teams

First Team

Name	CI.	Pos.	School	Hometown
Ashlyn Baggett	Jr.	G	McNeese State	lota, La.
Kalis Loyd	Jr.	G	Lamar	Malmoe, Sweden
Tammara Marion	Sr.	G	Stephen F. Austin	Houston, Texas
Britni Martin	Jr.	G	Sam Houston State	Conroe, Texas
Megan Herbert	Jr.	F	Central Arkansas	Rogers, Ark.

Second Team

Name	Cl.	Pos.	School	Hometown
KK Babin	So.	G	Nicholls	Gonzales, La.
Caitlyn Baggett	Jr.	G	McNeese State	lota, La.
Diamond Ford	Jr.	G	Texas State	Houston, Texas
Sequeena Thomas	Jr.	F	Sam Houston State	Allentown, Pa.
Monique Whittaker	Sr.	F	Lamar	Livingston, Texas

Numerical Roster

No. Name	Pos.	Ht.	YrExp.	Hometown/Last School
1 Judy Jones	G/F	5-9	So1L	Monroe, La./Wossman HS
3 Jermini Malone	G	5-2	Jr2L	Saline, La./Saline HS
4 Jalisa Montgomery	F	5-9	JrTR	Little Rock, Ark./Arkansas Baptist
10 _ Kamra King	G	5-6	FrHS	Norman, Okla./Norman HS
11 _ Jenny Menz	F	5-11 _	FrHS	Jena, Germany/Freidrich Gutsmuths
15 _ Simone Young	G	5-8	JrTR	Marion, Ark./Arkansas Baptist
22 _ Ashley Gardner	G/F	6-0	Sr1L	North Little Rock, Ark./Arkansas Baptist
23 _ Whitney York	G	5-5	Jr2L	Bryan, Texas/BryanHS
24 _ Ashley Spaletta	G	5-9	FrHS	Magnolia, Ark./Magnolia HS
30 _ Ijeoma Waturuocha	G/F	5-9	Sr1L	Houston, Texas/Westbury Christian
32 _ Whitney Wright	C	6-3	Jr2L	Springer, Okla./Healdton HS
33 _ Mannasha Bell	F	5-11 _	FrHS	Fort Smith, Ark./Northside HS
34 _ Lyndi Thorman	F	6-3	Jr1L	Macomb, Ill./Western Illinois
55 _ Cori Cooper	F	6-1	Jr2L	_Copperas Cove, Texas /Copperas Cove HS

Head Coach: Rae Rippetoe-Blair/12th season

Associate Head Coach: Lubomyr Lichonczak/10th season

Assistant Coach: Tai Dillard/fifth season

Assistant Coach: Koty Cowgill/seventh season overall, fourth as assistant coach

Director of Basketball Operations: KC Cowgill/third season

Alphabetical Ros	ter
Name	No.
Mannasha Bell	_ 33
Cori Cooper	_ 55
Ashleigh Franklin	_ 40
Ashely Gardner	_ 22
Judy Jones	1
Kamra King	_ 10
Jermini Malone	3
Jenny Menz	_ 11
Jalisa Montgomery	4
Ashley Spaletta	_ 24
Lyndi Thorman	_ 34
ljeoma Waturuocha	_ 30
Whitney Wright	_ 32
Whitney York	_ 23
Simone Young	_ 15

Pronunc	ciation Guide
Jermini	Germany
Jalisa	ja-LEE-sa
ljeoma Waturuocha	EE-ja-ma Water-o-cha
Mannasha	mah-NAH-sha
Lubomyr Lichonczak	LU-ba-meer li-KON-zick

We are UTSA

When referencing University of Texas at San Antonio athletics, please use the acronym **UTSA** and the nickname **Roadrunners**. Please refrain from using UT-San Antonio, Texas-San Antonio, UT-SA or any other variations.

Schedule

Day	Date	OPPONENT	LOCATION	TIME
Sat.	Nov. 5	McMurry!	San Antonio	2 p.m.
Fri.	Nov. 11	Missouri	San Antonio	6 p.m.
Mon.	Nov. 14	at TCU	Ft. Worth, Texas	6 p.m.
Fri.	Nov. 18	FIU	San Antonio	7 p.m.
Tue.	Nov. 22	at UNLV	Las Vegas, Nev.	7 p.m.
Fri.	Nov. 25	Detroit vs. Utah \$	San Antonio	5 p.m.
Fri.	Nov. 25	South Alabama \$	San Antonio	7 p.m. ^
Sat.	Nov. 26	South Alabama vs. Utah \$	San Antonio	3 p.m.
Sat.	Nov. 26	Detroit \$	San Antonio	5 p.m. ^
Wed.	Nov. 30	at Southern Cal	Los Angeles, Calif.	9 p.m.
Sun.	Dec. 4	Houston	San Antonio	2 p.m.
Fri.	Dec. 9	Wichita State	San Antonio	7 p.m.
Tue.	Dec. 20	Texas-Pan American vs. Colorado %	San Antonio	5 p.m.
Tue.	Dec. 20	Creighton %	San Antonio	7 p.m. ^
Wed.	Dec. 21	Creighton vs. Colorado %	San Antonio	5 p.m.
Wed.	Dec. 21	Texas-Pan American %	San Antonio	7 p.m. ^
Wed.	Dec. 28	at SMU	Dallas, Texas	7 p.m.
Fri.	Dec. 30	Rice	San Antonio	7 p.m.
Sat.	Jan. 7	Sam Houston State *	San Antonio	2 p.m.
Wed.	Jan. 11	at Texas A&M-Corpus Christi *	Corpus Christi, Texas	7 p.m.
Sat.	Jan. 14	Stephen F. Austin *	San Antonio	2 p.m.
Wed.	Jan. 18	at Northwestern State *	Natichitoches, La.	7 p.m.
Sat.	Jan. 21	Texas State *	San Antonio	2 p.m.
Sat.	Jan. 28	at Sam Houston State *	Huntsville, Texas	2 p.m.
Wed.	Feb. 1	at UT Arlington *	Arlington, Texas	6 p.m.
Sat.	Feb. 4	Lamar *	San Antonio	2 p.m.
Wed.	Feb. 8	at Southeastern La. *	Hammond, La.	7 p.m.
Sat.	Feb. 11	at Stephen F. Austin *	Nacogdoches, Texas	6 p.m.
Wed.	Feb. 15	McNeese State *	San Antonio	7 p.m.
Sat.	Feb. 18	at Nicholls *	Thibodaux, La.	3:30 p.m.
Wed.	Feb. 22	Texas A&M-Corpus Christi *	San Antonio	7 p.m.
Sat.	Feb. 25	at Texas State *	San Marcos, Texas	2 p.m.
Wed.	Feb. 29	Central Arkansas *	San Antonio	7 p.m.
Sat.	March 3	UT Arlington *	San Antonio	4 p.m.
TueSat.	March 6-9	Southland Conference Tournament	Katy, Texas	TBA

All times Central and subject to change • Home games in **bold** played at UTSA Convocation Center

^ Will tip 30 minutes following conclusion of preceding game
! exhibition game • \$ UTSA Thanksgiving Classic • % UTSA Holiday Classic

* Southland Conference game

Media Information

MEDIA COVERAGE

The UTSA Athletics Communications Office assists members of the media with their coverage of all UTSA sports by providing feature ideas, notes, statistics and travel plans. In addition to the 2011-12 UTSA Women's Basketball Almanac, media members may check the athletic department's web site — goUTSA.com — for the latest information pertaining to all 17 sports.

INTERVIEW POLICY

All interviews with basketball student-athletes and coaches must be arranged at least 24 hours in advance by contacting the UTSA Athletics Communications Office. Telephone interviews are available to the media on a "call-back" basis only and at a time that is convenient for the student-athlete. Postgame interviews with coaches and players will be conducted courtside following a 10-minute "cooling off" period. The UTSA locker room is closed to the media.

MEDIA SERVICES

Media members are encouraged to contact the UTSA Athletics Communications Office at least 24 hours in advance for credentials. Credentials can be picked up with proper identification at the will call table located in the South Lobby of the Convocation Center. The press row phone is (210) 458-4566. A fax machine (210/458-4569) located in UTSA Athletics Communications Office adjacent to the Convocation Center.

PRACTICES

UTSA welcomes all media to attend basketball practices during the season with advance notice. The UTSA Athletics Communications Office requests media members to contact the sport's SID for practice times, photo opportunities and interview requests. In most cases, studentathletes and coaches will be made available after practice.

LIVE STATISTICS

Live statistics for all UTSA home basketball games can be found online at *goUTSA*. *com*.

UTSA ATHLETICS COMMUNICATIONS



Kyle Stephens Assistant AD (210) 458-4551 kyle.stephens@utsa.edu



Brian Hernandez Associate Director(210) 458-4907
brian.hernandez 1 @utsa.edu



Tony Baldwin
Assistant Director
(210) 458-6460
anthony.baldwin@utsa.edu



Jordan Korphage
Assistant Director (WBB Contact)
(210) 458-4930
jordan.korphage@utsa.edu

Mailing Address: One UTSA Circle San Antonio, TX 78249-0691 Office Fax: (210) 458-4569 Press Row: (210) 458-4566 Official Web Site: goUTSA.com

LOCAL MEDIA DIRECTORY

NEWSPAPERS

San Antonio Express-News

Box 2171

San Antonio, TX 78297

p: (210) 250-3373 f: (210) 250-3351

e: sports@express-news.net

beat writer: Dan McCarney

The Paisano

14545 Roadrunner Way San Antonio, TX 78249

p: (210) 690-9301

f: (210) 690-3423

e: sports@paisano-online.com

RADIO STATIONS KLUP-AM 930

9601 McAllister Freeway, Ste 1200 San Antonio, TX 78216 p: (210) 344-8481

f: (210) 340-1213

KZDC-AM 1250/KTSA-AM 550

4050 Eisenhauer Road San Antonio, TX 78218 p: (210) 654-5100 f: (210) 885-5054

WOAI-AM 1200/KTKR-AM 760

6222 NW IH 10 San Antonio, TX 78201 p: (210) 736-9700 f: (210) 735-8811

TELEVISION STATIONS KABB-TV (FOX)

4335 NW Loop 410 San Antonio, TX 78229 p: (210) 442-6304

p: (210) 442-6304 f: (210) 442-6333

sports director: Chuck Miketinac

KENS-TV (CBS)

5400 Fredericksburg Road San Antonio, TX 78229 p: (210) 366-5001 f: (210) 377-8757

sports director: Joe Reinagel

KSAT-TV (ABC)

1408 N. St. Mary's St. San Antonio, TX 78215 p: (210) 351-1270 f: (210) 351-1310

sports director: Greg Simmons

KWEX-TV (Univision)

P.O. Box 9225 San Antonio, TX 78204 p: (210) 227-4141 f: (210) 226-0131

sports director: Jaime Becerril

WOAI-TV (NBC)

1031 Navarro St. San Antonio, TX 78205-1321 p: (210) 223-4742 f: (210) 476-1088

sports director: Don Harris

goUTSA.com

n September 2010, UTSA Athletics launched a new website created through a partnership with NeuLion. The leading technology partner for maximizing the value of content, commerce and services for sports organizations and fans, Jump TV Sports serves more than 400 clients representing more than 750 teams in the NCAA, NFL, AFL, CFL, NBA, WNBA, NHL MLB, MLS and NAIA.

For the latest information on all of UTSA's 17 sports, log on to goUTSA.com. There, you can find game recaps, box scores, updated statistics, weekly notes, player and coach biographies, schedules, rosters, photos and archives. For just \$7.95 a month, \$24.95 for four months or \$54.95 a year, Rowdy Zone premium subscribers have access to live audio



for selected volleyball, basketball, baseball and softball games, live video streaming for most home volleyball and basketball games, interviews with coaches and student-athletes, video-highlights and much more.



PLAYERS

ASHLEY GARDNER	10-11
IJEOMA WATURUOCHA	12-13
JERMINI MALONE	14-15
WHITNEY YORK	16-1 <i>7</i>
WHITNEY WRIGHT	18-19
LYNDI THORMAN	20-21
CORI COOPER	
JUDY JONES	
JALISA MONTGOMERY	26
SIMONE YOUNG	26
KAMRA KING	27
JENNY MENZ	27
ASHLEY SPALETTA	28
MANNASHA BELL	28





19, vs. Northwestern State (01/19/11)

POINTS

6, 10x (last at Central Arkansas, 03)	/02/11)
FIELD GOALS ATTEMPTED 17, at Texas State (01)	/22/11)
3-POINT FG MADE 3, 3x (last at Lamar, 02)	/05/11)
3-POINT FG ATTEMPTED 6, 2x (last vs. Davidson, 11)	/27/10)
FREE THROWS MADE 6, vs. Nicholls (02)	/19/11)
FREE THROWS ATTEMPTED 9, vs. Nicholls (02)	/19/11)
REBOUNDS 10, at Texas State (01)	/22/11)
Assists 4, vs. UT Arlington (03)	/05/11)
Steals 4, 2x (last at UT Arlington, 02)	/02/11)
BLOCKS 4, vs. Kansas State (12)	/20/10)

MISCELLANEOUS

MINUTES

Double-figure scoring18
Double-figure rebounding1
Double-doubles1
ed the team in scoring9
ed the team in rebounding2

44, vs. Nicholls (02/19/11)

22

ASHLEY GARDNER

G/F • 6-0 • Sr.-1L North Little Rock, Ark. North Little Rock HS/Arkansas Baptist

As a Junior (2010-11)

Started every contest except the regular season finale in which five seniors opened on the court ... tallied a team-high 1,068 minutes and averaged 10.7 points and 5.2 rebounds per game ... improved those averages to 11.8 points and 5.8 boards in conference action ... also led the squad with 35 steals ... her 10.7 ppg ranked 21st in the league ... scored double-figures in 18 games, including a 17-point performance in the season debut and a career-high 19 points against Northwestern State (Jan. 19)... recorded a double-double with 16 points and 10 rebounds at Texas State (Jan. 22) ... had at least one block or steal in all but three games.

Prior to UTSA

Led Arkansas Baptist College to a 22-7 record and the NJCAA Region II finals in 2009-10 ... played in 29 games and averaged 16.7 points and 7.7 rebounds per game, which ranked second on the team ... led the Buffaloes with a 45.1 3-point percentage and recorded the second-best shooting percentage on the team (48.3) ... finished the season ranking in the NJCAA top-50 in scoring and was named Most Valuable Player of the Historically Black College Classic ... in 2008-09, she appeared in 10 games at Paris Junior College and averaged 7.5 points and 3.8 rebounds per game.

Personal

Born on Oct. 19, 1989, in Little Rock, Ark. ... daughter of Derrick and Jodi Gardner ... has four brothers, Jordan, Caleb, Derrick and Christian, and three sisters, Derricka, Keisha and Kylia ... majoring in American studies.

2010-11 GAME-BY-GAME

				Tota	ı	3-Poin	ters	Free th	rows		Rebou	nds								
Opponent	Date	gs	min	fg-fga	pct	3fg-fga	pct	ft-fta	pct	off	def	tot	avg	pf	а	t/o	blk	stl	pts	avg
OUR LADY OF THE LAKE	11/12/10	*	35	6-11	.545	1-3	.333	4-4	1.000	7	1	8	8.0	2	2	1	2	0	17	17.0
HUSTON-TILLOTSON	11/14/10	*	40	6-10	.600	0-1	.000	4-5	.800	2	7	9	8.5	1	2	5	2	0	16	16.5
TCU	11/19/10	*	33	4-12	.333	2-6	.333	0-1	.000	0	1	1	6.0	4	0	5	0	1	10	14.3
SMU	11/21/10	*	35	0-6	.000	0-1	.000	2-4	.500	2	2	4	5.5	2	1	5	0	1	2	11.3
TULSA	11/26/10	*	37	4-4	1.000	2-2	1.000	5-7	.714	1	4	5	5.4	3	2	5	1	0	15	12.0
DAVIDSON	11/27/10	*	32	6-14	.429	2-6	.333	0-1	.000	0	5	5	5.3	2	3	5	1	3	14	12.3
at Texas Tech	12/01/10	*	36	2-11	.182	0-3	.000	5-7	.714	1	5	6	5.4	2	3	5	0	1	9	11.9
at Houston	12/07/10	*	14	1-4	.250	0-0	.000	0-0	.000	0	0	0	4.8	3	1	3	0	1	2	10.6
at LSU	12/16/10	*	40	6-14	.429	3-4	.750	0-0	.000	1	2	3	4.6	1	0	5	0	3	15	11.1
KANSAS ST.	12/20/10	*	40	4-11	.364	1-2	.500	3-5	.600	1	5	6	4.7	1	1	1	4	0	12	11.2
ST. BONAVENTURE	12/21/10	*	34	2-10	.200	0-2	.000	0-0	.000	2	2	4	4.6	0	2	3	0	0	4	10.5
at San Diego State	12/28/10	*	40	4-9	.444	1-1	1.000	0-0	.000	2	2	4	4.6	1	1	5	0	1	9	10.4
vs Drexel	12/30/10	*	38	4-13	.308	1-4	.250	0-0	.000	0	5	5	4.6	2	1	5	0	0	9	10.3
at Sam Houston State	01/08/11	*	34	2-11	.182	1-5	.200	3-6	.500	4	2	6	4.7	0	0	3	0	1	8	10.1
A&M-CORPUS CHRISTI	01/12/11	*	30	4-9	.444	1-1	1.000	2-4	.500	1	3	4	4.7	3	2	0	0	2	11	10.2
at Stephen F. Austin	01/15/11	*	40	6-16	.375	1-1	1.000	3-4	.750	3	3	6	4.8	3	0	4	1	4	16	10.6
NORTHWESTERN STATE	01/19/11	*	37	6-12	.500	3-4	.750	4-4	1.000	2	4	6	4.8	3	0	1	0	2	19	11.1
at Texas State	01/22/11	*	40	6-17	.353	1-5	.200	1-3	.333	3	7	10	5.1	2	2	4	1	3	14	11.2
SAM HOUSTON STATE	01/29/11	*	37	5-8	.625	0-1	.000	0-0	.000	1	6	7	5.2	3	1	7	1	0	10	11.2
at UT Arlington	02/02/11	*	40	4-15	.267	0-2	.000	2-2	1.000	3	4	7	5.3	4	1	2	1	4	10	11.1
at Lamar	02/05/11	*	40	6-12	.500	3-3	1.000	3-4	.750	1	5	6	5.3	4	0	3	0	0	18	11.4
SOUTHEASTERN LA.	02/09/11	*	36	2-8	.250	0-1	.000	1-3	.333	2	6	8	5.5	0	1	1	1	0	5	11.1
STEPHEN F. AUSTIN	02/12/11	*	35	5-12	.417	0-3	.000	4-7	.571	0	5	5	5.4	2	2	3	0	2	14	11.3
at McNeese State	02/16/11	*	31	3-7	.429	1-3	.333	4-5	.800	1	1	2	5.3	4	2	5	0	1	11	11.3
NICHOLLS	02/19/11	*	44	6-12	.500	0-1	.000	6-9	.667	2	6	8	5.4	2	1	7	0	1	18	11.5
at A&M-Corpus Christi	02/23/11	*	36	4-10	.400	0-1	.000	1-2	.500	2	3	5	5.4	2	1	2	1	1	9	11.4
TEXAS STATE	02/26/11	*	17	3-10	.300	0-1	.000	2-4	.500	2	3	5	5.4	2	0	4	0	2	8	11.3
at Central Arkansas	03/02/11	*	40	6-16	.375	1-4	.250	2-2	1.000	3	2	5	5.4	1	2	2	0	0	15	11.4
UT ARLINGTON	03/05/11		28	1-4	.250	0-1	.000	0-2	.000	0	2	2	5.2	0	4	1	0	1	2	11.1
vs Sam Houston State	03/08/11	*	30	3-8	.375	1-2	.500	0-1	.000	0	4	4	5.2	3	1	4	0	0	7	11.0
vs McNeese State	03/10/11	*	19	2-9	.222	0-2	.000	0-0	.000	1	4	5	5.2	2	0	3	0	0	4	10.7
Totals		30	1068	123-325	.378	26-76	.342	61-96	.635	50	111	161	5.2	64	39	109	16	35	333	10.7

Games played: 31 Minutes/game: 34.5 Points/game: 10.7 FG Pct: 37.8 3FG Pct: 34.2 FT Pct: 63.5 Rebounds/game: 5.2 Assists/game: 1.3 Turnovers/game: 3.5 Assist/turnover ratio: 0.4 Steals/game: 1.1 Blocks/game: 0.5

			Total					ounds								Scori	ng			
Season	gp-gs	min/avg	fg-fga	pct	fg-fga	pct	ft-fta	pct	off	def	tot	avg	pf	fo	ast	to	blk	stl	pts	avg
2010-11	31-30	1068/34.5	123-325	.378	26-76	.342	61-96	.635	50	111	161	5.2	64	0	39	109	16	35	333	10.7
TOTAL	31-30	1068/34.5	123-325	.378	26-76	.342	61-96	.635	50	111	161	5.2	64	0	39	109	16	35	333	10.7



POINTS

8, 2x (last vs. Kansas State, 12/20/10)

FIELD GOALS MADE

3, 3x (last at A&M-Corpus Christi, 02/23/11)

FIELD GOALS ATTEMPTED

5, 3x (last at San Diego State, 12/28/10)

3-POINT FG MADE

1, vs. Kansas State (12/20/10)

3-POINT FG ATTEMPTED

2, vs. Kansas State (12/20/10)

FREE THROWS MADE

5, vs. SMU (11/21/10)

FREE THROWS ATTEMPTED

8, vs. Huston-Tillotson (11/14/10)

REBOUNDS

9, vs. Huston-Tillotson (11/14/10)

Assists

1, 3x (last vs. Texas State, 02/26/11)

STEALS

1, 4x (last vs. A&M-Corpus Christi, 01/12/11)

Вьоскя

1, vs. Kansas State (12/20/10)

MINUTES

22, vs. Huston-Tillotson (11/14/10)

30

IJEOMA WATURUOCHA

G/F • 5-9 • Sr.-1L Houston, Texas Westbury Christian HS

As a Junior (2010-11)

Appeared in 22 games and averaged 2.3 points and 1.7 rebounds per game ... averaged nearly seven minutes per game off the bench and shot 40-percent (16-of-40) from the field ... scored a careerbest eight points in wins against Huston-Tillotson (Nov. 14) and Kansas State (Dec. 20) ... pulled down a season-high nine boards against the Lady Rams and hit her only 3-pointer of the season versus the Wildcats ... knocked in a season-best five free throws against SMU.

Prior to UTSA

Was a starter all four years at Westbury Christian Academy from 2003-07 ... helped lead the Wildcats to the state tournament all four years ... named first-team all-state and all-district ... was chosen for the Texas All-Star game ... also an accomplished track athlete as she collected state championships in the 100m, 200m and 4x100m relay.

Personal

Born on April 28, 1989 in Houston ... daughter of Ambrose and Philomine Waturuocha ... has two sisters, Jennifer and Ugochi, and one brother, Chidi ... majoring in biology with a minor in psychology.

2010-11 GAME-BY-GAME

				Tota	al	3-Point	ters	Free th	rows		Rebou	nds								
Opponent	Date	gs	min	fg-fga	pct	3fg-fga	pct	ft-fta	pct	off	def	tot	avg	pf	а	t/o	blk	stl	pts	avg
OUR LADY OF THE LAKE	11/12/10		8	1-3	.333	0-0	.000	1-2	.500	1	3	4	4.0	2	0	1	0	0	3	3.0
HUSTON-TILLOTSON	11/14/10		22	3-5	.600	0-0	.000	2-8	.250	6	3	9	6.5	2	1	3	0	0	8	5.5
TCU	11/19/10		6	0-1	.000	0-0	.000	0-0	.000	0	0	0	4.3	0	0	2	0	0	0	3.7
SMU	11/21/10		8	0-3	.000	0-0	.000	5-6	.833	0	1	1	3.5	0	0	0	0	0	5	4.0
TULSA	11/26/10		3	0-0	.000	0-0	.000	1-2	.500	0	0	0	2.8	0	0	0	0	1	1	3.4
DAVIDSON	11/27/10		1	0-0	.000	0-0	.000	0-0	.000	0	0	0	2.3	0	0	0	0	0	0	2.8
at Texas Tech	12/01/10		10	0-1	.000	0-0	.000	0-0	.000	0	2	2	2.3	0	0	0	0	0	0	2.4
at Houston	12/07/10		8	1-1	1.000	0-0	.000	0-0	.000	0	1	1	2.1	1	1	0	0	0	2	2.4
at LSU	12/16/10		5	0-0	.000	0-0	.000	0-0	.000	0	0	0	1.9	1	0	1	0	0	0	2.1
KANSAS ST.	12/20/10		19	3-5	.600	1-2	.500	1-3	.333	1	6	7	2.4	0	0	0	1	0	8	2.7
ST. BONAVENTURE	12/21/10		1	0-0	.000	0-0	.000	0-0	.000	0	0	0	2.2	0	0	0	0	0	0	2.5
at San Diego State	12/28/10		8	1-5	.200	0-1	.000	0-0	.000	1	0	1	2.1	0	0	0	0	1	2	2.4
vs Drexel	12/30/10		13	0-0	.000	0-0	.000	4-4	1.000	1	1	2	2.1	1	0	0	0	1	4	2.5
A&M-CORPUS CHRISTI	01/12/11		4	0-1	.000	0-0	.000	0-0	.000	0	0	0	1.9	0	0	0	0	1	0	2.4
NORTHWESTERN STATE	01/19/11		1	1-1	1.000	0-0	.000	0-0	.000	0	0	0	1.8	0	0	0	0	0	2	2.3
at Lamar	02/05/11		5	1-2	.500	0-0	.000	0-0	.000	0	0	0	1.7	1	0	0	0	0	2	2.3
STEPHEN F. AUSTIN	02/12/11		6	0-2	.000	0-0	.000	0-0	.000	0	3	3	1.8	0	0	1	0	0	0	2.2
at McNeese State	02/16/11		10	1-4	.250	0-1	.000	3-4	.750	1	3	4	1.9	1	0	0	0	0	5	2.3
at A&M-Corpus Christi	02/23/11		6	3-3	1.000	0-0	.000	1-1	1.000	0	1	1	1.8	0	0	2	0	0	7	2.6
TEXAS STATE	02/26/11		3	1-3	.333	0-0	.000	0-0	.000	1	1	2	1.9	0	1	1	0	0	2	2.6
UT ARLINGTON	03/05/11		1	0-0	.000	0-0	.000	0-0	.000	0	0	0	1.8	0	0	0	0	0	0	2.4
vs McNeese	03/10/11		3	0-1	.000	0-1	.000	1-2	.500	1	0	1	1.7	1	0	0	0	0	1	2.4
Totals		0	151	16-41	.390	1-5	.200	19-32	.594	13	25	38	1.7	10	3	11	1	4	52	2.4

Games played: 22 Minutes/game: 6.9 Points/game: 2.4 FG Pct: 39.0 3FG Pct: 20.0 FT Pct: 59.4 Rebounds/game: 1.7 Assists/game: 0.1 Turnovers/game: 0.5 Assist/turnover ratio: 0.3 Steals/game: 0.2 Blocks/game: 0.0

			Total		3-Point		F-Throw	s		Rebo	unds								Scori	ng
Season	gp-gs	min/avg	fg-fga	pct	fg-fga	pct	ft-fta	pct	off	def	tot	avg	pf	fo	ast	to	blk	stl	pts	avg
2010-11	22-0	151/6.9	16-41	.390	1-5	.200	19-32	.594	13	25	38	1.7	10	0	3	11	1	4	52	2.4
TOTAL	22-0	151/6.9	16-41	.390	1-5	.200	19-32	.594	13	25	38	1.7	10	0	3	11	1	4	52	2.4



POINTS
16, vs. Texas State (01/27/10)
FIELD GOALS MADE 6, vs. Texas State (01/27/10)
5, vs. loxas siais (51, 2, 7, 15)
FIELD GOALS ATTEMPTED
13, vs. Houston 12/07/09)
3- POINT FG MADE 3, 2x (last vs. Texas State, 01/27/10)
3- POINT FG ATTEMPTED 7, 2x (last at LSU, 12/16/10)
FREE THROWS MADE 6, at Texas State (01/22/11)
REE THROWS ATTEMPTED 8, vs. Schreiner (11/15/09)
REBOUNDS 9, at Houston (12/07/10)
Assists 9, vs. OLLU (11/12/10)
5, vs. Houston (12/07/09)
3LOCKS 2, vs. Huston-Tillotson (11/14/10)

MISCELLANEOUS

MINUTES

Double-figure scoring	5
ed the team in scoring	1
ed the team in rebounding	1
5+ assists	6

40, 4x (last vs. Kansas Sate, 12/20/10)

3

JERMINI MALONE

G • 5-2 • Jr.-2L Saline, La. Saline HS

As a Sophomore (2010-11)

Played in 31 contests with eight starts and averaged 4.8 points, 2.9 assists and 2.6 rebounds per game ... ranked 14th in the league in assists ... shot 36.8-percent in Southland Conference action ... scored a season-high 11 points in the win against Tulsa (Nov. 26) ... scored nine points and collected three steals in the comeback win at Texas State (Jan. 22) ... dished out a career-high nine assists in the season opener versus Our Lady of the Lake (Nov. 12).

As a Freshman (2009-10)

Played in 24 games with two starts ... averaged 3.8 points and 1.0 rebounds ... scored nine points at No. 12 Texas in her first collegiate action ... in her first career start, played 40 minutes and scored a career-high 16 points in a win against Texas State (Jan. 27) ... posted career highs with seven assists at Charleston Southern (Nov. 20) and five steals against Houston (Dec. 7) ... her 15 3-pointers made ranked fourth on the team.

High School

Led Saline High School to its first state championship and an overall record of 43-1 last season ... member of the varsity team since the eighth grade and was a five-time first-team all-district honoree ... was selected district MVP three times, including back-to-back years in 2007-08 and 2008-09 ... averaged 15.0 points and 7.0 assists per game last season and capped off her high school career as the Class C MVP and a first-team all-state selection ... was named first-team all-area in 2008 and 2009 by shreveporttimes. com ... also selected to the Louisiana Sports Writers Association's first team as a senior.

Personal

Born on Dec. 20, 1990 ... is the daughter of Margo Malone ... has one brother, Jamaal, and two sisters, Victoria and Sincerely ... majoring in kinesiology and plans on being a coach after graduation.

2010-11 GAME-BY-GAME

				Total		3-Poin	ters	Free th	rows		Rebou	nds								
Opponent	Date	gs	min	fg-fga	pct	3fg-fga	pct	ft-fta	pct	off	def	tot	avg	pf	а	t/o	blk	stl	pts	avg
OUR LADY OF THE LAKE	11/12/10	*	40	1-6	.167	0-2	.000	0-0	.000	1	3	4	4.0	1	9	3	0	0	2	2.0
HUSTON-TILLOTSON	11/14/10	*	32	0-6	.000	0-2	.000	3-4	.750	0	3	3	3.5	1	6	1	2	0	3	2.5
TCU	11/19/10		12	0-4	.000	0-2	.000	0-0	.000	0	0	0	2.3	0	2	0	0	0	0	1.7
SMU	11/21/10		15	1-2	.500	0-1	.000	2-4	.500	0	1	1	2.0	0	1	0	0	1	4	2.3
TULSA	11/26/10		33	4-6	.667	1-1	1.000	2-3	.667	0	4	4	2.4	1	8	3	0	0	11	4.0
DAVIDSON	11/27/10		27	0-2	.000	0-1	.000	4-4	1.000	0	2	2	2.3	2	3	1	0	3	4	4.0
at Texas Tech	12/01/10		22	3-8	.375	1-3	.333	0-0	.000	1	1	2	2.3	1	4	1	0	2	7	4.4
at Houston	12/07/10		27	3-8	.375	1-2	.500	2-2	1.000	1	8	9	3.1	2	6	2	0	0	9	5.0
at LSU	12/16/10	*	40	2-11	.182	1-7	.143	1-3	.333	0	3	3	3.1	0	3	4	0	3	6	5.1
KANSAS ST.	12/20/10	*	40	4-10	.400	0-1	.000	2-5	.400	0	5	5	3.3	2	4	3	0	0	10	5.6
ST. BONAVENTURE	12/21/10	*	38	1-5	.200	1-4	.250	0-0	.000	0	2	2	3.2	1	2	2	0	0	3	5.4
at San Diego State	12/28/10	*	10	0-2	.000	0-1	.000	0-0	.000	0	0	0	2.9	0	0	1	0	1	0	4.9
vs Drexel	12/30/10	*	23	0-3	.000	0-2	.000	2-2	1.000	0	2	2	2.8	1	1	2	0	0	2	4.7
at Sam Houston State	01/08/11		12	0-4	.000	0-1	.000	0-0	.000	1	2	3	2.9	1	0	1	0	0	0	4.4
A&M-CORPUS CHRISTI	01/12/11		27	0-3	.000	0-1	.000	3-6	.500	0	7	7	3.1	0	7	0	0	2	3	4.3
at Stephen F. Austin	01/15/11		13	0-1	.000	0-1	.000	0-0	.000	0	1	1	3.0	2	3	1	0	0	0	4.0
NORTHWESTERN STATE	01/19/11		21	3-4	.750	1-2	.500	3-3	1.000	1	1	2	2.9	0	2	1	0	1	10	4.4
at Texas State	01/22/11		16	1-2	.500	1-2	.500	6-6	1.000	0	1	1	2.8	3	2	3	0	3	9	4.6
SAM HOUSTON STATE	01/29/11		13	2-4	.500	0-1	.000	2-2	1.000	0	1	1	2.7	0	4	2	0	0	6	4.7
at UT Arlington	02/02/11		16	1-3	.333	0-0	.000	2-3	.667	0	0	0	2.6	1	0	0	0	0	4	4.7
at Lamar	02/05/11		26	3-4	.750	1-1	1.000	0-0	.000	0	2	2	2.6	1	5	0	0	2	7	4.8
SOUTHEASTERN LA.	02/09/11		23	1-4	.250	1-2	.500	2-5	.400	1	2	3	2.6	1	4	0	0	0	5	4.8
STEPHEN F. AUSTIN	02/12/11	*	37	2-6	.333	0-2	.000	0-2	.000	0	4	4	2.7	3	4	6	0	1	4	4.7
at McNeese State	02/16/11		23	2-5	.400	0-3	.000	3-3	1.000	0	3	3	2.7	1	1	1	0	0	7	4.8
NICHOLLS	02/19/11		21	2-3	.667	2-2	1.000	0-0	.000	0	3	3	2.7	2	1	3	0	2	6	4.9
at A&M-Corpus Christi	02/23/11		27	1-4	.250	0-2	.000	3-4	.750	0	3	3	2.7	0	4	3	0	0	5	4.9
TEXAS STATE	02/26/11		31	1-5	.200	0-2	.000	4-4	1.000	1	4	5	2.8	1	4	2	0	1	6	4.9
at Central Arkansas	03/02/11		9	2-3	.667	0-1	.000	0-0	.000	0	0	0	2.7	1	0	0	0	0	4	4.9
UT ARLINGTON	03/05/11		6	0-2	.000	0-1	.000	0-0	.000	0	0	0	2.6	2	0	0	0	0	0	4.7
vs Sam Houston State	03/08/11		18	0-3	.000	0-1	.000	5-6	.833	0	1	1	2.5	3	0	1	0	0	5	4.7
vs McNeese State	03/10/11		33	2-8	.250	0-3	.000	2-2	1.000	0	4	4	2.6	2	1	0	0	0	6	4.8
Totals		8	731	42-141	.298	11-57	.193	53-73	.726	7	73	80	2.6	36	91	47	2	22	148	4.8

Games played: 31 Minutes/game: 23.6 Points/game: 4.8 FG Pct: 29.8 3FG Pct: 19.3 FT Pct: 72.6 Rebounds/game: 2.6 Assists/game: 2.9 Turnovers/game: 1.5 Assist/turnover ratio: 1.9 Steals/game: 0.7 Blocks/game: 0.1

			Total		3-Point	:	F-Throw	s		Rebo	ounds								Scori	ng
Season	gp-gs	min/avg	fg-fga	pct	fg-fga	pct	ft-fta	pct	off	def	tot	avg	pf	fo	ast	to	blk	stl	pts	avg
2009-10	24-2	367/15.3	32-103	.311	15-56	.268	13-24	.542	4	20	24	1.0	13	0	23	19	0	11	92	3.8
2010-11	31-8	731/23.6	42-141	.298	11-57	.193	53-73	.726	7	73	80	2.6	36	0	91	47	2	22	148	4.8
TOTAL	55-10	1098/20.0	74-244	.303	26-113	.230	66-97	.680	11	93	104	1.9	49	0	114	66	2	33	240	4.4



27, vs. Louisiana Tech (12/30/09)

FIELD GOALS MADE

10, at Sam Houston State (02/20/10)

FIELD GOALS ATTEMPTED

20, 2x (last at Texas State, 03/03/10)

3-POINT FG MADE

1, 14x (last vs. Stephen F. Austin, 03/07/10)

3-POINT FG ATTEMPTED

3, 4x (last vs. Lamar, 02/27/10)

FREE THROWS MADE

6, vs. Nicholls (02/19/11)

FREE THROWS ATTEMPTED

13, vs. Louisiana Tech (12/30/09)

REBOUNDS

10, at Texas State (03/03/10)

Assists

8, vs. Lamar (02/27/10)

STEALS

<u>6, vs. Lamar (02/27/10)</u>

Вьоск

1, 2x (last vs. Kansas State, 12/21/09)

MINUTE:

50, at Sam Houston State (02/20/10)

MISCELLANEOUS

Double-figure scoring	40
Double-figure rebounding	1
Double-doubles	1
Led the team in scoring	17
Led the team in rebounding	4
5+ assists	9

23

WHITNEY YORK

G • 5-5 • Jr.-2L Bryan, Texas Bryan HS

As a Junior (2010-11)

Suffered a season-ending injury in fall practice and was granted a medical hardship.

As a Redshirt Sophomore (2009-10)

Appeared in 29 games, including 28 starts ... named second-team All-Southland Conference after leading the team with 15.0 points, 3.0 assists and 1.9 steals per game ... named to the UTSA Thanksgiving Classic and Duel in the Desert all-tournament teams ... led the team in scoring 14 times and reached doublefigures 22 times, including six 20-point outings ... her .435 shooting percentage was tops among the guards while her .715 free throw percentage led the team ... scored a career high 27 points and set career bests in free throws made and attempted, going 13-of-20, against Louisiand Tech on Dec. 30 ... set a career high with 10 field goals made and 50 minutes played at Sam Houston State (Feb. 20) ... recorded her first career double-double with 17 points and 10 rebounds at Texas State (March 3) ... ranked fifth among conference players averaging 16.2 points in Southland games.

As a Sophomore (2008-09)

Appeared in eight games, while making seven starts, before suffering a seasonending injury against McNeese State on Jan. 10 ... grabbed four rebounds against Huston-Tillotson on Dec. 6 ... made first start of the season against Oakland and responded with six points in 32 minutes of action ... scored 10 points against Oral Roberts on Dec. 20 ... added seven points against Colorado State on Dec. 29 ... netted a season-high 13 points and dished out a career-high seven assists against Rice on Jan. 3 ... chipped in with five points at McNeese State on Jan. 10 ... was awarded medical redshirt after the season.

As a Freshman (2007-08)

Started all 33 games in her first year ... first Roadrunner to earn Southland Conference Player of the Week honors in consecutive weeks on Nov. 13 and Nov. 20 ... ranked second on the team with 80 assists ... fourth on the squad with 9.8 points per game ... sixth in the conference in field goal percentage (43.7 percent) ... had 15 games with double-figure scoring ... began the season with 12 points and was 10-of-10 from the free throw line against Huston-Tillotson on Nov. 9 ... chipped in with 16 points and grabbed eight rebounds versus Belmont on Nov. 11 ... netted a career-high 22 points and collected five steals against Wichita State on Nov. 18 ... led the team with 21 points against Virginia Tech on Dec. 20 ...was named to the Tulane DoubleTree All-Classic Team on Dec 21 ... scored 15 points against Miami (Ohio) on Dec. 29 ... led the team in scoring with 19 points versus Weber State and was named to the Wells Fargo/UTSA New Year's All-Classic team ... dished out a season-high six assists against SMU on Jan. 2 ... chipped in with 13 points at Texas State on Jan. 26 ... added nine points and grabbed four rebounds at Sam Houston State on Feb. 7... scored 11 points against Southeastern Louisiana on Feb. 14 ... hauled in seven rebounds and scored 12 points against Texas State on Feb. 23 ... added 13 points in the semifinal game against UT Arlington on March 14 ... saw 22 minutes of action versus Texas A&M in first-round action of the NCAA Tournament on March 22.

High School

Led the Lady Vikings to a 35-6 overall record and a District 13-5A Champion-ship with a perfect 12-0 mark as a senior ... averaged 17.4 points and 5.4 assists per game during the 2006-07 season ... recorded a team-leading 3.5 steals per contest ... tabbed first-team all-state and academic all-state, was a McDonald's All-America nominee and named to the TABC All-Star team ... also earned first-team All-Brazos Valley honors.

Personal

Born August 8, 1989, in Galveston, Texas ... is the daughter of Truman and Belinda Guy ... has one brother, Truman Jr. ... has an uncle who played for Howard Payne University ... majoring in management.

2009-10 GAME-BY-GAME

				Tota	ı	3-Poin	ters	Free thr	rows		Rebou	nds								
Opponent	Date	gs	min	fg-fga	pct	3fg-fga	pct	ft-fta	pct	off	def	tot	avg	pf	а	t/o	blk	stl	pts	avg
at Texas	11/13/09	*	28	4-12	.333	0-1	.000	2-4	.500	1	1	2	2.0	0	0	2	0	1	10	10.0
SCHREINER	11/15/09	*	13	3-4	.750	0-0	.000	3-4	.750	0	0	0	1.0	1	2	1	0	4	9	9.5
at Charleston Southern	11/20/09	*	15	8-8	1.000	0-0	.000	2-2	1.000	0	0	0	0.7	4	0	2	0	0	18	12.3
at College of Charleston	11/21/09	*	33	3-12	.250	0-3	.000	0-0	.000	0	3	3	1.3	1	5	3	0	1	6	10.8
NAVY	11/27/09	*	24	6-13	.462	1-1	1.000	2-3	.667	1	3	4	1.8	2	2	2	0	2	15	11.6
JACKSONVILLE STATE	11/28/09	*	33	8-14	.571	1-2	.500	3-4	.750	0	3	3	2.0	0	6	4	0	1	20	13.0
HOUSTON	12/07/09	*	20	3-8	.375	0-1	.000	1-4	.250	0	2	2	2.0	2	2	3	0	1	7	12.1
vs Florida State	12/19/09	*	21	1-6	.167	0-4	.000	2-4	.500	0	3	3	2.1	1	4	2	1	0	4	11.1
vs Arkansas	12/20/09	*	25	5-8	.625	0-0	.000	8-11	.727	0	2	2	2.1	1	3	2	0	2	18	11.9
vs Kansas State	12/21/09	*	33	5-11	.455	0-1	.000	8-10	.800	0	4	4	2.3	1	6	0	1	1	18	12.5
MAINE	12/29/09	*	26	2-8	.250	0-0	.000	9-10	.900	0	3	3	2.4	2	2	3	0	0	13	12.5
LOUISIANA TECH	12/30/09	*	38	7-16	.438	0-1	.000	13-20	.650	2	5	7	2.8	2	1	4	0	0	27	13.8
at Rice	01/04/10	*	23	6-14	.429	0-0	.000	1-2	.500	1	1	2	2.7	4	2	5	0	1	13	13.7
MCNEESE STATE	01/09/10	*	31	6-11	.545	0-0	.000	5-8	.625	0	3	3	2.7	1	5	3	0	5	17	13.9
at Nicholls	01/13/10	*	35	3-10	.300	0-0	.000	5-9	.556	0	3	3	2.7	2	4	3	0	2	11	13.7
UT ARLINGTON	01/16/10	*	32	5-8	.625	0-0	.000	4-6	.667	0	6	6	2.9	0	3	2	0	2	14	13.8
at A&M-Corpus Christi	01/23/10	*	29	3-11	.273	0-0	.000	5-5	1.000	2	0	2	2.9	3	3	4	0	3	11	13.6
at Lamar	01/30/10		29	3-9	.333	0-0	.000	2-3	.667	0	2	2	2.8	4	2	1	0	2	8	13.3
SAM HOUSTON STATE	02/03/10	*	28	6-11	.545	0-0	.000	4-5	.800	1	5	6	3.0	2	4	3	0	1	16	13.4
at Southeastern La.	02/06/10	*	36	6-9	.667	0-0	.000	11-12	.917	0	4	4	3.1	1	1	2	0	2	23	13.9
CENTRAL ARKANSAS	02/10/10	*	38	3-9	.333	0-0	.000	12-12	1.000	1	2	3	3.0	4	4	2	0	3	18	14.1
at UT Arlington	02/13/10	*	37	5-18	.278	1-2	.500	7-9	.778	3	5	8	3.3	3	1	4	0	2	18	14.3
A&M-CORPUS CHRISTI	02/17/10	*	14	3-3	1.000	0-0	.000	0-2	.000	1	2	3	3.3	1	1	6	0	2	6	13.9
at Sam Houston State	02/20/10	*	50	10-20	.500	0-0	.000	5-7	.714	2	4	6	3.4	1	3	5	0	0	25	14.4
at Northwestern State	02/24/10	*	40	6-18	.333	0-0	.000	3-4	.750	1	4	5	3.4	2	2	3	0	3	15	14.4
LAMAR	02/27/10	*	40	8-15	.533	1-3	.333	3-3	1.000	1	6	7	3.6	0	8	8	0	6	20	14.6
at Texas State	03/03/10	*	40	5-20	.250	0-0	.000	7-13	.538	4	6	10	3.8	1	4	1	0	3	17	14.7
STEPHEN F. AUSTIN	03/06/10	*	33	8-15	.533	1-1	1.000	7-8	.875	1	5	6	3.9	2	3	6	0	3	24	15.0
vs UT Arlington	03/09/10	*	36	5-15	.333	0-0	.000	4-9	.444	2	2	4	3.9	4	5	2	0	3	14	15.0
Totals		28	880	146-336	.435	5-20	.250	138-193	.715	24	89	113	3.9	52	88	88	2	56	435	15.0

Games played: 29 Minutes/game: 30.3 Points/game: 15.0 FG Pct: 43.5 3FG Pct: 25.0 FT Pct: 71.5 Rebounds/game: 3.9 Assists/game: 3.0 Turnovers/game: 3.0 Assist/turnover ratio: 1.0 Steals/game: 1.9 Blocks/game: 0.1

			Total		3-Point		F-Throw	rs		Rebo	unds								Scori	ng
Season	gp-gs	min/avg	fg-fga	pct	fg-fga	pct	ft-fta	pct	off	def	tot	avg	pf	fo	ast	to	blk	stl	pts	avg
2007-08	33-33	808/24.5	116-264	.439	10-30	.333	74-106	.698	17	72	89	2.7	69	2	80	72	2	45	316	9.6
2008-09	8-7	180/22.5	18-57	.316	0-8	.000	11-17	.647	4	15	19	2.4	12	0	24	14	0	11	47	5.9
2009-10	29-28	880/30.3	146-336	.435	5-20	.250	138-193	.715	24	89	113	3.9	52	0	88	88	2	56	435	15.0
TOTAL	70-68	1868/26.7	280-657	.426	15-58	.259	223-316	.706	45	176	221	3.2	133	2	192	174	4	112	798	11.4



POINTS

15, vs. Southeastern La. (02/06/10)

FIELD GOALS MADE

6, vs. Southeastern La. (02/06/10)

FIELD GOALS ATTEMPTED

9, 2x (last vs. Southeastern La., 02/06/10)

3-POINT FG MADE

2, 2x (last vs. Texas State, 01/27/10)

3-POINT FG ATTEMPTED

4, vs. Texas State (01/27/10)

FREE THROWS MADE

6, vs. Tulsa (11/26/10)

FREE THROWS ATTEMPTED

8, vs. Tulsa (11/26/10)

REBOUNDS

8, 2x (last vs. Sam Houston State, 03/08/11)

ASSISTS

2, vs. Sam Houston State (02/03/10)

STEALS

2, 4x (last vs. Sam Houston State, 02/03/10)

Вьоскя

2, 3x (last vs. OLLU, 11/12/10)

MINUTES

23, vs. Sam Houston State (02/03/10)

MISCELLANEOUS

Double-figure scoring4

32

WHITNEY WRIGHT

C • 6-3 • Jr.-2L Springer, Okla. Healdton HS

As a Sophomore (2010-11)

Appeared in 27 contests with a pair of starts ... averaged 2.4 points and 1.8 rebounds per game ... shot 33.9-percent (20-of-59) from the field and 75-percent (24-of-32) from the free throw line ... scored a season-high eight points in wins against Huston-Tillotson (Nov. 14) and Tulsa (Nov. 26) ... set a career-high with six free throws made versus the Golden Hurricane ... pulled down a season-high eight rebounds in UTSA's Southland Conference Tournament victory over Sam Houston State (March 8).

As a Freshman (2009-10)

Played in 28 games off the bench ... averaged 4.8 points and 2.8 rebounds per game ... shot 41-percent from the field ... ranked fifth on the team with 11 blocks ... set a career high with 15 points on 6-of-9 shooting from the floor in 21 minutes at Southeastern Louisiana (Feb. 6) ... scored 10 points in a career high 23 minutes against Sam Houston State (Feb. 3).

High School

A McDonald's All-America candidate in 2008-09 ... led her team to a pair of district titles in 2008 and 2009 ... guided her squad to a 2-A Area championship in 2009 ... helped her team post a 22-6 record and a trip to the area semifinals in 2008 ... averaged a double-double with 17.0 points and 10.0 rebounds per game as a senior ... a four-time all-conference and all-area honoree ... named to the OGBCA All-Star team and led them in scoring in her appearance in 2009.

Personal

Born on Sept. 8, 1990 ... is the daughter of Keith and Twona Wright ... has one brother, Keith, and two sisters, Rihanna and Hope ... majoring in kinesiology and plans to be a physical therapist after graduation.

2010-11 GAME-BY-GAME

				Tota	al	3-Poin	ters	Free th	rows		Rebou	nds								
Opponent	Date	gs	min	fg-fga	pct	3fg-fga	pct	ft-fta	pct	off	def	tot	avg	pf	а	t/o	blk	stl	pts	avg
OUR LADY OF THE LAKE	11/12/10		10	3-4	.750	0-1	.000	0-1	.000	2	2	4	4.0	2	1	1	2	0	6	6.0
HUSTON-TILLOTSON	11/14/10		9	3-5	.600	1-2	.500	1-2	.500	2	3	5	4.5	4	1	0	0	1	8	7.0
TCU	11/19/10		18	3-4	.750	0-1	.000	1-2	.500	1	4	5	4.7	2	0	0	0	0	7	7.0
SMU	11/21/10	*	9	0-4	.000	0-2	.000	2-2	1.000	0	0	0	3.5	1	0	0	0	0	2	5.8
TULSA	11/26/10		15	1-5	.200	0-0	.000	6-8	.750	2	2	4	3.6	3	0	4	0	1	8	6.2
DAVIDSON	11/27/10		10	0-1	.000	0-0	.000	0-0	.000	1	2	3	3.5	3	0	1	0	0	0	5.2
at Texas Tech	12/01/10		12	3-5	.600	1-1	1.000	0-0	.000	1	1	2	3.3	3	0	1	1	0	7	5.4
at Houston	12/07/10	*	7	1-2	.500	0-0	.000	1-2	.500	0	0	0	2.9	2	0	0	0	0	3	5.1
at LSU	12/16/10		15	2-5	.400	0-0	.000	1-1	1.000	0	2	2	2.8	2	0	4	0	0	5	5.1
KANSAS ST.	12/20/10		5	0-0	.000	0-0	.000	0-0	.000	0	1	1	2.6	1	0	1	0	0	0	4.6
at San Diego State	12/28/10		7	1-2	.500	0-0	.000	0-0	.000	1	1	2	2.5	3	0	1	0	0	2	4.4
vs Drexel	12/30/10		9	0-1	.000	0-1	.000	0-0	.000	0	1	1	2.4	0	0	0	0	0	0	4.0
at Sam Houston State	01/08/11		11	0-4	.000	0-1	.000	3-4	.750	1	1	2	2.4	1	0	0	0	0	3	3.9
A&M-CORPUS CHRISTI	01/12/11		1	0-3	.000	0-0	.000	0-0	.000	1	0	1	2.3	0	0	0	0	0	0	3.6
at Stephen F. Austin	01/15/11		4	0-0	.000	0-0	.000	0-0	.000	0	0	0	2.1	1	0	0	0	0	0	3.4
NORTHWESTERN STATE	01/19/11		8	1-4	.250	0-1	.000	5-6	.833	1	0	1	2.1	3	0	1	0	1	7	3.6
at Texas State	01/22/11		7	1-2	.500	0-0	.000	0-0	.000	0	1	1	2.0	1	0	0	1	0	2	3.5
SAM HOUSTON STATE	01/29/11		2	0-0	.000	0-0	.000	0-0	.000	0	0	0	1.9	2	0	0	0	0	0	3.3
at Lamar	02/05/11		2	0-1	.000	0-0	.000	0-0	.000	0	0	0	1.8	1	0	1	0	0	0	3.2
SOUTHEASTERN LA.	02/09/11		2	0-1	.000	0-0	.000	0-0	.000	0	0	0	1.7	0	0	0	0	0	0	3.0
STEPHEN F. AUSTIN	02/12/11		2	0-0	.000	0-0	.000	0-0	.000	0	0	0	1.6	2	0	0	0	0	0	2.9
at McNeese State	02/16/11		7	0-2	.000	0-0	.000	0-0	.000	0	2	2	1.6	1	0	0	1	0	0	2.7
at A&M-Corpus Christi	02/23/11		7	1-1	1.000	0-0	.000	0-0	.000	0	1	1	1.6	1	0	1	1	0	2	2.7
at Central Arkansas	03/02/11		2	0-0	.000	0-0	.000	2-2	1.000	0	0	0	1.5	1	0	0	0	0	2	2.7
UT ARLINGTON	03/05/11		6	0-1	.000	0-0	.000	0-0	.000	0	2	2	1.6	1	0	1	0	0	0	2.6
vs Sam Houston State	03/08/11		10	0-1	.000	0-0	.000	0-0	.000	1	7	8	1.8	4	0	2	1	0	0	2.5
vs McNeese State	03/10/11		6	0-1	.000	0-1	.000	2-2	1.000	0	1	1	1.8	1	0	0	0	0	2	2.4
Totals		2	203	20-59	.339	2-11	.182	24-32	.750	14	34	48	1.8	46	2	19	7	3	66	2.4

Games played: 27 Minutes/game: 7.5 Points/game: 2.4 FG Pct: 33.9 3FG Pct: 18.2 FT Pct: 75.0 Rebounds/game: 1.8 Assists/game: 0.1 Turnovers/game: 0.7 Assist/turnover ratio: 0.1 Steals/game: 0.1 Blocks/game: 0.3

			Total		3-Point	:	F-Throw	s		Rebo	ounds								Scori	ng
Season	gp-gs	min/avg	fg-fga	pct	fg-fga	pct	ft-fta	pct	off	def	tot	avg	pf	fo	ast	to	blk	stl	pts	avg
2009-10	28-0	371/13.3	46-111	.414	8-29	.276	33-56	.589	29	50	79	2.8	81	2	4	26	11	17	133	4.8
2010-11	27-2	203/7.5	20-59	.339	2-11	.182	24-32	.750	14	34	48	1.8	46	0	2	19	7	3	66	2.4
TOTAL	55-2	574/10.4	66-170	.388	10-40	.250	57-88	.648	43	84	127	2.3	127	2	6	45	18	20	199	3.6



CAREER HIGHS
POINTS 14, 3x (last vs. Southeastern La., 02/09/11)
Field Goals Made 7, vs. Southeastern La. (02/09/11)
FIELD GOALS ATTEMPTED 12, vs. Huston-Tillotson (11/14/10)
3-POINT FG MADE 1, 2x (last vs. Texas State, 02/26/11)
3-POINT FG ATTEMPTED 4, 2x (last at Stephen F. Austin, 01/19/11)
Free Throws Made 7, at Stephen F. Austin (01/15/11)
FREE THROWS ATTEMPTED 8, at Stephen F. Austin (01/15/11)
REBOUNDS 12, at UT Arlington (02/02/11)
Assists 2, at Central Arkansas (03/02/11)
STEALS 2, at Stephen F. Austin (01/15/11)
Вьоскs 3, vs. Sam Houston State (03/08/11)
MINUTES 38, vs. Nicholls (02/19/11)

MISCELLANEOUS

Pouble-figure scoring9
Double-figure rebounding3
Double-doubles2
ed the team in scoring1
ed the team in rebounding3

34

LYNDI THORMAN

F • 6-3 • Jr.-1L Macomb, Ill. Macomb HS/Western Illinois

As a Sophomore (2010-11)

Saw action in 29 games and recorded 18 starts, including 15 of the final 16 contests ... averaged 6.4 points and 4.2 rebounds on the season ... pushed those averages up to 8.5 points and 5.7 rebounds in conference play ... shot 44-percent from the field and 71.2-percent from the free throw line ... scored a season-high 14 points in contests versus Huston-Tillotson (Nov. 14), Lamar (Feb. 5) and Southeastern Louisiana (Feb. 9) ... also recorded a pair of double-doubles in wins against Stephen F. Austin (Feb. 12) and Nicholls (Feb. 19).

Prior to UTSA

Appeared in all 30 games and made four starts as a freshman ... averaged 4.9 points and 3.4 rebounds per game ... one of three players to record over 100 points and 100 rebounds on the season ... shot 40.7 percent (59of-145) from the floor... led the team with 23 blocked shots, which tied her for sixth in a single season ... blocked 17 shots during Summit League play, placing her 11th in the conference ... recorded a double-double in the 76-52 win over Centenary with 16 points and 10 rebounds ... reached doubledigits in points on four different occasions ... awarded with the team's Block Party Award.

Personal

Daughter of Gene and Sue Thorman ... born Jan. 10, 1990 ... has one sister, Leigh ... graduated with a degree in criminal justice with a psycholorgy minor and is attending graduate school for a master's in justice policy.

2010-11 GAME-BY-GAME

				Tota	ıl	3-Poin	iters	Free th	rows		Rebou	nds								
Opponent	Date	gs	min	fg-fga	pct	3fg-fga	pct	ft-fta	pct	off	def	tot	avg	pf	а	t/o	blk	stl	pts	avg
OUR LADY OF THE LAKE	11/12/10		18	6-9	.667	0-0	.000	1-2	.500	2	2	4	4.0	3	0	1	0	1	13	13.0
HUSTON-TILLOTSON	11/14/10		16	4-12	.333	0-1	.000	6-6	1.000	3	2	5	4.5	1	1	3	0	1	14	13.5
TCU	11/19/10		16	2-4	.500	0-0	.000	0-0	.000	1	1	2	3.7	3	0	0	1	1	4	10.3
SMU	11/21/10		11	2-6	.333	0-1	.000	2-2	1.000	2	1	3	3.5	3	0	1	0	0	6	9.3
TULSA	11/26/10	*	10	0-3	.000	0-0	.000	1-2	.500	2	2	4	3.6	2	0	2	0	1	1	7.6
DAVIDSON	11/27/10	*	19	2-2	1.000	0-0	.000	2-2	1.000	1	1	2	3.3	2	1	1	1	0	6	7.3
at Texas Tech	12/01/10	*	7	0-0	.000	0-0	.000	0-0	.000	0	0	0	2.9	1	0	1	1	0	0	6.3
at Houston	12/07/10		5	1-2	.500	0-0	.000	0-0	.000	1	0	1	2.6	1	0	0	0	0	2	5.8
at LSU	12/16/10		21	1-8	.125	0-4	.000	0-0	.000	1	3	4	2.8	3	0	2	2	1	2	5.3
KANSAS ST.	12/20/10		6	0-1	.000	0-0	.000	0-0	.000	0	0	0	2.5	0	0	1	0	0	0	4.8
at San Diego State	12/28/10		3	0-0	.000	0-0	.000	0-0	.000	0	0	0	2.3	0	1	0	0	0	0	4.4
vs Drexel	12/30/10		3	0-0	.000	0-0	.000	0-0	.000	0	1	1	2.2	1	0	1	0	0	0	4.0
A&M-CORPUS CHRISTI	01/12/11		18	4-11	.364	0-1	.000	1-1	1.000	2	0	2	2.2	3	0	1	0	1	9	4.4
at Stephen F. Austin	01/15/11	*	29	2-7	.286	0-4	.000	7-8	.875	2	2	4	2.3	2	1	0	0	2	11	4.9
NORTHWESTERN STATE	01/19/11	*	23	2-5	.400	0-0	.000	1-4	.250	1	4	5	2.5	2	1	0	1	0	5	4.9
at Texas State	01/22/11	*	14	1-3	.333	0-2	.000	0-0	.000	1	0	1	2.4	1	0	0	0	0	2	4.7
SAM HOUSTON STATE	01/29/11	*	17	3-5	.600	0-0	.000	2-4	.500	1	4	5	2.5	2	0	3	0	0	8	4.9
at UT Arlington	02/02/11	*	31	4-9	.444	0-0	.000	1-2	.500	4	8	12	3.1	3	0	1	1	1	9	5.1
at Lamar	02/05/11	*	31	5-11	.455	1-2	.500	3-3	1.000	1	3	4	3.1	3	0	1	0	0	14	5.6
SOUTHEASTERN LA.	02/09/11	*	23	7-10	.700	0-0	.000	0-0	.000	2	5	7	3.3	4	1	4	0	1	14	6.0
STEPHEN F. AUSTIN	02/12/11	*	23	4-7	.571	0-0	.000	3-4	.750	4	6	10	3.6	4	0	0	0	1	11	6.2
at McNeese State	02/16/11	*	14	1-7	.143	0-1	.000	0-0	.000	2	3	5	3.7	1	0	1	0	0	2	6.0
NICHOLLS	02/19/11	*	38	6-9	.667	0-0	.000	0-2	.000	4	6	10	4.0	3	0	3	2	0	12	6.3
at A&M-Corpus Christi	02/23/11	*	17	2-6	.333	0-0	.000	4-5	.800	2	7	9	4.2	4	0	3	0	1	8	6.4
TEXAS STATE	02/26/11	*	23	4-7	.571	1-1	1.000	2-2	1.000	1	4	5	4.2	5	0	2	0	0	11	6.6
at Central Arkansas	03/02/11	*	26	0-3	.000	0-0	.000	0-0	.000	0	1	1	4.1	4	2	1	1	0	0	6.3
UT ARLINGTON	03/05/11		28	5-9	.556	0-0	.000	1-2	.500	2	4	6	4.1	4	1	2	0	1	11	6.5
vs Sam Houston State	03/08/11	*	28	3-6	.500	0-1	.000	0-1	.000	3	4	7	4.3	1	0	1	3	0	6	6.5
vs McNeese State	03/10/11	*	17	2-4	.500	0-0	.000	0-0	.000	2	0	2	4.2	1	0	3	1	0	4	6.4
Totals		18	535	73-166	.440	2-18	.111	37-52	.712	47	74	121	4.2	67	9	39	14	13	185	6.4

Games played: 29 Minutes/game: 18.4 Points/game: 6.4 FG Pct: 44.0 3FG Pct: 11.1 FT Pct: 71.2 Rebounds/game: 4.2 Assists/game: 0.3 Turnovers/game: 1.3 Assist/turnover ratio: 0.2 Steals/game: 0.4 Blocks/game: 0.5

			Total		3-Point		F-Throw	s		Rebo	unds							ĺ	Scori	ng
Season	gp-gs	min/avg	fg-fga	pct	fg-fga	pct	ft-fta	pct	off	def	tot	avg	pf	fo	ast	to	blk	stl	pts	avg
2010-11	29-18	535/18.4	73-166	.440	2-18	.111	37-52	.712	47	74	121	4.2	67	1	9	39	14	13	185	6.4
TOTAL	29-18	535/18.4	73-166	.440	2-18	.111	37-52	.712	47	74	121	4.2	67	1	9	39	14	13	185	6.4



Points	21, vs.
FIELD GOALS	Made 7, vs.
FIELD GOALS	Attempted 9, vs.

9, vs. Nicholls (01/14/09)
3-POINT FG MADE

21, vs. Nicholls (01/14/09)

7, vs. Nicholls (01/14/09)

3-POINT FG ATTEMPTED

None

None

FREE THROWS MADE

7, 2x (last vs. Nicholls, 01/14/09)

FREE THROWS ATTEMPTED

11, vs. Nicholls (01/14/09)

REBOUNDS

9, vs. Nicholls (01/14/09)

Assists

1, 5x (last vs. UT Arlington, 03/05/11)

STEALS

2, 2x (last at Houston, 12/07/10)

Вьоскя

2, vs. Nicholls (01/14/09)

MINUTES

25, at Houston (12/07/10)

MISCELLANEOUS

Double-figure scoring2)
Led the team in scoring1	

55

CORI COOPER

F • 6-1 • Jr.-2L Copperas Cove, Texas Copperas Cove HS

As a Redshirt Sophomore (2010-11)

Appeared in 22 games with eight starts and averaged 3.0 points and 1.9 rebounds per contest ... shot 36.6-percent from the field and 57.7-percent from the charity stripe ... scored a season-high 11 points on 5-of-7 shooting against Tulsa on Nov. 26 ... played a season-high 25 minutes at Houston on Dec. 7 ... was a perfect 4-for-4 in the win against Kansas State on Dec. 20.

As a Sophomore (2009-10)

Redshirted the 2009-10 season.

As a Freshman (2008-09)

Appeared in 14 games and collected 39 points and 22 rebounds ... grabbed five rebounds in the season opener against Texas A&M International on Nov. 14 ... scored nine points on 7-of-9 shooting from the free throw line versus Huston-Tillotson on Dec. 6 ... tallied a career high 21 points and nine rebounds against Nicholls on Jan. 14.

High School

Averaged a double-double with 15 points and 10.6 rebounds per game as a senior at Copperas Cove High School ... was named District 16-4A Offensive Player of the Year and earned first-team all-district honors ... named offensive Most Valuable Player and top rebounder during the 2007-08 season ...collected district honorable mention accolades in 2006-07 ... led the Bulldogs to the area finals in 2008 ... also was named to the Region III-4A Texas Association of Basketball Coaches (TABC) squad ... also a TABC all-academic honoree.

Personal

Born on March 12, 1990, in Helena, Ark. ... daughter of Floyd and Shanta Hall and James Cooper and Angela Jackson ... has one brother, Anthony, and three sisters, Quanetta, Jasmine and Jonetta ... majoring in health.

2010-11 GAME-BY-GAME

				Tota	al	3-Point	ers	Free th	rows		Rebou	nds								
Opponent	Date	gs	min	fg-fga	pct	3fg-fga	pct	ft-fta	pct	off	def	tot	avg	pf	а	t/o	blk	stl	pts	avg
OUR LADY OF THE LAKE	11/12/10	*	13	3-8	.375	0-0	.000	3-4	.750	1	2	3	3.0	3	0	1	0	1	9	9.0
HUSTON-TILLOTSON	11/14/10	*	16	4-8	.500	0-0	.000	0-0	.000	1	4	5	4.0	1	0	4	0	0	8	8.5
TCU	11/19/10	*	11	0-2	.000	0-0	.000	0-0	.000	3	0	3	3.7	1	1	0	0	0	0	5.7
SMU	11/21/10		8	0-2	.000	0-0	.000	0-0	.000	0	0	0	2.8	2	0	1	0	0	0	4.3
TULSA	11/26/10		15	5-7	.714	0-0	.000	1-3	.333	1	0	1	2.4	2	1	0	0	0	11	5.6
DAVIDSON	11/27/10		11	1-5	.200	0-0	.000	3-4	.750	2	2	4	2.7	3	0	2	0	0	5	5.5
at Texas Tech	12/01/10		8	0-2	.000	0-0	.000	0-0	.000	0	0	0	2.3	4	0	1	0	0	0	4.7
at Houston	12/07/10		25	2-8	.250	0-0	.000	3-3	1.000	0	4	4	2.5	3	1	2	1	2	7	5.0
at LSU	12/16/10	*	19	1-4	.250	0-0	.000	4-4	1.000	3	1	4	2.7	4	0	1	1	0	6	5.1
KANSAS ST.	12/20/10	*	13	4-4	1.000	0-0	.000	0-3	.000	1	3	4	2.8	3	0	1	0	0	8	5.4
ST. BONAVENTURE	12/21/10	*	24	1-6	.167	0-0	.000	0-2	.000	1	1	2	2.7	3	0	2	0	0	2	5.1
at San Diego State	12/28/10	*	20	2-4	.500	0-0	.000	0-0	.000	0	4	4	2.8	4	0	4	0	1	4	5.0
vs Drexel	12/30/10	*	9	1-3	.333	0-0	.000	0-0	.000	1	0	1	2.7	2	0	0	0	1	2	4.8
at Sam Houston State	01/08/11		4	0-0	.000	0-0	.000	0-0	.000	0	0	0	2.5	1	0	0	0	0	0	4.4
A&M-CORPUS CHRISTI	01/12/11		2	0-0	.000	0-0	.000	0-0	.000	0	0	0	2.3	1	0	1	0	0	0	4.1
NORTHWESTERN STATE	01/19/11		7	1-2	.500	0-0	.000	1-3	.333	0	0	0	2.2	1	0	0	0	1	3	4.1
at Texas State	01/22/11		2	1-1	1.000	0-0	.000	0-0	.000	0	0	0	2.1	1	0	0	0	0	2	3.9
at Lamar	02/05/11		4	0-4	.000	0-0	.000	0-0	.000	2	2	4	2.2	1	0	0	0	1	0	3.7
at McNeese State	02/16/11		3	0-0	.000	0-0	.000	0-0	.000	0	0	0	2.1	0	0	2	0	0	0	3.5
at A&M-Corpus Christi	02/23/11		2	0-1	.000	0-0	.000	0-0	.000	0	0	0	2.0	2	0	0	0	0	0	3.4
at Central Arkansas	03/02/11		4	0-0	.000	0-0	.000	0-0	.000	0	0	0	1.9	2	0	0	0	0	0	3.2
UT ARLINGTON	03/05/11		2	0-0	.000	0-0	.000	0-0	.000	2	0	2	1.9	0	1	0	0	0	0	3.0
Totals		8	222	26-71	.366	0-0	.000	15-26	.577	18	23	41	1.9	44	4	22	2	7	67	3.0

Games played: 22 Minutes/game: 10.1 Points/game: 3.0 FG Pct: 36.6 FT Pct: 57.7 Rebounds/game: 1.9 Assists/game: 0.2 Turnovers/game: 1.0 Assist/turnover ratio: 0.2 Steals/game: 0.3 Blocks/game: 0.1

			Total		3-Point		F-Throw	s		Rebo	unds								Scori	ng
Season	gp-gs	min/avg	fg-fga	pct	fg-fga	pct	ft-fta	pct	off	def	tot	avg	pf	fo	ast	to	blk	stl	pts	avg
2008-09	14-0	75/5.4	12-26	.462	0-0	.000	15-21	.714	14	8	22	1.6	12	0	1	7	2	3	39	2.8
2010-11	22-8	222/10.1	26-71	.366	0-0	.000	15-26	.577	18	23	41	1.9	44	0	4	22	2	7	67	3.0
TOTAL	36-8	297/8.3	38-97	.392	0-0	.000	30-47	.638	32	31	63	1.8	56	0	5	29	4	10	106	2.9



POINTS				
26, vs	. Sam Houston	State	(02/03/10))
				_
FIELD GOALS	MADE			

ELD GOALS MADE 9, vs. A&M-Corpus Christi (02/17/10)

FIELD GOALS ATTEMPTED

20, vs. A&M-Corpus Christi (02/17/10)

3-POINT FG MADE

None

3-POINT FG ATTEMPTED

2, at Texas (11/13/09)

FREE THROWS MADE

10, vs. Sam Houston State, 02/03/10)

FREE THROWS ATTEMPTED

14, vs. Sam Houston State, 02/03/10)

REBOUNDS

13, at Rice (01/04/10)

Assists

7, 2x (last at Lamar, 01/30/10)

STEALS

5, vs. Houston (12/07/09)

BLOCKS

3, 2x (last vs. Sam Houston State, 02/03/10)

MINUTES

41 at Sam Houston State (02/20/10)

MISCELLANEOUS

Double-figure scoring17	7
Double-figure rebounding5	5
Double-doubles5	5
ed the team in scoring	5
ed the team in rebounding9)
5+ assists5	5

1

JUDY JONES

G/F • 5-9 • So.-1L Monroe, La. Wossman HS

As a Sophomore (2010-11)

Redshirted the 2010-11 season.

As a Freshman (2009-10)

Appeared in 28 games, with 12 starts, and averaged 10.6 points and 6.8 rebounds per game on her way to being named second-team All-Southland ... recorded five double-doubles on the season, second most on the team ... poured in a career high 26 points and set career highs with 10 free throws made on 14 attempts against Sam Houston State (Feb. 2) ... dished out a season-best seven assists against Charleston Southern (Nov. 20) and Lamar (Jan. 30) ... ranked fifth among conference players with 1.0 blocks per game ... recorded a season-high 13 rebounds at Rice (Jan. 4).

Hiah School

A two-sport athlete ... was tabbed Monroe News-Star's Northeast Player of the Year and the Paul Martin Award winner in 2009 ... named second-team all-state as a senior and also was a three-time first-team all-district honoree ... averaged a team-best 18 points, 12 rebounds and five assists per game in 2008-09 ... District 1-3A MVP in 2008 and 2009 ... led her team to three district championships in three of her four years in high school .. won medals in the LHSAA 400m and high jump and also placed second in the long jump ... was Region 1-3A 400M, long jump and high jump champion ... was also runner-up at regionals in the 200m ... captured gold at the LHSAA, Region 1-3A and District 1-3A in the 400m, long jump and high jump in 2008.

Personal

Born on Oct. 13, 1990 ... is the daughter of Eric Hall and Chiquita Jones ... has three brothers, Deatrice, Kuzshua and Tarvish and one sister, LaTorsha ... majoring in kinesiology and plans on being a coach after graduation.

2009-10 GAME-BY-GAME

				Total		3-Point	ers	Free th	rows		Rebou	nds								
Opponent	Date	gs	min	fg-fga	pct	3fg-fga	pct	ft-fta	pct	off	def	tot	avg	pf	а	t/o	blk	stl	pts	avg
at Texas	11/13/09	*	24	3-12	.250	0-2	.000	0-0	.000	2	7	9	9.0	1	2	8	1	1	6	6.0
SCHREINER	11/15/09	*	27	8-15	.533	0-0	.000	4-5	.800	2	7	9	9.0	3	1	5	1	1	20	13.0
at Charleston Southern	11/20/09	*	26	6-14	.429	0-1	.000	3-8	.375	0	8	8	8.7	4	7	5	1	4	15	13.7
at College of Charleston	11/21/09	*	35	5-19	.263	0-1	.000	3-8	.375	4	4	8	8.5	3	0	2	2	2	13	13.5
NAVY	11/27/09	*	32	3-12	.250	0-0	.000	6-11	.545	5	7	12	9.2	2	5	4	2	1	12	13.2
JACKSONVILLE STATE	11/28/09	*	19	0-3	.000	0-0	.000	1-2	.500	1	1	2	8.0	4	5	1	0	1	1	11.2
HOUSTON	12/07/09	*	20	0-8	.000	0-0	.000	1-2	.500	0	2	2	7.1	2	3	2	1	5	1	9.7
vs Florida State	12/19/09		23	3-8	.375	0-0	.000	3-7	.429	3	3	6	7.0	0	1	2	0	2	9	9.6
vs Arkansas	12/20/09		26	2-9	.222	0-1	.000	1-6	.167	1	8	9	7.2	1	0	3	0	0	5	9.1
vs Kansas State	12/21/09		11	0-2	.000	0-0	.000	0-0	.000	0	2	2	6.7	1	1	4	0	0	0	8.2
MAINE	12/29/09		19	2-5	.400	0-0	.000	1-5	.200	2	2	4	6.5	3	1	1	1	1	5	7.9
LOUISIANA TECH	12/30/09		26	1-7	.143	0-0	.000	2-6	.333	2	6	8	6.6	3	0	1	0	2	4	7.6
at Rice	01/04/10		30	7-19	.368	0-0	.000	1-5	.200	4	9	13	7.1	4	1	4	1	2	15	8.2
MCNEESE STATE	01/09/10		22	6-8	.750	0-0	.000	4-9	.444	1	5	6	7.0	3	3	4	0	1	16	8.7
at Nicholls	01/13/10		23	5-8	.625	0-0	.000	5-8	.625	0	8	8	7.1	4	2	6	0	1	15	9.1
UT ARLINGTON	01/16/10		21	2-5	.400	0-1	.000	6-9	.667	0	5	5	6.9	3	0	3	1	1	10	9.2
at A&M-Corpus Christi	01/23/10	*	39	4-12	.333	0-0	.000	4-8	.500	4	8	12	7.2	4	3	7	3	4	12	9.4
TEXAS STATE	01/27/10	*	19	5-8	.625	0-0	.000	4-11	.364	1	5	6	7.2	4	2	5	2	1	14	9.6
at Lamar	01/30/10	*	24	7-11	.636	0-1	.000	2-2	1.000	2	6	8	7.2	2	7	4	1	1	16	9.9
SAM HOUSTON STATE	02/03/10		22	8-14	.571	0-0	.000	10-14	.714	3	1	4	7.1	2	3	0	3	1	26	10.8
at Southeastern La.	02/06/10		14	1-6	.167	0-0	.000	0-0	.000	1	2	3	6.9	0	1	3	2	0	2	10.3
CENTRAL ARKANSAS	02/10/10		22	4-14	.286	0-0	.000	5-5	1.000	4	4	8	6.9	2	1	2	2	2	13	10.5
at UT Arlington	02/13/10		18	5-11	.455	0-0	.000	1-3	.333	3	6	9	7.0	5	0	6	0	2	11	10.5
A&M-CORPUS CHRISTI	02/17/10	*	39	9-20	.450	0-0	.000	5-7	.714	5	5	10	7.1	4	4	9	1	3	23	11.0
at Sam Houston State	02/20/10	*	41	5-15	.333	0-0	.000	6-10	.600	4	8	12	7.3	5	5	7	0	0	16	11.2
at Northwestern State	02/24/10		10	1-3	.333	0-1	.000	1-2	.500	0	1	1	7.1	1	0	3	1	1	3	10.9
STEPHEN F. AUSTIN	03/06/10		9	1-2	.500	0-0	.000	0-0	.000	0	0	0	6.8	0	0	4	1	0	2	10.6
vs UT Arlington	03/09/10		25	3-10	.300	0-0	.000	7-8	.875	2	4	6	6.8	5	0	3	0	2	13	10.6
Totals		12	666	106-280	.379	0-8	.000	86-161	.534	56	134	190	6.8	75	58	108	27	42	298	10.6

Games played: 28 Minutes/game: 23.8 Points/game: 10.6 FG Pct: 37.9 3FG Pct: 0.0 FT Pct: 53.4 Rebounds/game: 6.8 Assists/game: 2.1 Turnovers/game: 3.9 Assist/turnover ratio: 0.5 Steals/game: 1.5 Blocks/game: 1.0

			Total		3-Point		F-Throw	rs	Rebounds										Scoring		
Season	gp-gs	min/avg	fg-fga	pct	fg-fga	pct	ft-fta	pct	off	def	tot	avg	pf	fo	ast	to	blk	stl	pts	avg	
2009-10	28-12	666/23.8	106-280	.379	0-8	.000	86-161	.534	56	134	190	6.8	75	3	58	108	27	42	298	10.6	
TOTAL	28-12	666/23.8	106-280	.379	0-8	.000	86-161	.534	56	134	190	6.8	75	3	58	108	27	42	298	10.6	



4

JALISA MONTGOMERY

F • 5-9 • Jr.-TR Little Rock, Ark. Central HS/Arkansas Baptist

Prior to UTSA

Played two seasons at Arkansas Baptist under head coach Dion Cross and with Ashley Gardner for one season and Simone Young for two years ... helped the Lady Buffaloes to a 40-18 record as a two-year starter ... as a sophomore, averaged 8.7 points, a team-high 6.2 rebounds and 1.5 blocks per game and shot 47.6-percent from the field... averaged 4.4 points 4.0 rebounds as a freshman to help the Lady Buffaloes finish the year 22-7 ... was a three-year starter at Little Rock Central High School ... named All-Class 7A and led the Tigers to the state tournament semifinals, where she was named to the all-tournament team.

Personal

Born on Jan. 5, 1990, in Little Rock, Ark. ... daughter of Lisa Montgomery ... has a brother, Joseph Johnson, and a sister, Jasmine Johnson ... majoring in American studies.



15

SIMONE YOUNG

G • 5-8 • Jr.-TR Marion, Ark. West Memphis HS/Arkansas Baptist

Prior to UTSA

Played two seasons at Arkansas Baptist under head coach Dion Cross and with Ashley Gardner for one season and Jalisa Montgomery for two years ... helped the Lady Buffaloes to a 40-18 in that time ... as a sophomore, she averaged 12.2 points, 2.8 rebounds, a team-high 3.2 assists and 2.5 steals per game ... averaged 11.6 points, 3.8 rebounds, 1.9 assists and 2.4 steals per game as a freshman ... was a four-year starter at West Memphis High School ... helped lead the team to back-to-back appearances in the Arkansas Class 6A state championship game ... was named to the state's all-tournament team in 2009 ... aided the Lady Blue Devils to a 92-18 record (.836) during her career.

Personal

Full name is Simone Jacunea Young ... born on July 3, 1991, in Blytheville, Ark. ... daughter of Diane Young ... has a brother, Rickey Patterson Jr., and two sisters, Danielle and Jada Young ... majoring in American studies.



10

KAMRA KING

G • 5-6 • Fr.-HS Norman, Okla. Norman HS

High School

Was a four-year starter at point guard for Norman High School in Norman, Okla. ... helped lead NHS to the state tournament all four seasons and twice pushed the team to the semifinals ... as a senior, led the Tigers to a 19-9 mark and averaged 14.8 points per game ... was named to the Oklahoma Girls Basketball Coaches Association's All-State Team, earning a spot on the Large West squad, and was a McDonald's All-America nominee ... as a junior, averaged 17 points and three assists per game and led the team in points, assists and steals ... was named Mid-State Defensive Player of the Year and was placed on the Oklahoma Super 5 Team ... in addition, was the MVP of the Saints Classic ... in her sophomore campaign she gained notoreity as the state's most accurate 3-point shooter and averaged 14 points and three steals per contaest ... that season she scored 50 points in three state tournament games before tearing her ACL in the championship game ... graduated with a 3.6 GPA.

Personal

Full name is Kamra Atiana King ... born on Jan. 30, 1993 in Dallas, Texas ... daughter of Darryl and Andrea Troupe ... has one sister, Sasha King, who plays basketball at the University of Alaska Anchorage ... majoring in pre-business.



11

JENNY MENZ

F • 5-11 • Fr.-HS Jena, Germany Johann Christoph Friedrich Gutsmuths

High School

Was a three-year starter at Johann Christoph Fridrich Gutsmuths in Jena, Germany ... has a wealth of international playing experience thanks to playing time with the 16U, 18U and 20U German National Teams.

Personal

Originally from Berlin, Germany ... daughter of Frank and Birgit Menz ... has two sisters, Tina and Manie ... has yet to declare a major.



24

ASHLEY SPALETTA

G • 5-9 • Fr.-HS Magnolia, Ark. Magnolia HS

High School

Was a three-year starter at guard for Magnolia High School in Magnolia, Ark. ... was a McDonald's All-America nominee ... in addition, was a three-time All-Class 5A and all-conference selection and was named to the state's All-Tournament Team her junior and senior seasons ... also earned the Panthers' team MVP award three times ... as a senior, averaged 16 points, seven rebounds and three steals per game ... graduated with a 3.0 GPA and earned the Delta Scholarship for her efforts in the classroom.

Personal

Full name is Ashley Nicole Spaletta ... born on Aug. 1, 1993, in Magnolia, Ark. ... daughter of Jeff Spaletta and Carolyn Baker ... has a brother, Brayden Spaletta, and a sister, Janayi Baker ... majoring in pre-business.



33

MANNASHA BELL

F • 5-11 • Fr.-HS Fort Smith, Ark. Northside HS

High School

Was a three-year starter at Northside High School in Fort Smith, Ark. ... was a McDonald's All-America nominee and helped the Grizzlies to a runner-up finish at the the state tournament her senior year ... placed on the state's All-Tournament Team that year as well ... an all around athlete, she was named All-Class 7A three times in four different sports (basketball, softball, track & field, volleyball) ... in her final campaign at NHS she averaged 12.9 points, a team-leading 9.6 rebounds and 3.4 steals per game ... was also named to the school's honor roll.

Personal

Born on July 23, 1993, in Fort Smith, Ark. ... daughter of Steve Bell and Paula Releford ... has three brothers, Reggie Bell, Duane Releford and Deshawn McGill, and a sister, Jannesha McGill ... has yet to declare a major.

UTSA STAFF

RAE RIPPETOE-BLAIR 3	30-32
LUBOMYR LICHONCZAK	33
TAI DILLARD	34
Koty Cowgill	35
KC Cowgill	
SUPPORT STAFF	36
PRESIDENT DR. RICARDO ROMO.	
ATHLETICS DIRECTOR LYNN HICKEY	





Head Coach RAE RIPPETOE-BLAIR

Oklahoma State • 1985 12th Season Record at UTSA: 192-138 (.582) Career Record: 299-182 (.621), 16 yrs.

A three-time Southland Conference Coach of the Year, Rae Rippetoe-Blair enters her 12th season at UTSA.

During her 11 seasons at the helm, Rippetoe-Blair has established herself as one of the brightest minds in the Southland Conference. The Ardmore, Okla., native has guided the Roadrunners to a pair of NCAA Tournament appearances (2008-09), back-to-back Southland Conference Tournament Championships (2008-09), a pair of Southland Regular Season Titles (2003/'09) and consecutive 20-win seasons (2007-08/'08-09), including a school-record 24 wins in 2008-09.

Since her hiring in 2000, she has transformed the Roadrunners into one of the top programs in the Southland. Rippetoe-Blair has led UTSA to 11 consecutive Southland Tournament appearances, including four trips to the conference finals (2003/'06/'08/'09). During the 2004-05 season, she became the winningest basketball coach in UTSA history. She currently has 192 victories (only women's coach at UTSA with more than 150) and her .581 winning percentage is second-best in school annals. The Roadrunners have posted the most Southland wins (132) and the second-best winning percentage (.702) in the league since 2001. Her 132 league victories is tops among active conference coaches and ranks second all-time in the circuit.

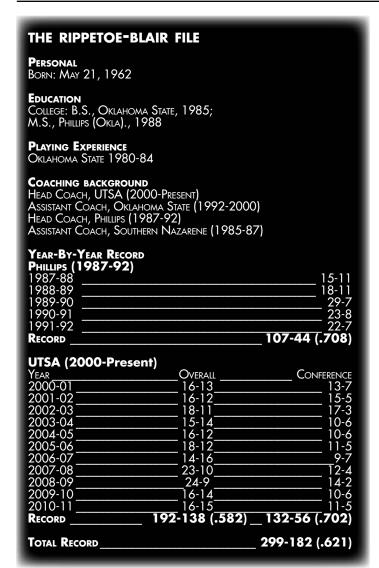
Rippetoe-Blair has mentored several outstanding student-athletes during her time at UTSA, including 2008-09 Southland Conference Player of the Year and Defensive Player of the Year Monica Gibbs, who is currently playing overseas (Amicale Steesel). She has coached four Southland Newcomers of the Year (Nikki Hendrix 2002/Dewella Holiday 2003/Vivian Ewalefo 2006/Onika Anderson 2008), two Southland Freshmen of the Year (Richelle Parks 2005/Monica Gibbs 2006), 24 All-Southland selections (seven first teamers), two Southland Student-Athletes of the Year (Nicole Dunson 2005/Ryba Pawlaczyk 2009), four Southland All-Academic selections and a pair of CoSIDA Academic All-District honorees.

Rippetoe-Blair has an overall record of 299-182 in 16 full seasons as a head coach. The Roadrunners have averaged 17.4 wins per season during her tenure.

Last season, the Roadrunners posted 16 victories, including an 11-5 Southland mark to win the conference's West Divison for the second time in the last three years. With preseason All-Southland guards Whitney York and Judy Jones out for the season, UTSA leaned heavily on its five seniors, who responded with another record-breaking year.

Amber Gregg became the school's most prolific 3-point shooter and finished her career with 200 to rank in the league's top 10. Known for her outside shooting, it was Alysse Davis' defense that earned her a spot in the UTSA record book with single-season (78) and career (98) marks for blocks. Rippetoe-Blair led the program to its 11th consecutive Southland Tournament appearance and enetered as the No. 4 seed. On the strength of a career-high 33 points from Ashleigh Franklin that included a single-game tournament record 15 free throws, UTSA defeated Sam Houston State before falling to regular season and eventual tournament champion McNeese State in the semifinals. Gregg (second team) and Franklin (third team) each earned all-conference honors, while Franklin also made the all-tournament team. For the second consecutive season, the Roadrunners ended the year atop the league three defensive categories — field goal percentage defense (36.7 percent), blocks (138) and defensive rebounds (839).

In 2009-10, a run for a third consecutive conference championship and a trip back to the NCAA Tournament was going to be a challenge for Rippetoe-Blair. The departure of three starters (Anderson/Gibbs/Pawlaczyk) that contributed more than 70 percent of the offense and returning one starter (junior Amber Gregg) saw UTSA in the mist of a rebuilding year. However, the Roadrunners produced a 16-14 overall record and a third-place showing in the West Division standings with a 10-6 mark. The Roadrunners made their way to a 10th consecutive postseason appearance as a No. 4 seed. Despite an up-and-down season, Rippetoe-Blair saw the resurgence of York, who missed most of the 2008-09 year due to injury, and the emergence of Jones and Franklin. York and Jones enjoyed successful campaigns and their efforts did not go unnoticed as they were tabbed second-team All-Southland, while Franklin collected third-team all-league honors. The Roadrunners ended the year atop the circuit in three defensive categories — scoring defense (61.8 ppg), lowest field goal percentage (37.2 percent) and 3-point field goal percentage (28.8 percent).



After dropping six of its first eight games of the 2008-09 season, UTSA ended the year strong with the Southland Regular Season and Tournament Championships and punched its second ticket to the NCAA Tournament. The Roadrunners also set a school-record with 24 wins and posted a 14-2 conference mark, tying UT Arlington for first-place in the league, while Rippetoe-Blair picked up Southland Coach of the Year honors for the third time. She was also recognized as the 2009 TABC Coach of the Year. Meanwhile, three Roadrunners collected allconference honors led by Gibbs, who was named Southland Player of the Year and the circuit's Defensive Player of the Year. The Roadrunners entered the league's tournament as the No. 2 seed and began defense of their postseason championship with a 71-52 win against No. 7 seed McNeese State in the quarterfinals. UTSA then escaped with a 58-47 win versus sixth-seeded Northwestern State in the semifinals before knocking off top seed UT Arlington, 74-63 to earn the league's automatic berth to the NCAA Tournament. The Roadrunners saw their season come to an end with an 87-82 overtime loss against second-seeded Baylor in first-round action, but it was the first time in tournament history that a No. 15 seed took a second-seeded team into overtime.

The 2007-08 season was a year to remember for the Roadrunners, as they won their first-ever Southland Tournament and made their first trip to the NCAA Tournament. UTSA won 23 games, which marked the first 20-win season since 1983-84. The Roadrunners ended the season with a 23-10 overall mark and a 12-4 league record, which was good enough for second place in the conference standings. UTSA began tournament play as the third seed and made quick work of its first-round opponent Northwestern State, 80-56. The Roadrunners then got past UT Arlington in the semifinals, 77-67, and rounded out the tournament with a 65-56 win against No. 4 seed Lamar in the championship game. The Roadrunners' season came to an end against No. 2-seed Texas A&M in first-round action of the NCAA Tournament.

In 2006-07, Rippetoe-Blair collected her 100th UTSA career victory on Nov. 24 with a 77-67 win against Eastern Washington. UTSA finished its conference season in a three-way tie for fourth place at 9-7 and earned the No. 5 seed at the 2007 Southland Tournament. The Roadrunners pulled an upset win against Southeastern Louisiana in the first round before falling to top-seeded UT Arlington in the semifinals.

During the 2005-06 season, Rippetoe-Blair and the Roadrunners enjoyed a successful year with an 18-12 mark and a trip back to the Southland Tournament finals. UTSA finished third in the league with an 11-5 record and she recorded her 200th career win on Feb. 2 at Nicholls.

In her fifth season in 2003-04, Rippetoe-Blair mentored the Roadrunners to a 16-12 record along with 10 wins in Southland play. UTSA boasted the league's top defense after holding its opponents to just 57.8 points per game.

Rippetoe-Blair's fourth season saw UTSA register a 15-14 overall record and a 10-6 mark in league play.

In her third season, Rippetoe-Blair led UTSA to its first regular season Southland crown with a 17-3 league ledger and an overall mark of 18-11. She was honored as the Southland Coach of the Year. It was richly deserved after turning around a team that began the season 0-8, and upon entering Southland play, won 17 of 19 games, including a 13-game winning streak, 17 conference wins and 11 home court wins, all school records.

In 2000-01, Rippetoe-Blair received Southland Coach of the Year honors following a 13-7 league campaign.

UTSA was ranked in the top six nationally in scoring defense in 2002-03 and was second in the nation in her first two seasons (2000-01/2001-02).

While the immediate impact Rippetoe-Blair had on UT-SA's program might be a surprise, the success should not. A proven winner as a head coach at NAIA Phillips University and as an assistant at Oklahoma State, she has enjoyed continued success.

Rippetoe-Blair turned around a Phillips program with a 104-51 mark during her five seasons in Enid, Okla. She was named the Sooner Athletic Conference's 1989-90 Coach of the Year after a 29-7 record.

Prior to UTSA, Rippetoe-Blair was an assistant coach at her alma mater, Oklahoma State, for eight seasons. As a player, she left her mark on the Cowgirls program, ranking in the top 20 in five categories.

As an assistant coach, she helped build Oklahoma State as one of the top teams in the Big Eight Conference and made valuable contacts among high school coaches. Her pipeline to Oklahoma has brought Gibbs, Hendrix, Lacy Mingee and Katie Sandefur to San Antonio.

Rippetoe-Blair started her coaching career in 1985 as an assistant coach at Southern Nazarene in Bethany, Okla. She was at SNU for two seasons before moving to Phillips.

After two rebuilding seasons at Phillips, Rippetoe-Blair coached three consecutive 20-win teams. Phillips went 29-7 in 1989-90 and she earned conference coach of the year honors. In 1990-91, Phillips was 23-8 and it posted a 20-9 in her final season before returning to Oklahoma State.

As an Ardmore (Okla.) High School athlete, she ran on the 1980 state champion mile relay team, played on the 1980 Oklahoma-Texas All-Star softball team and was an all-state pick in basketball and track & field. She was the team's MVP in softball and was named the outstanding female Athlete of the Year.

She and her husband, Craig, reside in Boerne, Texas.

Rippetoe-Blair's Achievements...

- 2 NCAA Tournament Appearances (2008, '09)
- 2 Southland Conference Regular Season Championships (2002-03, 2008-09)
- 2 Southland Tournament Championships (2008, '09)
- 3 Southland Coach of the Year Awards (2001, '03, '09)
- Winningest coach in UTSA history (192 wins)
- 10 winning seasons
- 11 consecutive Southland Tournament appearances
- 4 Southland Tournament Championship Game appearances
- 2 20-win seasons
- 11 seasons with 15 or more wins
- 1 Southland Player of the Year
- 1 Southland Defensive Player of the Year
- 4 Southland Newcomers of the Year
- 2 Southland Freshmen of the Year
- 24 All-Southland selections
- 7 first-team All-Southland selections
- 2 Southland Student-Athlete of the Year honorees
- 2 first-team Southland All-Academic selections
- 2 ESPN The Magazine/CoSIDA Academic All-District honorees

BLAIR VERSUS 2011-12 OPPONENTS										
	Н	A	_ N _	Total						
Central Arkansas	2-0	2-1	-	4-1						
Creighton		-	-	0-0						
Detroit			-	0-0						
FIU			0-1_	0-1						
Lamar	5-3	6-4	2-0_	13-7						
McNeese State	8-0	5-3	1-1_	14-4						
Missouri			-	0-0						
Nicholls	_7-1	7-1	_	14-2						
Northwestern State	5-4	4-6	2-0_	11-10						
Rice	_1-0	0-1	-	1-1						
SMU	_0-2	0-1	0-1	0-4						
Sam Houston State	10-0	8-2_	1-0_	19-2						
Stephen F. Austin	6-2	3-7	0-1_	9-10						
South Alabama				0-0						
Southeastern Louisiana	10-1	6-2_		16-3						
Southern Cal				0-0						
TCU	_0-1	0-1	-	0-2						
Texas A&M-Corpus Christi	5-2	3-4	_	8-6						
Texas-Pan American			-	0-0						
Texas State	_7-5	8-2_	_	13-7						
UNLY	1-0	0-1	-	1-1						
UT Arlington	9-2	4-7_	2-2_	15-11						
Wichita State	_0-1_	0-2	-	0-3						



Associate Head Coach
LUBOMYR LICHONCZAK

Idaho • 1978 10th Season

Lubomyr "Luby" Lichonczak enters his eighth season as associate head coach and 10th overall at UTSA. He serves as the program's scouting coordinator and team academic liaison along with assisting with scheduling and recruiting. He also coaches the post players.

Lichonczak concluded his 32nd year of collegiate coaching last season. He was instrumental in helping UTSA win back-to-back Southland Tournament Championships and NCAA Tournament appearances in 2008 and '09. Lichonczak also played an important role in helping UTSA capture its second Southland Regular Season Championship in 2009. The Roadrunners also posted consecutive 20-win seasons (2007-08/2008-09), including a school-record 24 in 2008-09.

Under Lichonczak's guidance, forwards Ashleigh Franklin and Onika Anderson earned a total of four all-conference nods and in just two years. Both rank in the school's all-time top 11 for rebounding and top 25 in scoring and the pair capped their careers with outstanding performances in the Southland Tournament. Anderson was named the event's Most Valuable Player in 2009, while Franklin set a single-game record with 15 free throws made in the 2011 opener against Sam Houston State and she went an all-tournament accolades.

He served as an assistant coach for the Women's National Basketball Association's (WNBA) Washington Mystics during the 2009 season and as an advance scout for the San Antonio Silver Stars in 2010. During his stay with the Mystics, he guided the team to a 16-18 record and earned the No. 4 seed of the WNBA Eastern Conference Playoffs, the Mystics' first postseason appearance since 2006.

During the summer of 2007, he was an assistant coach for the Nigerian national team, where mentored former UTSA standout Vivian Ewalefo. Lichon-czak also served as an advance scout for the WN-BA's Indiana Fever and Minnesota Lynx.

Lichonczak began his head coaching career at Radford from 1990-2001, where he guided the Highlanders to a half dozen Big South Conference titles and three NCAA Tournament appearances. In 1992, he was named the Big South Conference Coach of the Year after leading his team to a 20-9 overall record and an 11-1 league ledger. During his 11-year stint at Radford, Lichonczak tallied 159 victories, including a Big South mark of 99-59 (.627).

Lichonczak also served as an assistant coach at Ohio State for five seasons, where he helped guide the Buckeyes to four Big Ten Conference titles from 1982-85. He also has served as an assistant coach at Texas A&M, Old Dominion and Idaho.

At Texas A&M, he worked with current UTSA Athletics Director Lynn Hickey from 1987-90, serving as the scouting and recruiting coordinator and assisting with floor coaching responsibilities.

At Old Dominion, he helped lead the Monarchs to the 1987 Sun Belt Conference Championship and a berth in the NCAA Tournament.

Lichonczak began his coaching career at his alma mater, Idaho. The Vandals were AIAW Division II Tournament participants in 1980. He served as associate head coach at Colorado State from 2001-02 and helped the team win the Mountain West Regular Season Championship and the Rams earned a trip the 2002 NCAA Tournament.

Lichonczak received his master's degree in athletics administration from Ohio State in 1985. He and his wife, Maryann, have a son, Yov, and one daughter, Nika.



Assistant Coach

TAI DILLARDTexas • 2003
Fifth Season

Former Texas Longhorns and San Antonio Silver Stars standout Tai Dillard enters her fifth season as an assistant coach at UTSA. Her primary duties include recruiting, working with the guards, scouting and organizing summer camps.

Since her hiring in 2007, the UTSA program has enjoyed success with back-to-back Southland Conference Tournament Championships and consecutive trips to the NCAA Tournament (2008 & '09), a pair of 20-win seasons and one Southland Regular Season Title in 2009.

In Dillard's short tenure, 11 Roadrunners have garnered All-Southland postseason awards, including three first teamers. She was vital in helping former standout Monica Gibbs become the UTSA's all-time assists and rebounding leader, a three-time all-conference performer and the Southland Player of the Year and the league's Defensive Player of the Year in 2009.

The UTSA backcourt led the squad the last two seasons as Whitney York averaged 15.0 ppg in 2009-10 while Amber Gregg netted 15.1 ppg in conference action. Both were named second-team All-Southland. Gregg set the school's 3-pointers mark (200) and she tied the school's single-game free throws record with 17 against I-35 rival Texas State last season.

The San Antonio native began her coaching career as a head cross country and assistant basket-ball and track & field coach at Sam Houston High School. She also served as a physical education teacher.

Dillard brings a tremendous amount of collegiate and professional playing experience to UTSA. She

was a four-year letterwinner at Texas from 1999-2003. During her four-year stay, she helped the Longhorns register a 92-42 record, which translated to a .687 winning percentage, and four straight trips to the NCAA Tournament, including to the 2003 NCAA Women's Final Four. In her final campaign at Texas, Dillard started 34 games and averaged 7.6 points and 4.7 rebounds per contest and helped the Longhorns to a 29-6 overall record and a 15-1 Big 12 Conference mark. That same year, UT swept the league with the regular season title and tournament championship. Dillard was a two-time Big 12 All-Academic honoree.

Professionally, Dillard appeared in 57 games for the San Antonio Silver Stars from 2003-05, had a short stint in the National Women's Basketball League (NWBL) with the Houston Stealth in 2004 and played overseas in the Israeli Premier Basketball League for the Macabbi Tel Kabir from 2004-05.

Dillard earned her bachelor's degree in kinesiology in 2003 and currently working on her master's in education administration.



Assistant Coach

Koty Cowgill
Briar Cliff • 2004
Seventh Season

Koty Cowgill enters his fourth year as an assistant coach at UTSA. He previously served three seasons as the team's director of operations from 2005-08. Cowgill handles recruiting and works with the guards and post players. He also oversees scouting for the Roadrunners.

Under Cowgill's tutelage last season, guard Amber Gregg enjoyed the most successful season of her career and set the school's all-time 3-pointers mark (200). Gregg raised her offensive production by more than four points per game to 13.7 and she was even better in conference play averaging 15.1 ppg en route to being named second-team All-Southland Conference. For the second consecutive season, forward Ashleigh Franklin led the team in rebounding and was named third-team all-league. In addition, she set a Southland Tournament single-game record with 15 free throws in UTSA's opener against Sam Houston State.

The 2009-10 season was a banner year for the Roadrunners' backcourt where four of the team's top five scorers played. Whitney York earned second-team all-conference honors after averaging 15.0 points per contest and 16.2 in Southland action. Freshman Judy Jones also made the second team, while Franklin was a third-team honoree.

In his first season, the Roadrunners repeated as Southland Tournament Champions and returned to the NCAA Tournament. UTSA also claimed a share of the regular season crown with a 14-2 record. Cowgill helped the Roadrunners post their second consecutive 20-win season (school-record 24 victories). He also was instrumental in the team's offensive production, as all five starters averaged in double figures during the 2008-09 season.

Under Cowgill, York bolstered her offensive production from 9.6 points per game in 2007-08 to a career-high 15.0 a year later and she garnered second-team All-Southland honors. Meanwhile, Jones was tabbed second-team all-conference after averaging 10.6 points and 6.8 rebounds per contest during her rookie campaign.

Cowgill played collegiately at Briar Cliff University from 2000-04, where he collected Academic All-America honors. He received his bachelor's degree in physical education.

Cowgill resides in San Antonio with his wife, Mariah, and two sons, Camden and Kaden. His sister, KC, is UTSA's director of operations.



Director of Operations

KC CowGILL
Missouri State • 2006
Third Season

A former standout player at Nebraska and Missouri State, KC Cowgill recently completed her second season as director of operations. The Grand Island, Neb., native is in charge of team travel, film exchange, community service outings and she oversees the squad's student managers.

Cowgill was an assistant coach at Western Illinois during the 2008-09 season. Her responsibilities included working with the guards, recruiting, scouting and team travel. She was instrumental in working with Amanda Walker, who earned honorable mention All-Summit League honors in 2009.

Prior to Western Illinois, she spent two seasons (2006-08) as an assistant coach at Centenary College. Cowgill also served as an assistant coach with Kickapoo High School in Springfield, Mo., in 2006.

Cowgill was a two-year letterwinner at Missouri State in 2003-05, where she appeared in 65 games (12 starts). The two-time team captain was part of the Bears' squad that won the Missouri Valley Conference Championship and the WNIT Tournament in 2005. She was tabbed Missouri Valley Newcomer of the Year, while leading her squad to a regular season and tournament conference cham-

pionship and an NCAA appearance in 2004.

During the 2004-05 season, she led the nation in three-point shooting percentage (.532/74-139) and was second in the country in 2003-04 (.471/65-138). Cowgill is Missouri State's all-time leader in 3-point field goal percentage at 50.2 percent (139-for-277).

Before joining the Bears, Cowgill played her first two collegiate seasons at Nebraska, where she was named team captain in 2001-02. She played in 47 contests, including 22 starts for the Cornhuskers. Cowgill scored 271 points and collected 109 rebounds in her two seasons in Lincoln.

A 2000 graduate of Grand Island Catholic Central High School, Cowgill excelled in three sports and was named Nebraska's Athlete of the Year in 1999-2000. During that year, she was named to Nebraska's Super State First Team in basketball. Cowgill also is the state's second all-time leading scorer.

Cowgill is the younger sister of assistant coach Koty Cowgill.

Support Staff



Brenna Ellis Athletic Trainer



Artnesia Gary Student Manager



Alysia Metoyer Student Athletic Trainer



Courtney Onic Student Manager



University President

Dr. RICARDO ROMO

Texas • 1967

Ricardo Romo became the fifth president of The University of Texas at San Antonio in May 1999. As President, he leads one of the fastest-growing institutions of higher education in Texas and the nation. UTSA, under his leadership, is now poised to become the state's next premier research university. President Romo has led strategic efforts to enhance both access to education and excellence in scholarship and service at the University.

During President Romo's tenure, UTSA's enrollment has grown 53%, and the University has added numerous programs and facilities to enhance student life. The number of doctoral degree programs has increased from three to 21. He also has implemented new student support programs designed to help students succeed at earning a university degree. The number of advisers has tripled, and UTSA, with nearly 29,000 students in 2009, is recognized as a leader in "Closing the Gaps," a statewide initiative by the Legislature to enroll more Texans in higher education.

A native of San Antonio's West Side, President Romo graduated from Fox Tech High School and attended The University of Texas at Austin on a track scholarship. He served as captain of the track and cross-country team and earned All-American honors in 1966. Romo was the first Texan to run the mile in less than four minutes, and his mile record lasted 41 years.

He earned a B.S. degree in education (1967), a master's degree in history from Loyola Marymount University (1970) and a Ph.D. in history from UCLA (1975). A nationally respected urban historian, Romo is the author of "East Los Angeles: History of a Barrio," which is now in its ninth printing (one in Spanish).

Romo began his career as a social studies coordinator in the Los Angeles public schools in 1967. He taught as an assistant professor at California State University at Northridge (1970-1973) then at UC San Diego (1973-1980). In 1980, he returned to UT Austin to teach history. Prior to joining UTSA, Romo served at UT Austin as Vice Provost for Undergraduate Education (1993-1999).

Romo serves on nearly 20 boards, many of them in San Antonio. He is active on several museum boards and is especially proud of his work with the United



Members of the 2001 San Antonio Sports Hall of Fame Class from left to right: Robert Quiroga, Rudy Davalos, Nelson Wolff and Dr. Ricardo Romo

Way. In December 2004, Secretary of State Colin Powell appointed Romo as a U.S. representative to the United Nations Educational Scientific and Cultural Organization. In January 2005, Romo was appointed to the board of directors of the Federal Reserve Bank of Dallas, San Antonio branch, and was reappointed in 2007. He was elected chairman of the board for the San Antonio Hispanic Chamber of Commerce (the largest U.S. Hispanic Chamber organization) for 2006. In 2007, Governor Rick Perry appointed Romo to serve on the Commission for College Ready Texas.

Romo has received many honors during his academic career. In 2006, Romo was honored by the UT Austin Friar Society as Outstanding Friar Alumnus. In November 2007, he was recognized with the Isabel la Catolica award, the highest award given to non-Spanish subjects, bestowed upon him by King Juan Carlos of Spain. In October 2008, Romo received the Distinguished Alumnus Award from the Texas Exes Alumni Association.

President Romo is married to Dr. Harriett Romo, a Professor of Sociology at UTSA. She also serves as Director of UTSA's Mexico Center and the Bank of America Child and Adolescent Policy Research Institute (CAPRI). They have one son, Carlos, who earned degrees from Stanford University and The University of Texas School of Law. Their daughter, Anadelia, a graduate of Princeton University, received a doctoral degree from Harvard University and presently teaches at Texas State University.



Director of Athletics

LYNN HICKEY

Ouachita Baptist • 1973

Lynn Hickey has made student-athlete welfare one of her top priorities as she continues to work to bring the UTSA Athletics Department to the upper echelon of the NCAA Division I standings.

Under Hickey's direction the last 11 years, UTSA has claimed three Southland Conference all-sports championships while consistently winning both team and individual awards in all 17 sports sponsored by the university. On Dec. 18, 2008, UTSA's Athletics Initiative Business Plan was approved by the UT System Board of Regents, granting permission to start a football program. Hickey made a splash with the hiring of the first-ever head football coach, as two-time National Coach of the Year Larry Coker was introduced on March 6, 2009.

Hickey has led the charge for UTSA and its hosting of numerous NCAA Championship events. Since her arrival on campus, UTSA has served as host institution for the 2001 NCAA Men's Basketball Midwest Regional, 2002 Women's Final Four, 2003 Men's Basketball South Regional, 2004 Men's Final Four, 2005 Women's Volleyball Championship, 2006 Women's Basketball South Regional, 2007 Men's Basketball South Regional, 2007 Men's Basketball South Regional, 2008 Men's Final Four and 2010 Women's Final Four. It will serve as host for the 2011 Men's Basketball Southwest Regional and 2011 Women's Volleyball Championship. When the calendar is turned to 2012, UTSA will have hosted 14 NCAA Championship events in a 15-year period.

In 2007, Hickey was named to the NCAA Division I Men's Basketball Committee, one of the most prestigious appointments in all of collegiate athletics. The 10-member committee oversees administration of the NCAA Division I Men's Basketball Championship, including the selection and seeding of teams for the tournament. Hickey became just the second female ever selected to the committee, joining UNC Charlotte Athletics Director Judy Rose, who served from 1999-2003.

Hickey has been honored nationally for her hard work at UTSA. She was named the National Association of Collegiate Women Athletics Administrators 2005 Division I-AAA Administrator of the Year. Hickey earned her second national award in June 2006 as the National Association of Collegiate Directors of Athletics (NACDA)/GeneralSports TURF Systems Division I-AAA West Region AD of the Year (ADOY). She also was selected to and completed the Masters Leadership Program of San Antonio

and Bexar County.

"UTSA is very fortunate to have an athletic leader with both the administrative and coaching experience of Lynn Hickey," UTSA President Dr. Ricardo Romo said. "Lynn not only is a leader who can take our athletic program to the next level, but she is also well respected nationally and serves as an excellent role model for all student-athletes at this university."

In serving as the fourth athletics director in UTSA history, Hickey assumed the lead athletics role at one of the youngest NCAA Division I universities in the country (UTSA began athletic competition in 1981). The only female Division I athletics director that oversees both men's and women's sports in the state of Texas, she served as President of the Southland Conference from 2002-04 and as the SLC's representative to the NCAA Championship/ Competition Cabinet.

"It has been an exciting time," said Hickey, who served on the Women's Basketball Rules Committee from 2003-06, the last two as Chair. "We have made some good strides to bring the program to prominence nationally. San Antonio is an outstanding city and is a tremendous asset to the unlimited potential of the UTSA athletics program."

Hired by UTSA in October 1999, Hickey came to San Antonio from Texas A&M University, where she served as senior associate athletic director/senior woman administrator since 1994. At Texas A&M, her responsibilities included event management and marketing and promotions for 16 of the university's 19 Division I sports. She also represented the Big 12 Conference as a member of the NCAA Championship Cabinet.

From 1984-94, Hickey served as head women's basketball coach for Texas A&M. She directed the 1993-94 Aggies basketball team to the NCAA Tournament Sweet 16, becoming the lowest-seeded team to ever reach that milestone. Texas A&M finished the year ranked No. 19 in the CNN/USA Today Top 25 poll. Following the season, Hickey relinquished her coaching duties to accept the promotion to senior associate athletic director. She finished her coaching career with an overall mark of 279-167 in 15 years of collegiate coaching.

Before her stint at A&M, Hickey was head women's basketball coach at Kansas State University from 1979-84. She averaged more than 23 wins per season in posting a 125-39 (.762) record over five years and led the Wildcats to five consecutive NCAA Tournament berths. She was inducted into the Kansas State Athletics Hall of Fame in September 2004.

A native of Welch, Okla., Hickey graduated summa cum laude from Ouachita Baptist University in Arkadelphia, Ark., with a bachelor's degree in education. She was an All-American for OBU's nationally-ranked basketball team and a member of the USA National Team in 1973. Hickey and her husband, Bill, have one daughter, Lauren Nicole.

OPPONENTS

2011-12 OPPONENTS	40-43
SOUTHLAND TOURNAMENT	44-45
SOUTHLAND CONFERENCE	46



Missouri

6 p.m. • Nov. 11 Convocation Center Series History: Missouri leads, 2-0 Last Meeting: MU, 89-68 (12/10/88)

Location	Columbia, Mo.
Founded	1839
Enrollment	32,415
President	_ Dr. Brady Deaton
Athletics Director	Mike Alden
Nickname	Tigers
Conference Mi	Big 12
Arena (capacity) Mi	zzou Arena (15,061)
Website	mutigers.com
Website 2010-11 overall record_	13-18
2010-11 conf. record	5-11 (10th)
Starters R/L	n/a
Letterwinners R/L	n/a
Head Coach	Robin Pingeton
Alma Mater (year)	St. Ambrose (1990)
Career Record (years)	351-175 (16)
Record at school (years) _	
Assistant Coaches	
Willie	Cox, Jenny Putnam
Basketball SID	Keith Soder
Office Phone	
E-mailsc	oderk@missouri.edu
SID fax	n/a
Press row phone	n/a

TCU

6 p.m. • Nov. 14
Daniel-Meyer Coliseum
Series History: TCU leads, 3-0
Last Meeting: TCU, 83-59 (11/19/10)

Location	Ft. Worth, Texas
Founded	1873
Enrollment	9,142
President D	Dr. Victor Boschini, Jr.
Athletics Director	Chris Del Conte
Nickname	Horned Frogs
Conference	Mountain West
Arena (capacity) _ Danie	l-Meyer Coliseum (7,201)
Website	aofroas.com
2010-11 overall record_	22-11
2010-11 cont. record	13-3 (2nd)
Starters R/L	3/2
Letterwinners R/L	6/5
Head Coach	Jeff Mittie
Alma Mater (year) _Miss	ouri Western (1989)
Career Record (years) _	411-185 (19)
Record at school (years)	260-126 (12)
Associate Head Coach _	Brian Ostermann
Assistant Coach _ Tonya	Haut, Chris Johnson
Basketball SID	Matt Hoover
Office Phone	817.257.7969
E-mail	_ m.hoover@tcu.edu
SID tax	817.257.7964
Press row phone	817.257.7337

FIU

7 p.m. • Nov. 18
Convocation Center
Series History: FIU leads, 1-0
Last Meeting: FIU, 68-57 (12/14/07)

Miami, Fla.
1965
44,000
44,000 Mark B. Rosenberg
Pete Garcia
Panthers
Sun Belt
ntury Bank Arena (5,000)
fiusports com
16-16
10-6 (2nd, East)
4/1
7/4
Cindy Russo d Dominion (1975)
d Dominion (1975)
607-318 (32)
647-340 (34)
Inge Nissen
oanne Aluka-White
_Maegan Azpiazu
305.348.0261
mazpiazu@fiu.edu
305.348.2963
305.348.3702

UNLY

7 p.m. (CT) • Nov. 22 Cox Pavillion Series History: UNLV leads, 3-1 Last Meeting: UTSA, 70-62 (12/21/06)

Las Vegas, Nev.
1957
28,000
Neal Smatresk
Jim Livengood
Lady Rebels
Mountain West
Cox Pavillion (2,500)
UNLVrebels.com
11-20
4-12 (8th)
5/0
8/6
Kathy Olivier
UNLV (1982)
259-244 (18)
27-36 (2)
Caitlin Collier
ki Blue, Kim Ortega
Mark Wasik
702.895.3208
ark.wasik@unlv.edu
702.895.0989
702.895.3005

South Alabama

7 p.m. • Nov. 25
Convocation Center
Series History: USA leads, 1-0
Last Meeting: USA, 77-55 (12/2/88)

Location	Mobile, Ala.
Founded	1963
Enrollment	15,009
President	V. Gordon Moulton
Athletics Director	Dr. Joel Erdmann
	Lady Jags
Conference	Sun Belt
Arena (capacity) M	(10,000) litchell Center
Website	usajaguars.com d 17-13
2010-11 overall recor	d 17-13
2010-11 conf. record	8-8 (4th, East)
Starters R/L	2/3
Letterwinners R/L	8/4
Head Coach	Rick Pietri
Alma Mater (year) :	South Alabama (1987)
Career Record (years)	186-141 (11)
Record at school (year	s) same
Assistant Coaches	Bobby Brasel
	sha Stewart, Eric Wise
Basketball SID	Kevin Beasley
Office Phone	251.414.8033
E-mail	kbeasley@usouthal.edu
SID fax	251.460.7297
Press row phone	251.460.7418

Detroit

5 p.m. • Nov. 26 Convocation Center Series History: first meeting

Location	Detroit, Mich.
Founded	18//
Enrollment	5.700
President	Antoine M. Garibaldi
Athletics Director	Keri Gaither
Nickname Conference Arena (capacity)	Titans
Conference	Horizon League
Arena (capacity)	_ Calihan Hall (8,295)
Website 2010-11 overall record 2010-11 conf. record	detroittitans.com
2010-11 overall record	l 13-18
2010-11 conf. record _	6-12 (7th)
Starters R/L Letterwinners R/L Head Coach	3/2
Letterwinners R/L	7/6
Head Coach	_Autumn Rademacher
Alma Mater (year)	Detroit (1987)
Career Record (years) _	42-51 (3)
Record at school (years	same
Assistant Coaches	
Mike	Geary, Brigid, Mulroy
Basketball SID Office Phone	P.J. Gradowski
Office Phone	313.5850982
E-mail gr	adowpj@udmercy.edu
	313.993.1765
Press row phone	313.993.1750

Southern Cal

9 p.m. (CT) • Nov. 30
Galen Center
Series History: first meeting

Location	Los Angeles, Calif.
Founded	1880
Enrollment	33,000
President	C.L. Max Nikias
Athletics Director	Pat Haden
Nickname Trojo	ans/Women of Troy
Conference	Pac-12
Conference Gal	en Center (10,258)
Website	usctrojans.com
Website	24-13
2010-11 conf. record	10-8 (4th)
Starters R/L	4/1
Letterwinners R/L	8/4
Starters R/L Letterwinners R/L Head Coach	Michael Cooper
Alma Mater (year) N	New Mexico (1987)
Career Record (years)	
Record at school (years)	Same
Assistant Coaches	Laura Beeman
Mary Wooley	, Michael Cooper II
Basketball SID	
Office Phone	213.740.3808
E-mail	dcouch@usc.edu
SID fax	213.740.7584
Press row phone	213.740.3900

Houston

2 p.m. • Dec. 4 Convocation Center Series History: UH leads, 17-0 Last Meeting: UH, 71-59 (12/7/10)

Location	Houston, Texas
Founded	
Enrollment	38,752
President	Dr. Renu Khator
Athletics Director	Mack Rhoades
Nickname	Cougars
Conference Hof	Conference USA
Arena (capacity) _Hof	heinz Pavillion (8,479)
Website	uhcougars.com
2010-11 overall record 2010-11 conf. record	26-6
2010-11 conf. record _	16-0 (1st)
Starters R/L	1/4
Starters R/L Letterwinners R/L	5/7
Head Coach Alma Mater (year)	Todd Buchanan
Alma Mater (year)	_ Murray State (1995)
Career Record (years)	125-110 (8)
Record at school (years Associate Head Coach	3) 26-6 (1)
Associate Head Coach	Wade Scott
Assistant Coaches _ Ra	von Justice, Leah Foster
Basketball SID	Kyle Seay
Office Phone	713.743.9391
E-mail	kseay@central.uh.edu
SID fax	713.743.9411
Press row phone	713.743.9414

Wichita State

7 p.m. • Dec. 9
Convocation Center
Series History: WSU leads, 3-0
Last Meeting: WSU, 54-51 (11/21/09)

Location	vvicnita, Kan.
Founded	1895
Enrollment	14,806
President	Dr. Donald L. Beggs
Athletics Director	
Nickname	Shockers
Conference	Missouri Valley
Arena (capacity) _Charle	s Koch Arena (10,502)
Website	goshockers.com
2010-11 overall record_	17-15
2010-11 conf. record	10-8 (5th)
Starters R/L	4/1
Letterwinners R/L	7/3
l Head Coach	Jody Adams
Alma Mater (year)	Tennessee (1994)
Career Record (years)	72-56 (4)
Record at school (years)	48-48 (3)
Assistant Coaches	Kristy Guffey
Bridgette Go	ordon, Carlai Moore
Basketball SID	Brian Petrotta
Office Phone	316.978.5515
E-mailbpetro	tta@goshockers.com
SID fax	316.978.3336
Press row phone	316.978.3299

Creighton 7 p.m. • Dec. 20

7 p.m. • Dec. 20 Convocation Center Series History: Tied, 2-2 Last Meeting: UTSA, 82-80 (3/2/89)

Location	Omaha, Neb.
Founded	1878
Enrollment	7,662
President	7,662 Timothy R. Lannon, S.J.
Athletics Director	Bruce Rasmussen
Nickname	Bluejays
Conference	Missouri Valley D.J. Sokol Arena (2,500)
Arena (capacity)	D.J. Sokol Arena (2,500)
Website	gocreighton.com
2010-11 overall reco	gocreighton.com rd 18-13
2010-11 conf. record	12-6 (t-2nd)
Starters R/L	2/3
Letterwinners R/L	8/3
Head Coach	Jim Flanery Creighton (1987)
Alma Mater (year)	Creighton (1987)
Career Record (years)	170-116 (9)
Record at school (year	rs) same
Assistant Coaches	Steve Huber
Jenny	Vickers, Carrie Moore
Basketball SID	Rob Simms
Office Phone	402.280.2433
E-mail	_rsimms@creighton.edu
SID fax	402.280.2495
Press row phone	402.280.5724

Texas-Pan American

7 p.m. • Dec. 21 Convocation Center Series History: UTSA leads, 17-5 Last Meeting: UTSA, 57-48 (12/7/00)

Location	Edinburg, Texas
Founded	1927
Enrollment	18 <i>,</i> 744
President	Dr. Robert S. Nelsen
Athletics Director	Chris King
Nickname	Broncs
Conference	Great West
Arena (capacity)L	Broncs Great West JTPA Fieldhouse (4,000)
Website	utpabroncs.com
2010-11 overall reco	rd 12-19
2010-11 conf. record	4-8 (5th)
Starters R/L	n/a
Letterwinners R/L	n/a n/a
Head Coach	Denny Downing
Alma Mater (year) _ N	Denny Downing Northwestern Okla. St. (1989)
Career Record (years) n/a rs) 25-36 (2)
Record at school (yea	rs) 25-36 (2)
Assistant Coaches	Britney Jordan
LaT	ova Howell. Alana Lara
Basketball SID	Alex Del Barrio
Office Phone	956.665.2240
E-mail	Alex Del Barrio 956.665.2240 adelbarrio1@utpa.edu
SID fax	n/a
Press row phone	n/a
•	

SMU

7 p.m. • Nov. 21 Moody Coliseum Series History: SMU leads, 8-2 Last Meeting: SMU, 69-47 (11/21/10)

Location	Dallas, Texas
Founded	1911
Enrollment	10,981
President	Dr. R. Gerald Turner
Nickname Conference	Mustangs
Conference	Conference USA
Arena (capacity) _ Mod	ody Coliseum (8,998)
Website	smumustangs.com
2010-11 overall record 2010-11 conf. record _	14-16
2010-11 conf. record _	7-9 (t-7th)
Starters R/L Letterwinners R/L Head Coach Alma Mater (year)	3/2
Letterwinners R/L	8/4
Head Coach	Rhonda Rompola
Alma Mater (year)	SMU (1983)
Career Record (years) _	366-236 (20)
Record at school (years)	same
Assistant Coaches	
Deneen P	arker, Danny Hughes
Basketball SID	Travis Chamblee
Office Phone	214.768.3735
Basketball SID Office Phone E-mail	tchamblee@smu.edu
SID tax	214.768.2044
Press row phone	214.768.7742

Rice

7 p.m. • Dec. 30 Convocation Center Series History: UTSA leads, 7-1 Last Meeting: Rice, 70-56 (1/4/10)

Location	Houston, Texas
Founded	1891
Enrollment	5,760
President	
Athletics Director	Rick Greenspan
Nickname	Owls
Conference	Conference USA
Conference T	udor Fieldhoust (5,750)
Website	riceowls.com
Website	18-14
2010-11 conf. record _	10-6 (3rd)
Starters R/L	4/1
Letterwinners R/L	9/3
Head Coach	Greg Williams
Alma Mater (year)	Rice (1970)
Career Record (years) _	290-239 (18)
Record at school (years)	89-100 (6)
Assistant Coaches	
Kim Austin Mbadingo	a-Nzamba, Jae Cross
Basketball SID	Jay Jameson
Office Phone	713.348.8874
E-mail	jj7473@rice.edu
SID fax	713.348.6019
Press row phone	713.348.5638

Sam Houston State

2 p.m. • Jan. 7 • Convocation Center
 2 p.m. • Jan. 28 • Johnson Coliseum
 Series History: UTSA leads, 33-15
 Last Meeting: UTSA, 69-61 (3/8/11)

Location_	Huntsville, Texas
Founded	1879
Enrollment	17,212
President	Dr. Dana Gibson
Athletics Director	Bobby Williams
Nickname	Bearkats
Conterence	Southland
Arena (capacity)Ja	ohnson Coliseum (6,100)
Website	gobearkats.com
2010-11 overall record	17-14
2010-11 conf. record .	11-5 (t-1st, West)
Starters R/L Letterwinners R/L Head Coach	5/0
Letterwinners R/L	12/0
Head Coach	_Brenda Welc-Nichols
Alma Mater (year) _ 50	am Houston St. (1989)
Career Record (years)	175-252 (16)
Record at school (years	s) 43-104 (5)
Assistant Coaches	Jamene Caldwell
	Leslie Reinecker
Basketball SID	Paul Ridings
Office Phone	936.294.1764
E-mail	ridings@shsu.edu
SID tax	936.294.3538
Press row phone	936.294.1838

Texas A&M-Corpus Christi

7 p.m. • Jan. 11 • American Bank Center
 7 p.m. • Feb. 22 • Convocation Center
 Series History: UTSA leads, 8-6
 Last Meeting: UTSA, 93-62 (2/23/11)

Location	Corpus Christi, Texas
Founded	1947
Enrollment	10,200
EnrollmentPresident	Dr. Flavius Killebrew
Interim Athletics Directo	r Scott Lazenby
Nickname	Islanders
Conference	Southland
ConferenceArena (capacity)Ame	erican Bank Center (8,400)
Website	goislanders.com
2010-11 overall record	2-27
2010-11 overall record 2010-11 conf. record _	0-16 (6th, West)
Starters R/L	n/a
Letterwinners R/L Head Coach Alma Mater (year)	7/6
Head Coach	Robert Robinson
Alma Mater (year)	_UT Arlington (1993)
Career Record (years) _	64-93 (5)
Record at school (years Associate Head Coach	Same
Associate Head Coach	Deb Roof
Assistant CoachGeo	
Basketball SID	Amber Sleek
Office Phone am	361.825.2831
E-mail aml	ber.sleek@tamucc.edu
SID fax	361.825.3218
Press row phone	361.825.4972

Stephen F. Austin

2 p.m. • Jan. 14 • Convocation Center 6 p.m. • Feb. 11 • Johnson Coliseum Series History: SFA leads, 31-10 Last Meeting: UTSA, 65-61 (2/12/11)

Location	Nacogdoches, Texas
Founded	1921
Enrollment	12,954
Enrollment President	Dr. Baker Pattillo
Athletics Director	Robert Hill
Nickname	Ladjacks
Conference	Southland
Conference	hnson Coliseum (7,203)
Website	sfajacks.com
2010-11 overall record	12-18
Website 2010-11 overall record 2010-11 conf. record _	9-7 (3rd, West)
Starters R/L	3/2
Letterwinners R/L Head Coach Alma Mater (year) _ W	4/9
Head Coach	_ Brandon Schneider
Alma Mater (year) _ W	ayland Baptist (1995)
Career Record (years) _	318-90 (13)
Record at school (years)) 12-18 (1)
Assistant Coaches	Jodi Greve
Assistant Coaches Andy Major	s, Damitria Buchanan
Basketball SID	Kenny Bybee
Office Phone	936.468.5800
E-mail	_bybeeka@sfasu.edu
SID fax	936.468.4685
Press row phone	936.468.4635

Northwestern State

7 p.m. • Jan. 18
Prather Coliseum
Series History: NSU leads, 25-14
Last Meeting: UTSA, 80-68 (1/19/11)

LocationNatchitoches, La.	
Founded 1884	Ļ
Enrollment9,191	
Enrollment 9,191 President Dr. Randall J. Webb)
Athletics Director Greg Burke	ļ
Nickname Lady Demons	5
Conference Southland	
Conference Southland Arena (capacity) _ Prather Coliseum (3,900)	
Website nsudemons.com 2010-11 overall record 14-16 2010-11 conf. record 9-7 (4th, East)	1
2010-11 overall record 14-16	,
2010-11 conf. record9-7 (4th, East)	
Starters R/L 3/2	2
Letterwinners R/L 7/5)
Head Coach Jenniter Grat	ŀ
Alma Mater (year) _ Northwestern State (2000))
Career Record (years) 100-108 (7)	
Record at school (years) same	÷
Assistant Coaches Bob Austin	1
Shannon Johnson, Cooda Dobin	1
Basketball SIDMatthew Bonnette	,
Office Phone 318.357.6469)
E-mail bonnettem@nsula.edu	J
SID fax318.357.4515	,
Press row phone318.357.4544	ļ

Texas State

2 p.m. • Jan. 21 • Convocation Center 2 p.m. • Feb. 25 • Strahan Coliseum Series History: TXST leads, 29-27 Last Meeting: UTSA, 81-64 (2/26/11)

Location	_San Marcos, Texas
Founded	1899
Enrollment	34.113
President	Dr. Denise M. Trauth
Athletics Director	Dr. Larry Teis
Nickname	Bobcats
Conference	Southland
Arena (capacity) _Strah	an Coliseum (7,200)
Website	_txstatebobcats.com
2010-11 overall record_	9-20
2010-11 conf. record _	4-12 (5th West)
Starters R/L	3/2
Letterwinners R/L Head CoachCo Alma Mater (year)Co	9/4
Head Coach	Zenarae Antoine
Alma Mater (year)C	olorado State (1994)
Career Record (years) _	First Season
Record at school (years)	First Season
Associate Head Coach _	Sue Seratini
Assistant Coaches _Chan	
Basketball SID	Rob Beuerlein
Office Phone	512.245.4692
E-mail	rb60@txstate.edu
SID fax	512.245.2967
Press row phone	512.245.3370

UT Arlington 6 p.m. • Feb. 1 • College Park Center 4 p.m. • March 3 • Convocation Center Series History: UTA leads, 28-24 Last Meeting: UTSA, 77-53 (3/5/11)

Location	Arlington, Texas
Founded	1895
Enrollment	26,500
President	_ James P. Spaniolo
Athletics Director	Pete Carlon
Nickname	Mavericks
Conference	Southland
Conference Arena (capacity)	Texas Hall (3,600)
Website	utamavs.com
2010-11 overall record_	8-20
2010-11 conf. record	5-11 (4th, West)
Starters R/L	1/4
Letterwinners R/L Head Coach	7/5
Head Coach	_Samantha Morrow
Alma Mater (year)Tex	as Wesleyan (1981)
Career Record (years)	64-57 (4)
Record at school (years)	same
Record at school (years) Assistant Coaches	Karen Blair
Kris	Wood, Brion Raven
Basketball SID	Kristyna Mancias
Office Phone	817.272.2213
E-mail	_kmancias@uta.edu
SID fax	817.272.2254
SID fax Press row phone	817.272.3795
•	

Lamar

2 p.m. • Feb. 4 **Convocation Center** Series History: UTSA leads, 17-14 Last Meeting: LU, 69-67 (2/5/11)

Location	Beaumont, Texas
Founded	1923
Enrollment	14,388
	Dr. James Simmons
Interim Athletics Direct	or Jason Henderson
	Lady Cardinals
Conference	Southland
Arena (capacity) N	Nontagne Center (10,080)
Website	lamarcardinals.com
2010-11 overall recor	d 25-8 13-3 (2nd, East)
2010-11 conf. record	13-3 (2nd, East)
Starters R/L	3/2
Letterwinners R/L	10/5
Head Coach	Larry Tidwell
Alma Mater (year)	Austin College (1976)
Career Record (years)	90-40 (4)
Record at school (year	s) same
Associate Coach	Joey Wells
Assistant Coach	Ashley Crawford
Basketball SID	Pat Murray
Office Phone	409.880.2323
E-mail	pat.murray@lamar.edu
SID fax	409.880.2338
Press row phone	409.880.2343
-	

Southeastern Louisiana

7 p.m. • Feb. 8 **University Center** Series History: UTSA leads, 21-8 Last Meeting: UTSA, 71-58 (2/9/11)

Location	Hammond, La.
Founded	1925
Enrollment	15,414
President	Dr. John Crain
Athletics Director	Bart Bellairs
Nickname	Lady Lions
Conference	Southland
Arena (capacity) _ Unive	ersity Center (7,500)
Website	lionsports.ne
2010-11 overall record_ 2010-11 conf. record	13-16
Starters R/L	1/4
Letterwinners R/L	6/6
Head Coach	Lori Davis Jones
Alma Mater (year) _ Sou	
Career Record (years)	292-239 (17)
Record at school (years)	
Assistant Coaches	
	Brent Harris
Basketball SID	_ Kemmler Chapple
Office Phone	985.549.3221
E-mail	kchapple@selu.edu
SID fax	985.549.3773
Press row phone	985.549.2326

McNeese State

7 p.m. • Feb. 15 **Convocation Center** Series History: MCN leads, 19-17 Last Meeting: MCN, 66-50 (3/10/11)

LocationLake Charle	یما م
Founded	1935
Enrollment 8	3,992
Enrollment	lliams
Athletics Directorlommy McCle	elland
Nickname Cov	wgirls
Conference Sout	hland
Arena (capacity) Burton Coliseum (8	3,000)
Website mcneesesport	s.com
2010-11 overall record	26-7
2010-11 overall record 15-1 (1st,	East)
Starters R/L	3/2
Letterwinners R/L Brooks Donald Wi	12/2
Head Coach Brooks Donald Wil	lliams
Alma Mater (year) _ Mississippi State (2	2000)
Career Record (years) 57-6	66 (4)
Record at school (years) Associate Head Coach Garry Broc	same
Associate Head Coach Garry Broo	lhead
Assistant Coaches _ Sallie Guillory, Kacie	Cryer
Basketball SIDPam La	
Office Phone337.475.	5926
E-mail plafosse@mcnees	e.edu
SID fax337.475.	
Press row phone 337.562.	4061

Nicholls

3:30 p.m. • Feb. 18 Stopher Gym Series History: UTSA leads, 27-11 Last Meeting: UTSA, 73-63 (20T) (2/19/11)

Location	Thibodaux, La.
Founded	1948
Enrollment	6,404
President	Dr. Stephen T. Hulbert
Athletics Director	Rob Bernardi
Nickname	Colonels
Conference	Southland
Arena (capacity)	Stopher Gym (3,800)
Website	geauxcolonels.com
2010-11 overall record	8-21
2010-11 conf. record .	3-13 (6th, East)
Starters R/L	3/2
Letterwinners R/L Head Coach Alma Mater (year)	6/3
Head Coach	DoBee Plaisance
Alma Mater (year)	Southern Miss (1986)
Career Record (years)	171-292 (16)
Record at school (years	
Assistant Coaches	_ Catherine Blanchard
	Justin Payne
Basketball SID	Jamie Bustos
Office Phone	985.448.4281
E-mailjam	ie.bustos@nicholls.edu
SID fax	985.448.4924
Press row phone	985.448.4294

Central Arkansas

7 p.m. • Feb 29 **Convocation Center** Series History: UTSA leads, 4-1 Last Meeting: ÚCA, 81-59 (3/2/11)

Location	Conway, Ark.
	Conwdy, Ark.
Founded	1707
Enrollment	11,783
President	Iom Courtway
Athletics Director	
Nickname	Sugar Bears
Conference	Southland
Conference	Farris Center (5,000)
Website	ucasports.com
2010-11 overall record	21-11
2010-11 conf. record _	11-5 (3rd, East)
Starters R/L	5/0
Letterwinners R/L	10/3
Head Coach	Matt Daniel
Head Coach Alma Mater (year)	Harding (1998)
Career Record (years) _	48-43 (3)
Record at school (years	
Assistant Coaches	
	Caronica Randle
Basketball SID	
Office Phone	501.450.5696
E-mail	igoff@uca.edu
SID fax	501.450.5740
SID fax Press row phone	501.852.2673

2012 Southland Conference Tournament

In March, the top two teams from each division and the next four teams with the best conference record will venture to the Merrell Center in Katy for the 2012 Southland Conference Tournament. The winner will earn the league's automatic berth to the NCAA Tournament.

2012 Southland Conference Tournament

Merrell Center (Katy, Texas)

First Round: March 6
Semifinals: March 8

Championship Game: March 9

UTSA in the Southland Tournament

1997

No. 3 UT Arlington 70, No. 6 UTSA 41 1998

No. 4 UTSA 73, No. 5 Sam Houston State 72 (OT)

No. 1 Stephen F. Austin 88, No. 4 UTSA 81 2001

No. 4 UTSA 80, No. 5 Lamar 59

No. 1 Stephen F. Austin 49, No. 4 UTSA 32 2002

No. 6 Southeastern La. 66, No. 3 UTSA 63 2003

No. 1 UTSA 60, No. 6 UL-Monroe 56

No. 4 Texas State 68, No. 1 UTSA 56 2004

No. 4 UTSA 61, No. 5 McNeese State 42

No. 1 Northwestern State 82, No. 4 UTSA 71 2005

No. 4 Northwestern State 51, No. 5 UTSA 48 2006

No. 3 UTSA 61, No. 6 Southeastern La. 46 No. 3 UTSA 76, No. 2 UT Arlington 75 (3OT)

No. 1 Stephen F. Austin 56, No. 3 UTSA 48 2007

No. 5 UTSA 67, No. 4 Southeastern La. 52 No. 1 UT Arlington 70, No. 5 UTSA 52 2008

No. 3 UTSA 80, No. 6 Northwestern State 56 No. 3 UTSA 77, No. 2 UT Arlington 67 No. 3 UTSA 65, No. 4 Lamar 56

2009 No. 2 UTSA 71, No. 7 McNeese State 52 No. 2 UTSA 58, No. 6 Northwestern State 47 No. 2 UTSA 74, No. 1 UT Arlington 63 2010

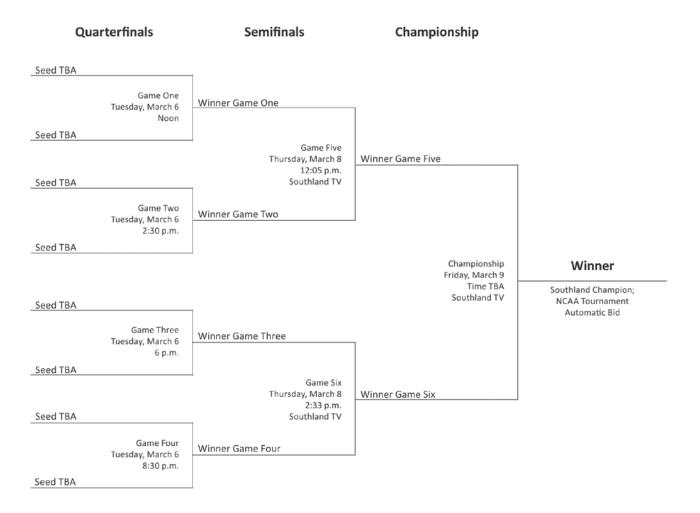
No. 5 UT Arlington 68, No. 4 UTSA 64 2011

No. 4 UTSA 69, No. 5 Sam Houston State 61 No. 1 McNeese State 66, No. 4 UTSA 50

Ye	ar-By-Year
Tournan	nent Champions
1983	Louisiana-Monroe
1984-87_	No Tournament
1988	Stephen F. Austin
1989	Stephen F. Austin
1990	Stephen F. Austin
1991	Stephen F. Austin
1992	Stephen F. Austin
1993	Stephen F. Austin
1994	Stephen F. Austin
1995	Stephen F. Austin
1996	Stephen F. Austin
1997	Texas State
1998	Stephen F. Austin
1999	Stephen F. Austin
2000	Stephen F. Austin
2001	Stephen F. Austin
2002	Stephen F. Austin
2003	Texas State
2004	_Northwestern State
2005	UT Arlington
2006	Stephen F. Austin
2007	UT Arlington
2008	UTSA
2009	UTSA
2010	Lamar
2011	McNeese State



2012 Southland Conference Tournament





The championship and two semifinal games of the tournament will be televised on the Southland Conference Television Network. Check **Southland.org/television** for list of affiliates.

The 2012 Southland Basketball Tournament will be streamed live for free on SLC NOW, available at Southland.org.





Stephen F. Austin 15 UT Arlington 2 UTSA 2 Texas State 2 Lamar 1 McNeese State 1 Northwestern State 1 Louisiana-Monroe 1

Southland Conference

In an era of considerable change in intercollegiate athletics, the Southland Conference continues to be a model of innovation, stability and consistent achievement as it celebrates the academic and athletic accomplishments of its member institutions.

What began as a small gathering of college administrators nearly 50 years ago, the Southland Conference has transformed itself into a dynamic and respected consortium of 12 member universities in three states. Beginning with a historic meeting of five institutions in Dallas on March 15, 1963, that included current members Lamar University (then Lamar State College of Technology) and the University of Texas at Arlington (then Arlington State College), the Southland Conference set on an extraordinary course that has proven successful well into its fifth decade of existence.

On July 1, 2006, the Southland Conference commemorated another milestone as the league membership reached 12, marking the largest configuration ever for the

organization. The addition of the University of Central Arkansas and Texas A&M University-Corpus Christi expanded the Southland into the Little Rock, Ark., metro area and

the Little Rock, Ark., metro area and into the eighth largest city in Texas. Central Arkansas and A&M-Corpus Christi enhanced the Southland Conference in innumerable ways, including athletic and academic successes, strong and principled leadership, and strong fan support and media coverage.

In addition to its two newest members, the Southland Conference membership also consists of Lamar University, McNeese State University, Nicholls State University, Northwestern State University, Sam Houston State University, Southeastern Louisiana University, Stephen F. Austin State University, the University of Texas at Arlington, the University of Texas at San Antonio, and Texas State University-San Marcos.

All told, the revised membership of the Southland encompasses more than 180,000 current students and an alumni base of approximately 920,000. Famous alums from Southland Conference schools include former President Lyndon B. Johnson (Texas State), former CBS news anchor Dan Rather (Sam Houston State), retired U.S. Central Command General Tommy Franks (UT Arlington), NBA executive Joe Dumars (McNeese State), ABC news anchor Robin Roberts (Southeastern Louisiana), country music star George Strait (Texas State), Major League Baseball stars Hunter Pence (UT Arlington), Kevin Millar (Lamar) and Ben Broussard (McNeese State), NBA legend Scottie Pippen (Central Arkansas) and actor Lou Diamond Phillips (UT Arlington).

The Southland sponsors 17 championship sports, all at the NCAA Division I level. The eight men's sports include baseball, basketball, cross country, football, golf, tennis, and indoor and outdoor track and field. The women compete for nine championships in basketball, cross country, golf, soccer, softball, tennis, indoor and outdoor track and field, and volleyball. The conference earns automatic qualification to NCAA championships in baseball, men's and women's basketball, men's and women's cross country, football, men's and women's tennis, and volleyball.

Continuing its tradition of innovation, the league launched the Southland Conference Television Network in the fall of 2008 and has already broadcast nearly 100 events. The network is expanding its reach to roughly 10 million households throughout Texas, Louisiana and Arkansas in 2011-12. In its first three years, the regional network has received recognition for its work. It received a national honorable mention award at the College Sports Media Award at the College Sports Video Summit in Atlanta in June 2011 for its production of the 2010 Stephen F. Austin vs. Sam Houston State football game in the category of professional live event, competing with the likes of EŠPN, Turner Sports, YES Network and other conference networks, including the Big Ten and Mountain West. In the summer of 2010, the network was recognized for the best live game or event in its category for the production of the 2009 McNeese State vs. Stephen F. Austin football game. The conference network has also collected four prestigious Telly Awards, including this past summer when the conference won a Silver Telly Award for its promotion of the 2011 Southland Conference basketball tournament.

In January 2011, the Southland Conference, in conjunction with the city of Frisco, Texas and Hunt Sports Group, played host to the NCAA Division

I Football Championship Game in Frisco, which has been home to the conference office since 2006. The game will be played at Frisco's Pizza Hut Park for at least the next two seasons. Frisco was named the fastest growing city in the nation in 2010.

The conference has increased sponsorship and championship opportunities for female studentathletes in recent years, adding women's golf and soccer as

league sports.

The Southland Conference has repeatedly demonstrated its commitment to the academic and athletic success of its student-athletes. With the F.L. McDonald Postgraduate Scholarship Award, the league annually honors one male and one female scholar-athlete with a stipend for postgraduate study. The Scholar-Athlete Award is given to each institution's male and female student-athlete with the highest grade-point average. The Steve McCarty Citizenship Award, initiated in 2005-06 and named after the former Stephen F. Austin athletic director, properly recognizes accomplishments off the court for a male and female student-athlete. Also, student-athletes with grade-point averages above 3.0 are honored on the Southland's annual All-Academic teams and Commissioner's Honor Roll. A record 953 student-athletes appeared on the honor roll following the 2011 spring semester.

While successful on the fields and courts, the Southland Conference has repeatedly demonstrated its commitment to the academic and athletic success of its student-athletes.

The conference continues to make great strides in the classroom. During the last five years, no other Division I conference has improved its Academic Progress Rate as well as the Southland Conference has. In the most recent year of data collection, 2009-10, the Southland ranked 10th among the 31 Division I leagues in men's basketball APR. The academic progress the league has shown ultimately leads to higher graduation rates for our student-athletes.

In addition to providing expanding opportunities for student-athletes, the Southland Conference and its member institutions are very involved in various community outreach programs. Many of these programs provide positive life skills training such as academics, citizenship and leadership to school-aged students in Southland communities.

2010-11 SEASON REVIEW

2010-11 RESULTS	48
FINAL STATISTICS	49
GAME HIGHS	50
GAME-BY-GAME CAPSULES	50-55
SOUTHLAND REVIEW	56



2010-11 Season Results



Record	Overall	Home	Away	Neutral
All Games	16-15	12-4	3-9	1-2
Conference	11-5	8-0	3-5	0-0
Non-Conference	5-10	4-4	0-4	1-2

Date	Opponent	Score	Attend	High Points	High Rebounds
Nov. 12	Our Lady of the Lake	79-66	1 <i>,</i> 789	(24) Amber Gregg	(11) Alysse Davis
Nov. 14	Huston-Tillotson	87-47	664	(16) Ashley Gardner	(14) Alysse Davis
Nov. 19	No. 23 TCU	59-83	1,563	(19) Alysse Davis	(8) Ashlgeigh Franklin
Nov. 21	SMU	47-69	812	(10) Ashleigh Franklin	(11) Ashleigh Franklin
Nov. 26	Tulsa ^	87-67	816	(20) Amber Gregg	(11) Alysse Davis
Nov. 27	Davidson ^	60-69	813	(14) Amber Gregg	(7) Ashleigh Franklin
				(14) Ashley Gardner	_
Dec. 1	at Texas Tech	43-83	6,457	(9) Ashley Gardner	(7) Ashleigh Franklin
Dec. 7	at Houston	59-71	412	(18) Amber Gregg	(9) Jermini Malone
Dec. 16	at LSU	41-74	4,689	(15) Ashley Gardner	(7) Alysse Davis
					(7) Ashleigh Franklin
Dec. 20	Kansas State #	72-55	1,432	(20) Ashleigh Franklin	(8) Alysse Davis
Dec. 21	St. Bonaventure #	37-46	957	(12) Ashleigh Franklin	(9) Ashleigh Franklin
Dec. 28	at San Diego State +	52-72	683	(18) Amber Gregg	(9) Ashleigh Franklin
Dec. 30	vs. Drexel +	37-64	724	(9) Ashley Gardner	(7) Ashleigh Franklin
					(7) Alysse Davis
Jan. 8	at Sam Houston State *	53-62	328	(16) Ashleigh Franklin	(19) Ashleigh Franklin
Jan. 12	A&M-Corpus Christi *	69-44	708	(18) Amber Gregg	(8) Alysse Davis
Jan. 15	at Stephen F. Austin *	66-56	421	(20) Amber Gregg	(12) Ashleigh Franklin
Jan. 19	Northwestern State *	80-68	923	(19) Ashley Gardner	(7) Ashleigh Franklin
					(7) Alysse Davis
Jan. 22	at Texas State *	69-63	867	(20) Ashleigh Franklin	(10) Ashley Gardner
Jan. 29	Sam Houston State *	75-66	862	(15) Amber Gregg	(7) Ashley Gardner
Feb. 2	at UT Arlington *	55-56	322	(14) Amber Gregg	(12) Lyndi Thorman
Feb. 5	at Lamar *	67-69	1,291	(18) Ashley Gardner	(10) Ashleigh Franklin
Feb. 9	Southeastern Louisiana *	<i>7</i> 1-58	673	(14) Lyndi Thorman	(11) Ashlgeigh Franklin
Feb. 12	Stephen F. Austin *	65-61	1,068	(21) Amber Gregg	(10) Lyndi Thorman
Feb. 16	at McNeese State *	43-72	1,377	(11) Ashley Gardner	(7) Ashleigh Franklin
Feb. 19	Nicholls *	73-63 (2OT)	685	(22) Amber Gregg	(15) Ashleigh Franklin
Feb. 23	at A&M-Corpus Christi *	93-62	662	(19) Alysse Davis	(9) Lyndi Thorman
Feb. 26	Texas State *	81-64	903	(29) Amber Gregg	(10) Alysse Davis
March 2	at Central Arkansas *	59-81	1,123	(15) Ashley Gardner	(11) Alysse Davis
March 5	UT Arlington *	<i>77-5</i> 3	938	(22) Alysse Davis	(13) Ashleigh Franklin
March 8	vs. Sam Houston State \$	69-61	985	(33) Ashleigh Franklin	(14) Ashleigh Franklin
March 10	vs. McNeese State \$	50-66	994	(18) Alysse Davis	(9) Ashleigh Franklin

[^] UTSA Thanksgiving Classic (San Antonio, Texas)

^{\$} State Farm SLC Tournament (Katy, Texas)

Attendance Sum	mary Games	Totals	Avg/Game
Home	16	15,606	97 <u>5</u>
Away	12	18,632	1,553
Neutral	3	2,703	901
Total	31	36,941	1,192

[#] UTSA Holiday Classic (San Antonio, Texas)

⁺ Surf'N Slam at San Diego State (San Diego, Calif.)

^{*} Southland Conference game

2010-11 Final Statistics

				TOTAL		3-PTS				REBOUN	NDS								
## Player	GP-GS	Min	Avg	FG-FGA	Pct	3FG-FGA	Pct	FT-FTA	Pct	Off-Def	Tot	Avg	PF	FO	A	TO	Blk	Stl	Pts-Avg
10 Gregg, Amber	29-28	1055	36.4	112-321	.349	48-147	.327	125-149	.839	20-53	73	2.5	38	0	93	68	1	33	<u> 397-13.7</u>
Conference-Only	16-16	603	37.7	66-182	.363	25-76	.329	84-99	.848	11-27	38	2.4	17	0	58	33	1	23	241-15.1
40 Franklin, Ashleigh	28-28	898	32.1	113-266	.425	6-27	.222	92-121	.760	<i>77</i> -161	238	8.5	112	8	41	92	10	28	324-11.6
Conference-Only	15-15	487	32.5	62-138	.449	3-11	.273	49-65	.754	40-91	131	8.7	61	4	21	50	4	16	176-11.7
22 Gardner, Ashley	31-30	1068	34.5	123-325	.378	26-76	.342	61-96	.635	50-111	161	5.2	64	0	39	109	16	35	333-10.7
Conference-Only	16-15	565	35.3	69-179	.385	12-37	.324	38-61	.623	30-62	92	5.8	35	0	19	49	6	24	188-11.8
24 Davis, Alysse	31-28	953	30.7	100-269	.372	61-164	.372	20-27	.741	16-178	194	6.3	52	1	44	40	78	30	281-9.1
Conference-Only	16-15	430	26.9	55-126	.437	32-74	.432	9-12	.750	7-87	94	5.9	28	0	22	15	38	14	151-9.4
34 Thorman, Lyndi	29-18	535	18.4	73-166	.440	2-18	.111	37-52	.712	47-74	121	4.2	67	1	9	39	14	13	185-6.4
Conference-Only	15-13	355	23.7	50-109	.459	2-11	.182	25-37	.676	29-57	86	5.7	45	1	6	22	5	8	127-8.5
03 Malone, Jermini	31-8	<i>7</i> 31	23.6	42-141	.298	11-57	.193	53-73	.726	7-73	80	2.6	36	0	91	47	2	22	148-4.8
Conference-Only	16-1	321	20.1	21-57	.368	6-24	.250	28-38	.737	4-34	38	2.4	19	0	41	23	0	12	76-4.8
12 Johnson, Kameisho	15-4	206	13.7	18-49	.367	2-12	.167	10-13	.769	4-21	25	1.7	10	0	11	17	3	6	48-3.2
Conference-Only	14-4	202	14.4	18-48	.375	2-12	.167	9-11	.818	4-20	24	1.7	10	0	10	17	3	6	47-3.4
55 Cooper, Cori	22-8	222	10.1	26-71	.366	0-0	.000	15-26	.577	18-23	41	1.9	44	0	4	22	2	7	67-3.0
Conference-Only	9-0	30	3.3	2-8	.250	0-0	.000	1-3	.333	4-2	6	0.7	9	0	1_	3	0	2	5-0.6
21 Ansley, Kelsey	21-1	188	9.0	23-46	.500	2-3	.667	6-13	.462	14-23	37	1.8	37	3	0	15	4	9	54-2.6
Conference-Only	15-1	151	10.1	20-34	.588	2-3	.667	5-12	.417	12-17	29	1.9	30	3	0	12	3	7	47-3.1
32 Wright, Whitney	27-2	203	7.5	20-59	.339	2-11	.182	24-32	.750	14-34	48	1.8	46	0	2	19	7	3	66-2.4
Conference-Only	13-0	61	4.7	3-19	.158	0-2	.000	10-12	.833	3-7	10	0.8	15	0	0	4	3	1	16-1.2
30 Waturuocha, Ijeoma	22-0	151	6.9	16-41	.390	1-5	.200	19-32	.594	13-25	38	1.7	10	0	3	11	1	4	52-2.4
Conference-Only	8-0	36	4.5	7-16	.438	0-1	.000	4-5	.800	2-8	10	1.3	2	0	1	4	0	1	18-2.3
42 Forcier, Corrie	10-0	40	4.0	10-19	.526	0-0	.000	0-2	.000	4-6	10	1.0	6	0	1	3	0	11	20-2.0
Conference-Only	4-0	9	2.3	2-3	.667	0-0	.000	0-0	.000	0-1	1	0.3	3	0	0	2	0	0	4-1.0
Team										54-57	111					4			
Conference-Only										28-26	54					4			
Total	31	6250		676-1773	.381	161-520	.310	462-636	.726	338-839	1177	38.0	522	13	338	486	138	191	1975-63.7
Conference-Only	16	3250		375-919	.408	84-251	.335	262-355	.738	174-439	613	38.3	274	8	179	238	63	114	1096-68.5
Opponents	31	6250		697-1897	.367	164-541	.303	433-598	.724	434-829	1263	40.7	558	11	356	466	101	223	1991-64.2
Conference-Only	16	3250		349-961	.363	72-275	.262	228-324	.704	213-410	623	38.9	297	8	168	245	50	105	998-62.4

Score By Periods	1 st	2nd	10T	2OT	Total
UTSA	924	1032	8	11	1975
Opponents	916	1066	8	1	1991



Team Comp	arison	
-	UTSA	Opponents
Scoring	1975	1991
Points per game	63.7	64.2
Scoring margin	-0.5	-
Field goals-att	676-1773	697-1897
Field goal pct	.381	.367
3-Point FG-att	161-520	164-541
3-point FG pct	.310	.303
3-point FG made per game	5.2	5.3
Free throws-att	462-636	433-598
Free throw pct	.726	.724
Free-throws made per game	14.9	14.0
Rebounds	11 <i>77</i>	1263
Rebounds per game	38.0	40.7
Rebounding margin	-2.8	-
Assists	338	356
Assists per game	10.9	11.5
Turnovers	486	466
Turnovers per game	15.7	15.0
Turnover margin	-0.6	-
Assist/turnover ratio	0.7	0.8
Steals	191	223
Steals per game	6.2	7.2
Blocks	138	101
Blocks per game	4.5	3.3
Attendance	15,606	21,335
Home games-Avg/Game	16-975	12-1,553
Neutral site-Avg/Game	-	3-901

Team Game Highs

Points -- 93, at A&M-Corpus Christi (02/23/11)

FGs made -- 33, vs. Huston-Tillotson (11/14/10)

FG attempts -- 69, vs. Huston-Tillotson (11/14/10)

FG pct. -- .587 (27-of-46), vs. Sam Houston State (01/29/11)

3-pt. FGs made -- 9, vs. A&M-Corpus Christi (01/12/11),

at Houston (12/07/10), vs. Tulsa (11/26/10)

3-pt. FG attempts -- 32, vs. TCU (11/19/10)

3-pt. FG pct. -- .600 (9-of-15), vs. Tulsa (11/26/10)

FTs made -- 30, vs. Tulsa (11/26/10)

FT attempts -- 45, vs. Tulsa (11/26/10)

FT pct. -- .909 (10-of-11), vs. Drexel (12/30/10)

Rebounds -- 63, vs. Huston-Tillotson (11/14/10)

Assists -- 22, vs. Huston-Tillotson (11/14/10)

Steals -- 11, vs. UT Arlington (03/05/11)

Blocks -- 12, vs. Huston-Tillotson (11/14/10)

Turnovers -- 26, vs. Nicholls (02/19/11)

Fouls -- 23, vs. Davidson (11/27/10)

Individual Game Highs

Points -- 33, by Ashleigh Franklin vs. Sam Houston State (03/08/11)

FGs made -- 8, by Ashleigh Franklin vs. Sam Houston State

(03/08/11); Alysse Daivs vs UT Arlington (03/05/11); Amber Gregg

vs. Our Lady of the Lake (11/12/10)

FG attempts -- 18, by Ashleigh Franklin vs. Sam Houston State (03/08/11); Amber Gregg at Houston (12/07/10); Alysse Davis vs. TCU (11/19/10)

FG pct. -- 1.000 (5-of-5), by Corrie Forcier vs. Huston-Tillotson (11/14/10)

3-pt. FGs made -- 6, by Alysse Davis vs. UT Arlington (03/05/11)

3-pt. FG attempts -- 14, by Alysse Davis vs. TCU (11/19/10)

3-pt. FG pct. -- 1.000 (3-of-3), by Ashley Gardner at Lamar (02/05/11)

FTs made -- 17, by Amber Gregg vs. Texas State (02/26/11)

FT attempts -- 20, by Amber Gregg vs. Texas State (02/26/11)

FT pct. -- 1.000 (8-of-8), by Ashleigh Franklin at Texas State (01/22/11)

Rebounds -- 19, by Ashleigh Franklin at Sam Houston State (01/08/11)

Assists -- 9, by Jermini Malone vs. Our Lady of the Lake (11/12/10)

Steals -- 4, by Ashley Gardner at UT Arlington (02/02/11); Ashley

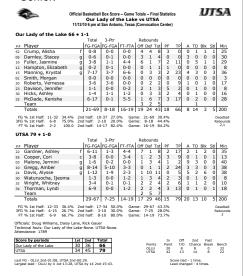
Gardner at Stephen F. Austin (01/15/11)

Blocks -- 8, by Alysse Davis vs. Huston-Tillotson (11/14/10)

2010-11 Game-by-Game Capsules

Game 1
Our Lady of the Lake 66
UTSA 76
Nov. 12, 2010
Convocation Center

SAN ANTONIO — Senior Amber Gregg scored 24 points and junior Ashley Gardner added 17 and grabbed eight rebounds, as UTSA opened the season with a 79-66 win against Our Lady of the Lake on Friday night at the Convocation Center.



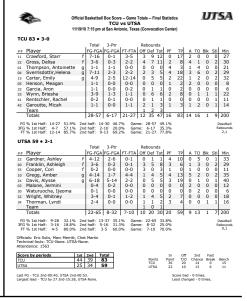
Game 2
Huston-Tillotson 47
UTSA 87
Nov. 14, 2010
Convocation Center

SAN ANTONIO — Behind a double-double from senior Alysse Davis and a game-high 16 points from junior Ashley Gardner, the UTSA women's basketball team improved to 2-0 on the season with a 87-47 win against Huston-Tillotson on Sunday at the Convocation Center.

			ton-Till San Anto				Center)						
Hu	ston-Tillotson 47 • 0-3												
	Plaver	Total	3-Ptr			ounds	PF	TP		то		Stil	Min
**		4-19	n-2	0-0		6 8		8	A	3	O DIK	Sti 2	37
35		0-2	0-2	0-0	2	1 3	2	0	0	0	0	1	14
03	Jones, Brittney a	3-14	1-4	6-6	1	7 8	4	13	1	6	1	1	37
0.5	Taylor, April q	2-10	0-0	0-0	1	0 1	0	4	1	3	0	1	29
25	Williams, Kevetta g	3-12	2-5	1-2	1	2 3	1	9	1	1	0	2	31
21	Smith, Brianna	2-4	0-0	0-0	1	1 2	2	4	0	2	0	1	23
22	Thomas, Shaniqua	0-2	0-0	0-0	2	0 2	1	0	0	1	0	ô	23
23	Moore, Janequa	3-14	1-3	2-2	1	1 2	4	9	0	0	1	0	20
	Team	- 14			4	3 7	-	_	-		-	_	
	Totals	17-77	4-14	9-10	15 2	21 36	16	47	4	16	2	8	200
FT			3-Ptr		ne: 4- ne: 9-	10 90	8.6% 0.0%					R	ebound 1
	Plaver		3-Ptr FG-FGA	let-eta		ounds	PF	TP	А	то	BIL	Stil	Min
22	Gardner, Ashley f	6-10	0-1	4-5	2	7 9	1	16	2	-5	2	0	40
55	Cooper, Cori c	4-8	0-0	0-0	1	4 5	1	8	0	4	ő	o	16
03	Malone, Jermini g	0-6	0-2	3-4	l o	3 3	1	3	6	1	2	ő	32
		2-8	1-5						7				25
	Gregg, Amber g			0-0	0	6 6	0	5		3	0	0	
10	Gregg, Amber g Davis, Alysse g	6-10	3-6	0-0	2 1	12 14	1	15	3	1	8	1	30
10 24 30	Davis, Alysse g Waturuocha, Ijeoma	6-10 3-5	3-6 0-0	0-0 2-8	6	12 14	1 2	15 8	3	1	8	1	22
10 24 30 32	Davis, Alysse g Waturuocha, Ijeoma Wright, Whitney	6-10 3-5 3-5	3-6 0-0 1-2	0-0 2-8 1-2	6 2	12 14 3 9 3 5	2 4	15 8 8	1 1	1 3 0	0	1 0 1	22
10 24 30 32 34	Davis, Alysse g Waturuocha, Ijeoma Wright, Whitney Thorman, Lyndi	6-10 3-5 3-5 4-12	3-6 0-0 1-2 0-1	0-0 2-8 1-2 6-6	6 2 3	12 14 3 9 3 5 2 5	1 2 4 1	15 8 8 14	1 1 1	1 3 0 3	0 0	1 0 1	22 9 16
10 24 30 32 34 42	Davis, Alysse g Waturuocha, Ijeoma Wright, Whitney Thorman, Lyndi Forcier, Corrie	6-10 3-5 3-5	3-6 0-0 1-2	0-0 2-8 1-2	6 2 3 2	12 14 3 9 3 5 2 5 3 5	2 4	15 8 8	1 1	1 3 0	0	1 0 1	22
10 24 30 32 34	Davis, Alysse g Waturuocha, Ijeoma Wright, Whitney Thorman, Lyndi	6-10 3-5 3-5 4-12	3-6 0-0 1-2 0-1 0-0	0-0 2-8 1-2 6-6	6 2 3 2	12 14 3 9 3 5 2 5	1 2 4 1 0	15 8 8 14	3 1 1 1	1 3 0 3 0	0 0	1 0 1	22 9 16 10
10 24 30 32 34 42 FG 3FG FT	Davis, Alysse 9 Waturuocha, Ijeoma Wright, Whitney Thorman, Lyndi Forcier, Corrie Team Totals % Ist Half: 16-36 44.4% 2nc % Ist Half: 3-11 27.3% 2nc % Ist Half: 4-8 50.0% 2nc half: Dock Sidk, Connie Panock, K	6-10 3-5 3-5 4-12 5-5 33-69 half: 17 half: 2 half: 12	3-6 0-0 1-2 0-1 0-0 5-17 7-33 51.5 6- 33.5 1-17 70.6	0-0 2-8 1-2 6-6 0-0 16-25	2 1 6 2 3 2 0 18 4 ne: 33	12 14 3 9 3 5 2 5 3 5 2 2 15 63	1 2 4 1 0	15 8 8 14 10	3 1 1 1	1 3 0 3 0	0 0 0	1 1 1 4	22 9 16 10
10 24 30 32 34 42 FG 3FG FT Offic Atte	Davis, Alysse 9 Waturuocha, Ijeoma Wright, Whitney Thorman, Lyndi Forcier, Corrie Team Totals % 1st Half: 16-36 44.4% 20-38 20-38 1st Half: 3-11 22.3% 20-38 1st Half: 3-11 22.3% 20-38 1st Half: 3-11 22.3% 20-38 1st Half: 48 50.0% 20-38 1st Half: 3-11 20-38 20-38 1st Half: 3-11 20-38 20-38 20-38 1st Half: 3-11 20-38	6-10 3-5 3-5 4-12 5-5 33-69 1 half: 17 1 half: 2 1 half: 12 eith Hays a. UTSA-N	3-6 0-0 1-2 0-1 0-0 5-17 7-33 51.5 6 33.3 1-17 70.6	0-0 2-8 1-2 6-6 0-0 16-25	2 1 6 2 3 2 0 18 4 ne: 33	12 14 3 9 3 5 2 5 3 5 2 2 15 63	1 2 4 1 0 11 7.8% 0.4% 1.0%	15 8 8 14 10 87	3 1 1 1 1 22	1 3 0 3 0	8 0 0 0 0	1 0 1 1 1 1	22 9 16 10 200 Deadball
10 24 30 32 34 42 FG 3FG FT Office Fech Atte	Davis, Alysse g Waturuocha, Ijeoma Wright, Whitney Thorman, Lyndi Forcier, Corrie Team Totals Wist Half: 16-36 44.4% 2n. % 1st Half: 3-11 27.3% 2n. % 1st Half: 48 50.0% 2n. Lals: Dock Sisk, Connie Panock, K mical foul: Huston-Tillotton-Non ndance: 664	6-10 3-5 3-5 4-12 5-5 33-69 33-69 3 half: 12 6 half: 12 eith Hays 5. UTSA-N	3-6 0-0 1-2 0-1 0-0 5-17 7-33 51.5 6-6 33.3 8-17 70.6	0-0 2-8 1-2 6-6 0-0 16-25	2 1 6 2 3 2 0 18 4 me: 33 me: 5 me: 16	12 14 3 9 3 5 2 5 3 5 2 2 15 63 -69 47 -25 64	1 2 4 1 0 11 7.8% 0.4% 1.0%	15 8 8 14 10 87	3 1 1 1 1 1 22	1 3 0 3 0	8 0 0 0 0	1 0 1 1 1 1 1 1 R	22 9 16 10 200 Deadball sebound:
10 24 30 32 34 42 FG 3FG FT Office Facth	Davis, Alysse g Waturuocha, Ijeoma Wright, Whitney Thorman, Lyndi Forcier, Corrie Team Totals 11, 15-36 44, 4%, 77, 78, 18 Half: 14-8 50, 0% 2 nd Laise Dock Side, Comile Panack, knickal fluid: Huston-Tillotson-Nonadance: 664 knicks with the control of the contr	6-10 3-5 3-5 3-5 4-12 5-5 33-69 8 half: 17 8 half: 12 10 half	3-6 0-0 1-2 0-1 0-0 5-17 7-33 51.5 6-6 33.3 6-17 70.6	0-0 2-8 1-2 6-6 0-0 16-25	2 1 6 2 3 2 0 18 4 ne: 33 ne: 5 ne: 16	12 14 3 9 3 5 2 5 3 5 2 2 15 63 -69 47 -25 64	1 2 4 1 0 11 2.8% 0.4% 6.0%	15 8 8 14 10 87	3 1 1 1 1 1 1 22	1 3 0 3 0 20	8 0 0 0 0	1 0 1 1 1 1 1 1 R	22 9 16 10 200 200 Deadball sebound: 6
10 24 30 32 34 42 FG 3FG FT Office Fech Atte	Davis, Alysse g Waturuocha, Ijeoma Wright, Whitney Thorman, Lyndi Forcier, Corrie Team Totals 11, 15-36 44, 4%, 77, 78, 18 Half: 14-8 50, 0% 2 nd Laise Dock Side, Comile Panack, knickal fluid: Huston-Tillotson-Nonadance: 664 knicks with the control of the contr	6-10 3-5 3-5 3-5 4-12 5-5 33-69 6 half: 17 6 half: 12 eith Hays a. UTSA-N	3-6 0-0 1-2 0-1 0-0 5-17 7-33 51.5 6-6 33.3 8-17 70.6	0-0 2-8 1-2 6-6 0-0 16-25	2 1 6 2 3 2 0 18 4 ne: 33 ne: 5 ne: 16	12 14 3 9 3 5 2 5 3 5 2 2 15 63 -69 47 17 29 -25 64	1 2 4 1 0 11 7.8% 0.4% 1.0%	15 8 8 14 10 87	3 1 1 1 1 1 1 22	1 3 0 3 0 20	8 0 0 0 0	1 0 1 1 1 1 1 1 R	22 9 16 10 200 Deadball sebound 6

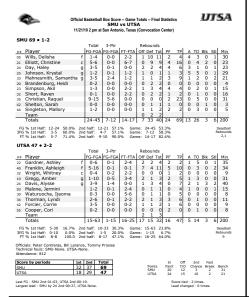
Game 3 No. 23 TCU 83 UTSA 59 Nov. 19, 2010 Convocation Center

SAN ANTONIO — Emily Carter scored a game-high 22 points to lead No. 23 TCU to a 83-59 win against the UTSA women's basketball team on Friday night at the Convocation Center.



Game 4 SMU 69 UTSA 47 Nov. 21, 2010 Convocation Center

SAN ANTONIO — Senior Ashleigh Franklin recorded her first double-double of the season, but SMU used a 15-2 run midway through the first half en route to a 69-47 victory on Sunday afternoon at the Convocation Center.



Game 7 UTSA 43 Texas Tech 83 Dec. 1, 2010 United Spirit Arena

LUBBOCK — Texas Tech used a 15-2 run midway through the first half to erase an early deficit and the Lady Raiders cruised to an 83-43 win against UTSA on Wednesday night at United Spirit Arena.

01	-	U	Box Scor ITSA vs at Lubboc	Texas	Tec	h			cs			U	T	5.A
UTSA 43 • 3-4														
## Plaver		Total	3-Ptr FG-FGA	ler er.		boun		PF	TP	Δ.	то	Blk	Stl	Min
22 Gardner, Ashlev	f	2-11	0-3	5-7	1	Der 5	6	2	9	3 3	5	O O	Sti 1	36
	f	0-0	0-3	0-0	0	0	0	1	0	0	1	1	0	36 7
34 Thorman, Lyndi	f	2-16	0-0	2-2	1	6	7	4	6	0	1	0	1	35
Franklin, Ashleigh Gregg, Amber		3-10	2-5	0-0	2	2	4	2	8	3	4	0	0	35
10 Gregg, Amber 24 Davis, Alysse	9	2-7	2-5	0-0	1	5	6	2	6	0	1	3	1	32
Malone, Jermini	9	3-8	1-3	0-0	1	1	2	1	7	4	1	0	2	22
30 Waturuocha, Ijeoma		0-1	0-0	0-0	0	2	2	0	ó	0	0	0	0	10
32 Wright, Whitney		3-5	1-1	0-0	1	1	2	3	7	0	1	1	0	12
42 Forcier, Corrie		0-2	0-0	0-0	0	0	0	0	ó	0	0	0	0	3
ss Cooper, Cori		0-2	0-0	0-0	0	0	0	4	0	0	1	0	0	8
Team		0.2	"	0.0	4	2	6		- 3	,	•	0	J	
Totals		15-62	6-18	7-9	11	24	35	19	43	10	15	5	5	200
FT % 1st Half: 4-5 80.0% Texas Tech 83 • 8-0		t half: 3	-4 75.0		Re	boun	ds	.8%						
## Player		FG-FGA	FG-FGA	FT-FTA	Off	Def	Tot	PF	TP	A	то	Blk	Stl	
1 Barncastle, Jordan	f	3-11	1-3	2-4	3	3	6	0	9	1	0	0	3	20
14 Wickett, Teena	f	2-8	1-2	1-2	3	5	8	0	6	3	2	0	0	20
20 Mallard, Kierra	C	5-11	0-0	2-2	4	6	10	1	12	4	1	4	2	25
15 Morris, Casey	9	2-8	2-6	4-4	1	5	6	1	10	2	0	0	1	27
23 Smalls, Monique	9	1-3	0-0	0-0	0	2	2	2	2	7	1	0	0	24
oo Brown, Chynna		2-5	0-0	2-2	2	4	6	0	6	1	0	0	0	16
3 Ashton, Marissa		1-4	0-0	0-0	3	2	5	0	2	0	0	0	0	7
s Hyde, Christine		3-3	0-0	0-2	2	2	4	0	6	0	2	0	0	13
4 Brown, Antiesha		2-2	0-0	0-0	0	1	1	1	8	0	0	0	0	6
24 Bokenkamp, Mary			0-0	0-0	0	0	0	1	8	0	0	0	0	9
31 Schneider, Haley 33 Nobles, Shauntal		0-1 2-4	0-0	2-2	2	1	3	1	6	0	1	3	0	8
41 Baker, Kelsi		3-8	0-0	6-7	4	1	5	1	12	0	0	0	1	16
12 Walker, Keisi		0-0	0-0	0-0	0	1	1	0	0	0	0	0	0	5
Team		0-0	0.0	0.0	0	2	2	0	- 0		1	0	0	,
Totals		29-72	6-13	19-25	24	36	60	8	83	18	10	7	7	200
FG % 1st Half: 13-38 34.2% 3FG % 1st Half: 3-7 42.9% FT % 1st Half: 11-15 73.3% Officials: Cameron Inouye, Doug rechnical fouls: UTSA-None. Tex strendance: 6457	2n 2n Knig	i half: 3 i half: 8 ht, Esrael ch-None.		1% Gar	ne:	29-72 6-13 19-25	46	.2%	0		2nd	R	P	Deadball sebounds 1
UTSA	1st 15		13			Point		Paint	- T/	o c	hance	a Br	aak	Bench
Texas Tech	40		33			UTS		12	- 4		7		В	14
Last FG - UTSA 2nd-00:29, TTU 2nd Largest lead - UTSA by 4 1st-14:15.	-00:4	5.				TTÚ		s	core t	ied - 3		16.		44

Game 5 Tulsa 67 UTSA 87 Nov. 26, 2010 Convocation Center

SAN ANTONIO — Senior Amber Gregg led five players in double-figures with 20 points and the UTSA women's basketball improved to 2-3 on the season with a 87-67 win against Tulsa in day one action of the UTSA Thanksgiving Classic on Friday night at the Convocation Center.

::			Tulsa at San Ant	vs UTS	SA.	- Fina						U	I	5 <i>A</i>
::		7.03 piii	at Sall Milt	onio, rexa	is (CUI	iivocai	1011	Cente	''					
	sa 67 • 1-2	Total	3-Ptr			hound								
	Player		FG-FGA					PF	TP	A	TO		Sti	Min
	Deware, Virginia f	1-9	0-4	0-0	1	5	6	1	2	0	0	0	0	21
	Scott, Chanice f Mcdaniel, Loren f	2-9	0-4	5-6 0-0	4	3	7	5	9	1	4	1	0	23
		1-8		3-4	1	4	5			0	1	0		26
	Beer, Tatum g	8-17	1-6	3-4	2	2	4	3	23	2	3	0	3	34
	Mayberry, Taleya g	0-0	0-0	0-0	0	0	0	1	0	0	0	0	0	34
	Hooker, Taylor Lewis, Denise	0-0	0-0	0-0	0	1	1	1	0	1	2	0	0	6
	Mason, Amanda	5-7	0-0	4-6	4	3	7	4	14	1	1	1	2	22
	Green, Tiavra	0-1	0-1	0-0	0	0	ó	0	0	1	0	0	0	1
	Kermis, Jermaine	0-0	0-0	0-0	0	1	1	2	0	1	1	0	0	13
	Mcquin, Jessica	1-1	0-0	0-0	0	0	0	1	2	0	0	0	1	5
	Vaughan, Kara	2-10	1-4	2-2	4	1	5	4	7	0	2	0	1	23
	Team	2-10	1-4	2-2	3	0	3	4	- /	- 0	- 2	0	- 1	23
	Totals	22-70	6-23	17-21	21			29	67	8	19	2	12	200
	pl	Total	3-Ptr	I ET-ETA		oound								
	Player Thorman, Lyndi f	FG-FGA 0-3	0-0	1-2	2	Def I	ot 4	PF 2	TP 1	A 0	TO 2		Sti	Min
	Thorman, Lyndi f Franklin, Ashleigh f	2-6	0-0	5-9										
							4					0	1	10
10					2	2	4	2	9	1	3	1	0	20
	Gregg, Amber g	4-7	3-5	9-11	0	2	2	2	9 20	1	3	1	0	20 33
22	Gardner, Ashley g	4-4	2-2	9-11 5-7	0	2	5	2 2 3	9 20 15	1 1 2	3 1 5	0	0	20 33 37
22 24	Gardner, Ashley g Davis, Alysse q	4-4 4-10		9-11	0	2	2	2	9 20	1	3	1	0	20 33
22 24 03	Gardner, Ashley g Davis, Alysse q Malone, Jermini	4-4 4-10 4-6	2-2 3-5	9-11 5-7 0-0 2-3	0 1 2 0	2 4 9 1 4	2 5 11 4	2 2 3 1	9 20 15 11 11	1 1 2 1 8	3 1 5 0 3	1 0 1 2 0	0 0 2 0	20 33 37 31 33
22 24 03 30	Gardner, Ashley g Davis, Alysse q Malone, Jermini Waturuocha, Ijeoma	4-4 4-10	2-2 3-5 1-1	9-11 5-7 0-0	1 2	2 4 9 1	2 5	2 2 3 1 1 0	9 20 15 11 11	1 2 1	3 1 5 0	1 0 1 2	0 0 0 2 0	20 33 37 31
22 24 03 30 32	Gardner, Ashley g Davis, Alysse q Malone, Jermini	4-4 4-10 4-6 0-0	2-2 3-5 1-1 0-0	9-11 5-7 0-0 2-3 1-2	0 1 2 0 0	2 4 9 4 0	2 5 11 4 0	2 2 3 1	9 20 15 11 11	1 1 2 1 8 0	3 1 5 0 3 0	1 0 1 2 0	0 0 2 0	20 33 37 31 33 3
22 24 03 30 32 42	Gardner, Ashley g Davis, Alysse q Malone, Jermini Waturuocha, Ijeoma Wright, Whitney	4-4 4-10 4-6 0-0 1-5	2-2 3-5 1-1 0-0 0-0	9-11 5-7 0-0 2-3 1-2 6-8	0 1 2 0 0 2	2 4 9 4 0 2	2 5 11 4 0 4 1	2 3 1 1 0 3	9 20 15 11 11 1 8	1 1 2 1 8 0 0	3 1 5 0 3 0 4	1 0 1 2 0 0	0 0 0 2 0 1 1	20 33 37 31 33 3 15
22 24 03 30 32 42 55	Gardner, Ashley g Davis, Alysse q Malone, Jermini Waturuocha, Ijeoma Wright, Whitney Forcier, Corrie	4-4 4-10 4-6 0-0 1-5 0-2	2-2 3-5 1-1 0-0 0-0 0-0	9-11 5-7 0-0 2-3 1-2 6-8 0-0	0 1 2 0 0 2 1	2 4 9 1 4 0 2 0 0	2 5 11 4 0 4 1 1	2 2 3 1 1 0 3 1 2	9 20 15 11 11 1 8 0	1 1 2 1 8 0 0	3 5 0 3 0 4 0	1 0 1 2 0 0 0	0 0 2 0 1 1 0	20 33 37 31 33 3 15 3 15
22	Gardner, Ashley g	4-4	2-2	9-11 5-7	0	2	5	2 2 3	9 20 15	1 1 2	3 1 5	0	0	20 33 37
22 24 03 30 32	Gardner, Ashley g Davis, Alysse q Malone, Jermini Waturuocha, Ijeoma Wright, Whitney	4-4 4-10 4-6 0-0 1-5	2-2 3-5 1-1 0-0 0-0	9-11 5-7 0-0 2-3 1-2 6-8	0 1 2 0 0 2	2 4 9 4 0 2	2 5 11 4 0 4	2 3 1 1 0 3	9 20 15 11 11 1 8	1 1 2 1 8 0 0	3 1 5 0 3 0 4	1 0 1 2 0 0	0 0 0 2 0 1 1	20 33 37 31 33 3 15
22 24 03 30 32 42 55	Gardner, Ashley g Davis, Alysse q Malone, Jermini Waturuocha, Ijeoma Wright, Whitney Forcier, Corrie Cooper, Cori	4-4 4-10 4-6 0-0 1-5 0-2	2-2 3-5 1-1 0-0 0-0 0-0	9-11 5-7 0-0 2-3 1-2 6-8 0-0	0 1 2 0 0 2 1	2 4 9 1 4 0 2 0	2 5 11 4 0 4 1	2 2 3 1 1 0 3	9 20 15 11 11 1 8 0	1 1 2 1 8 0 0	3 5 0 3 0 4 0	1 0 1 2 0 0 0	0 0 0 2 0 1 1	20 33 37 31 33 3 15
22 24 03 30 32 42 55	Gardner, Ashley g Davis, Alysse q Malone, Jermini Waturuocha, Ijeoma Wright, Whitney Forcier, Corrie Cooper, Cori Team	4-4 4-10 4-6 0-0 1-5 0-2 5-7	2-2 3-5 1-1 0-0 0-0 0-0	9-11 5-7 0-0 2-3 1-2 6-8 0-0 1-3	0 1 2 0 0 2 1 1	2 4 9 1 4 0 2 0 0 0	2 5 11 4 0 4 1 1	2 2 3 1 1 0 3 1 2	9 20 15 11 11 1 8 0 11	1 1 2 1 8 0 0 0	3 5 0 3 0 4 0	1 0 1 2 0 0 0 0	0 0 2 0 1 1 0	20 33 37 31 33 3 15 3 15
22 24 03 30 32 42 55	Gardner, Ashley g Davis, Alysse q Malone, Jermini Waturuocha, Jieoma Wright, Whitney Forcier, Corrie Cooper, Cori Team Totals	4-4 4-10 4-6 0-0 1-5 0-2 5-7	2-2 3-5 1-1 0-0 0-0 0-0 0-0	9-11 5-7 0-0 2-3 1-2 6-8 0-0 1-3	0 1 2 0 0 2 1 1 1	2 4 9 1 4 0 2 0 0 1 26	2 5 11 4 0 4 1 1 2	2 2 3 1 1 0 3 1 2	9 20 15 11 11 1 8 0	1 1 2 1 8 0 0 0	3 5 0 3 0 4 0	1 0 1 2 0 0 0	0 0 0 2 0 1 1 0 0	20 33 37 31 33 3 15 3 15
22 24 03 30 32 42 55 FG 3FG FT Offici	Gardner, Ashley g Davis, Alysse q Malone, Jermini Waturuocha, Ijeoma Wright, Whitney Forcier, Corrie Cooper, Cori Team Totals % 1st Half: 11-26 42.3% 2nx % 1st Half: 4-10 40.0% 2nx % 1st Half: 4-10 40.0% 2nx	4-4 4-10 4-6 0-0 1-5 0-2 5-7 24-50 d half: 1 d half: 1 d half: 1 d half: 1 d half: 1	2-2 3-5 1-1 0-0 0-0 0-0 0-0 0-0 9-15 3-24 54.2 5-5 100 5-26 61.5	9-11 5-7 0-0 2-3 1-2 6-8 0-0 1-3 30-45	0 1 2 0 0 2 1 1 1 12	2 4 9 1 4 0 2 0 0 1 26 3	2 5 11 4 0 4 1 1 2 38	2 2 3 1 1 0 3 1 2	9 20 15 11 11 1 8 0 11	1 1 2 1 8 0 0 0	3 5 0 3 0 4 0	1 0 1 2 0 0 0 0	0 0 2 0 1 1 0 0	20 33 37 31 33 3 15 3 15
22 24 03 30 32 42 55 FG 3FG FT Offici Techh	Gardner, Ashley g Malone, Jermini Waturuocha, Jieona Wright, Whitney Goper, Cori Team Totals Wight, 4-10 40.9%, 20. % Lat Half. 4-10 40.9%, 20. % Lat Half. 4-10 40.9%, 20. als: Kerry Pierre, Daisy Lane, Tra- lais: Kerry Pierre, Daisy	4-4 4-10 4-6 0-0 1-5 0-2 5-7 24-50 d half: 19 d half: 19 d half: 19 d half: 19 d half: 19	2-2 3-5 1-1 0-0 0-0 0-0 0-0 9-15 3-24 54.2 5-5 100 5-26 61.9	9-11 5-7 0-0 2-3 1-2 6-8 0-0 1-3 30-45	0 1 2 0 0 2 1 1 1 12	2 4 9 1 4 0 2 0 0 1 26 3 24-50 9-15	2 5 11 4 0 4 1 1 2 38	2 2 3 1 1 0 3 1 2 17 0% 0% 7%	9 20 15 11 11 1 8 0 11	1 1 2 1 8 0 0 0 0 1	3 1 5 0 3 0 4 0 0	1 0 1 2 0 0 0 0 0	0 0 0 2 0 1 1 0 0	20 33 37 31 33 3 15 3 15 200
22 24 03 30 32 42 55 FG 3FG FT Offici Techn Atter	Gardiner, Ashley 9 Malone, Jermini Waturuocha, Jieona Widynk, Whitney Forcier, Corrie Cooper, Cori Team Totals % 1st Haif: 4-10 40.9% 2m kst Haif: 4-1	4-4 4-10 4-6 0-0 1-5 0-2 5-7 24-50 d half: 13 d half: 15 d half: 16 d half: 1	2-2 3-5 1-1 0-0 0-0 0-0 0-0 9-15 3-24 54.2 5-5 100 5-26 61.5	9-11 5-7 0-0 2-3 1-2 6-8 0-0 1-3 30-45	0 1 2 0 0 2 1 1 1 12	2 4 9 1 0 2 0 0 1 26 3 24-50 9-15 80-45	2 5 11 4 0 4 1 1 2 38 48. 60. 66.	2 2 3 1 1 0 3 1 2 17 0% 0% 7%	9 20 15 11 11 11 8 0 11	1 1 2 1 8 0 0 0 0 1	3 1 5 0 3 0 4 0 0 18	1 0 1 2 0 0 0 0 0 0 0	0 0 0 2 0 1 1 0 0	20 33 37 31 33 3 15 3 15 200 Deadball abound 6,2
22 24 03 30 32 42 55 FG 3FG FT Offici Techh	Gardiner, Ashley 0 Malone, Jermini Waturuocha, Jieoma Wright, Whitney Forcier, Corrie Forcier, Corrie Forcier, Corrie Totals % 12 May 1	4-4 4-10 4-6 0-0 1-5 0-2 5-7 24-50 d half: 1d d half: 1d d half: 1d svis Jones ne.	2-2 3-5 1-1 0-0 0-0 0-0 0-0 9-15 3-24 54.2 5-5 100 5-26 61.9	9-11 5-7 0-0 2-3 1-2 6-8 0-0 1-3 30-45	0 1 2 0 0 2 1 1 1 12	2 4 9 1 4 0 2 0 0 1 26 3 24-50 9-15	2 5 11 4 0 4 1 1 2 38 48. 60. 66.	2 2 3 1 1 0 3 1 2 17 0% 0% 7%	9 20 15 11 11 1 8 0 11	1 1 2 1 8 0 0 0 0 1	3 1 5 0 3 0 4 0 0	1 0 1 2 0 0 0 0 0 0 0 4	0 0 0 2 0 1 1 0 0	20 33 37 31 33 3 15 3 15 200

Game 8 UTSA 59 Houston 71 Dec. 7, 2010 Hofheinz Pavillion

HOUSTON — Senior Amber Gregg broke the UTSA's career 3-pointers record with four on Tuesday night at Houston, but it wasn't enough, as the Cougars handed the Roadrunners a 71-59 setback at Hofheinz Pavilion

-			UTSA V	e Game vs Hous on, Texas	ton									
JTSA 59 • 3-5														
		Total	3-Ptr			ooun								
# Player				FT-FTA					TP		TO			
o Franklin, Ashleigh	f	3-8	1-2	0-0	5	3	8	4	7	0	6	1	0	35
2 Wright, Whitney	С	1-2	0-0	1-2	0	0	0	2	3	0	0	0	0	7
o Gregg, Amber	9	6-18	4-10	2-2	1	4	5	1	18	2	2	0	1	40
2 Gardner, Ashley	9	1-4	0-0	0-0	0	0	0	3	2	1	3	0	1	14
4 Davis, Alysse	q	3-10	3-9	0-0	0	4	4	2	9	4	5	3	2	39
3 Malone, Jermini		3-8	1-2	2-2	1	8	9	2	9	6	2	0	0	27
Waturuocha, Ijeoma	_	1-1	0-0	0-0	0	1	1	1	2	1	0	0	0	8
4 Thorman, Lyndi		1-2	0-0	0-0	1	0	1	1	2	0	0	0	0	5 25
S Cooper, Cori	_	2-8	0-0	3-3	0	4	4	3	7	1	2	1	2	25
Team Totals	\rightarrow	21-61	9-23	8-9	9	27	36	19	50	15	20	5	-	200
BFG % 1st Half: 7-15 46.7%	2nd	half: 2	-28 35.7 -8 25.0 -7 100	7% Gar		9-23 8-9	39	.4% .1% .9%						Deadball sebound: 1
Houston 71 • 6-1														
		Total	3-Ptr		Rel	ooun	ds							
				FT-FTA					TP		TO			
s MASON, Brittany	f	2-11	1-3	1-2	2	2	4	3	6	0	2	1	2	31
MASON, Brittany TAYLOR, Courtney	f	2-11 10-16	1-3 1-3	1-2 3-4	2	2 10	4	3 2	6 24	0	2	1 2	2 5	31 37
MASON, Brittany ATAYLOR, Courtney MASON, Lesslee	f f f	2-11 10-16 4-10	1-3 1-3 0-0	1-2 3-4 0-1	2 4 3	2 10 6	4 14 9	3 2 3	6 24 8	0 3 0	2 5 2	2 2	2 5 2	31 37 34
MASON, Brittany ATAYLOR, Courtney MASON, Lesslee SCOTT, Brittney	f f f	2-11 10-16 4-10 3-12	1-3 1-3 0-0 0-3	1-2 3-4 0-1 0-0	2 4 3 1	2 10 6 5	4 14 9 6	3 2 3 2	6 24 8 6	0 3 0 4	2 5 2 0	1 2 2 1	2 5 2 0	31 37 34 38
MASON, Brittany TAYLOR, Courtney MASON, Lesslee SCOTT, Brittney LANDRY, Porsche	f f f	2-11 10-16 4-10 3-12 7-15	1-3 1-3 0-0 0-3 0-1	1-2 3-4 0-1 0-0 4-4	2 4 3 1	2 10 6 5 3	4 14 9 6 4	3 2 3 2 2	6 24 8 6 18	0 3 0 4 5	2 5 2 0 3	1 2 2 1	2 5 2 0 4	31 37 34 38 32
MASON, Brittany TAYLOR, Courtney MASON, Lesslee SCOTT, Brittney LANDRY, Porsche DYSON, Zalika	f f f	2-11 10-16 4-10 3-12 7-15 0-0	1-3 1-3 0-0 0-3 0-1 0-0	1-2 3-4 0-1 0-0 4-4 0-0	2 4 3 1 1 0	2 10 6 5 3 0	4 14 9 6 4 0	3 2 3 2 2 1	6 24 8 6 18	0 3 0 4 5	2 5 2 0 3 1	1 2 2 1 1	2 5 2 0 4 0	31 37 34 38 32 3
MASON, Brittany ATAYLOR, Courtney MASON, Lesslee SCOTT, Brittney LANDRY, Porsche DYSON, Zallka BUTTON, Roxana	f f f	2-11 10-16 4-10 3-12 7-15 0-0 2-5	1-3 1-3 0-0 0-3 0-1 0-0 1-2	1-2 3-4 0-1 0-0 4-4 0-0 2-2	2 4 3 1 1 0 0	2 10 6 5 3 0 4	4 14 9 6 4 0 4	3 2 3 2 2 1	6 24 8 6 18 0 7	0 3 0 4 5 0	2 5 2 0 3 1	1 2 2 1 1 0 0	2 5 2 0 4 0	31 37 34 38 32 3 17
MASON, Brittany TAYLOR, Courtney MASON, Lesslee SCOTT, Brittney LANDRY, Porsche DYSON, Zalika BUTTON, ROXANA SWOODS, Mae	f f f	2-11 10-16 4-10 3-12 7-15 0-0 2-5 0-0	1-3 1-3 0-0 0-3 0-1 0-0 1-2 0-0	1-2 3-4 0-1 0-0 4-4 0-0 2-2 0-0	2 4 3 1 1 0 0	2 10 6 5 3 0 4	4 14 9 6 4 0 4	3 2 3 2 2 1 1	6 24 8 6 18 0 7	0 3 0 4 5 0 1	2 5 2 0 3 1 0	1 2 2 1 1 0 0	2 5 2 0 4 0 1	31 37 34 38 32 3 17
MASON, Brittany ATAYLOR, Courtney ATAYLOR, Court	f f f	2-11 10-16 4-10 3-12 7-15 0-0 2-5	1-3 1-3 0-0 0-3 0-1 0-0 1-2	1-2 3-4 0-1 0-0 4-4 0-0 2-2	2 4 3 1 1 0 0 1	2 10 6 5 3 0 4 0	4 14 9 6 4 0 4 1	3 2 3 2 2 1	6 24 8 6 18 0 7	0 3 0 4 5 0	2 5 2 0 3 1	1 2 2 1 1 0 0	2 5 2 0 4 0	31 37 34 38 32 3 17
MASON, Brittany TAYLOR, Courtney MASON, Lesslee COTT, Brittney LANDRY, Porsche DYSON, Zalika BUTTON, Roxana WOODS, Mae MODS, Mae MODS, Mae	f f f	2-11 10-16 4-10 3-12 7-15 0-0 2-5 0-0 1-2	1-3 1-3 0-0 0-3 0-1 0-0 1-2 0-0 0-1	1-2 3-4 0-1 0-0 4-4 0-0 2-2 0-0 0-0	2 4 3 1 1 0 0 1 0 4	2 10 6 5 3 0 4 0 0	4 14 9 6 4 0 4 1 0 5	3 2 3 2 2 1 1 1 0	6 24 8 6 18 0 7 0 2	0 3 0 4 5 0 1	2 5 2 0 3 1 0 1	1 2 2 1 1 0 0 0	2 5 2 0 4 0 1 0	31 37 34 38 32 3 17 3 5
is MASON, Brittany 4 TAYLOR, Courtney 13 MASON, Lessiee 13 COTT, Brittney 10 LANDRY, Porsche 10 LANDRY, Porsche 10 LYSON, Zalika 12 BUITTON, Roxana 15 WOODS, Mae 10 JOHNSON, Jasmine Team Totals	f f g q	2-11 10-16 4-10 3-12 7-15 0-0 2-5 0-0 1-2	1-3 1-3 0-0 0-3 0-1 0-0 1-2 0-0 0-1	1-2 3-4 0-1 0-0 4-4 0-0 2-2 0-0 0-0	2 4 3 1 1 0 0 1 0 4	2 10 6 5 3 0 4 0 0 1	4 14 9 6 4 0 4 1 0 5	3 2 3 2 2 1 1 1 0	6 24 8 6 18 0 7 0 2	0 3 0 4 5 0 1	2 5 2 0 3 1 0	1 2 2 1 1 0 0	2 5 2 0 4 0 1 0 0	31 37 34 38 32 3 17 3 5
MASON, Brittany Taylor, Courtney MASON, Lesslee SCOTT, Brittney LANDRY, Porsche DYSON, Zalika BUTTON, Roxana Woods, Mae JOHNSON, Jasmine Team Totals F6 % 1st Half: 15-35 42.9%	f f g q	2-11 10-16 4-10 3-12 7-15 0-0 2-5 0-0 1-2 29-71 half: 14	1-3 1-3 0-0 0-3 0-1 0-0 1-2 0-0 0-1 3-13	1-2 3-4 0-1 0-0 4-4 0-0 2-2 0-0 0-0	2 4 3 1 1 0 0 1 0 4 16	2 10 6 5 3 0 4 0 0 1 31	4 14 9 6 4 0 4 1 0 5	3 2 3 2 2 1 1 1 0	6 24 8 6 18 0 7 0 2	0 3 0 4 5 0 1	2 5 2 0 3 1 0 1	1 2 2 1 1 0 0 0	2 5 2 0 4 0 1 0 0	31 37 34 38 32 3 17 3 5
\(\) MASON, Brittany \(\) ATA/LOR, Courtney \(\) MASON, Lesslee \(\) MASON, Lesslee \(\) SCOTT, Brittney \(\) LANDRY, Porsche \(\) DYSON, Zallika \(\) DYSON, Zallika \(\) UDYSON, Zallika \(\) UDYSON, Jasmine \(\) Team \(\) Totals \(\) Tota	f f g q	2-11 10-16 4-10 3-12 7-15 0-0 2-5 0-0 1-2 29-71 half: 14 half: 1	1-3 1-3 0-0 0-3 0-1 0-0 1-2 0-0 0-1	1-2 3-4 0-1 0-0 4-4 0-0 2-2 0-0 0-0	2 4 3 1 1 0 0 1 0 4	2 10 6 5 3 0 4 0 0 1 31	4 14 9 6 4 0 4 1 0 5 47	3 2 3 2 2 1 1 1 0	6 24 8 6 18 0 7 0 2	0 3 0 4 5 0 1	2 5 2 0 3 1 0 1	1 2 2 1 1 0 0 0	2 5 2 0 4 0 1 0 0	31 37 34 38 32 3 17 3 5
MASON, Brittany	f f f g q 2nd 2nd 2nd	2-11 10-16 4-10 3-12 7-15 0-0 2-5 0-0 1-2 29-71 half: 14 half: 1 half: 6	1-3 1-3 0-0 0-3 0-1 0-0 1-2 0-0 0-1 3-13 -36 38.9 -6 16.7 -8 75.0	1-2 3-4 0-1 0-0 4-4 0-0 2-2 0-0 0-0	2 4 3 1 1 0 0 1 0 4 16	2 10 6 5 3 0 4 0 0 1 31	4 14 9 6 4 0 4 1 0 5 47	3 2 3 2 2 1 1 1 0	6 24 8 6 18 0 7 0 2	0 3 0 4 5 0 1	2 5 2 0 3 1 0 1	1 2 2 1 1 0 0 0	2 5 2 0 4 0 1 0 0	31 37 34 38 32 3 17 3 5
MASON, Brittany	f f f g q 2nd 2nd 2nd 2nd 2nd 2nd	2-11 10-16 4-10 3-12 7-15 0-0 2-5 0-0 1-2 29-71 half: 14 half: 6	1-3 1-3 0-0 0-3 0-1 0-0 1-2 0-0 0-1 3-13 -36 38.9 -6 16.7 -8 75.0	1-2 3-4 0-1 0-0 4-4 0-0 2-2 0-0 0-0	2 4 3 1 1 0 0 1 0 4 16	2 10 6 5 3 0 4 0 0 1 31	4 14 9 6 4 0 4 1 0 5 47	3 2 3 2 2 1 1 1 0	6 24 8 6 18 0 7 0 2	0 3 0 4 5 0 1	2 5 2 0 3 1 0 1	1 2 2 1 1 0 0 0	2 5 2 0 4 0 1 0 0	31 37 34 38 32 3 17 3 5
MASON, Brittany	f f f g q 2nd 2nd 2nd 2nd 2nd 2nd	2-11 10-16 4-10 3-12 7-15 0-0 2-5 0-0 1-2 29-71 half: 14 half: 6	1-3 1-3 0-0 0-3 0-1 0-0 1-2 0-0 0-1 3-13 -36 38.9 -6 16.7 -8 75.0	1-2 3-4 0-1 0-0 4-4 0-0 2-2 0-0 0-0	2 4 3 1 1 0 0 1 0 4 16	2 10 6 5 3 0 4 0 0 1 31	4 14 9 6 4 0 4 1 0 5 47	3 2 3 2 2 1 1 1 0	6 24 8 6 18 0 7 0 2	0 3 0 4 5 0 1	2 5 2 0 3 1 0 1	1 2 2 1 1 0 0 0	2 5 2 0 4 0 1 0 0	31 37 34 38 32 3 17 3 5
IS MASON, Brittany 3 MASON, Lesslee 1 SCOTT, Brittney 1 SCOTT, Brittney 1 LANDRY, Porsche 1 DYSON, Zalika 1 DYSON, Zalika 1 DYSON, Zalika 1 DOHNSON, Jasmine Team Totals 6 % 1st Haif: 15-35 4.9% 16% % 1st Haif: 45-80.0% 1 Haif: 15-80.0% 1 Haif: 15-80.	f f f g q 2nd 2nd 2nd 2nd 2nd 2nd	2-11 10-16 4-10 3-12 7-15 0-0 2-5 0-0 1-2 29-71 half: 14 half: 6 Britton S	1-3 1-3 0-0 0-3 0-1 0-0 1-2 0-0 0-1 3-13 -36 38.9 -6 16.7 -8 75.0	1-2 3-4 0-1 0-0 4-4 0-0 2-2 0-0 0-0	2 4 3 1 1 0 0 1 0 4 16	2 10 6 5 3 0 4 0 0 1 31	4 14 9 6 4 0 4 1 0 5 47	3 2 3 2 1 1 0 15 .8% .1%	6 24 8 6 18 0 7 0 2	0 3 0 4 5 0 1 0 0	2 5 2 0 3 1 0 1 0	1 2 2 1 1 0 0 0 0 0	2 5 2 0 4 0 1 0 0 1	31 37 34 38 32 3 17 3 5
IS MASON, Brittany 4 TAYLOR, Courtney 3 MASON, Lesslee 5 COTT, Brittney 6 LANDNY, Forsche 6 LANDNY, Forsche 6 LANDNY, Forsche 7 LANDNY, Brosche 6 LANDNY, Brosche 7 LANDNY, Brosche 8 WOODS, Mae 1 JOHNSON, Jasmine Team Totalis 7 Cotalis 7 C	f f f g q 2nd 2nd 2nd 2nd 2nd sey, ton-l	2-11 10-16 4-10 3-12 7-15 0-0 2-5 0-0 1-2 29-71 half: 14 half: 1 half: 6 Britton S None.	1-3 1-3 0-0 0-3 0-1 0-0 1-2 0-0 0-1 3-13 -36 38.9 -6 16.7 -8 75.0 sherry	1-2 3-4 0-1 0-0 4-4 0-0 2-2 0-0 0-0	2 4 3 1 1 0 0 1 0 4 16	2 10 6 5 3 0 4 0 0 1 31 31 3-13 3-13	4 14 9 6 4 0 4 1 0 5 47 40 23 76	3 2 3 2 2 1 1 0 15 .8% .1% .9%	6 24 8 6 18 0 7 0 2 71	0 3 0 4 5 0 1 1 0 0	2 5 2 0 3 1 0 1 0	1 2 2 1 1 0 0 0 0 7	2 5 2 0 4 0 1 0 0 1 1 4	31 37 34 38 32 3 17 3 5 200 Deadball
IS MASON, Brittany 4 TAYLOR, Countrey 3 MASON, Lessiee 5 COTT, Brittene 5 COTT, Brittene 6 COTT, Brittene 6 DYSON, Zalika 10 DYSON,	f f f g q 2nd 2nd 2nd 2nd sey, ton-1	2-11 10-16 4-10 3-12 7-15 0-0 2-5 0-0 1-2 29-71 half: 14 half: 15 half: 6 Britton S None.	1-3 1-3 0-0 0-3 0-1 0-0 1-2 0-0 0-1 3-13 3-13 3-13 6-6 16.: 8-75.0	1-2 3-4 0-1 0-0 4-4 0-0 2-2 0-0 0-0	2 4 3 1 1 0 0 1 0 4 16	2 10 6 5 3 0 4 0 0 1 31	4 14 9 6 4 0 4 1 0 5 47 40 23 76	3 2 3 2 1 1 0 15 .8% .1%	6 24 8 6 18 0 7 0 2	0 3 0 4 5 0 1 0 0	2 5 2 0 3 1 0 1 0	1 2 2 1 1 0 0 0 0 0 7	2 5 2 0 4 0 1 0 0 1 1 4	31 37 34 38 32 3 17 3 5
IS MASON, Brittany 4 TAYLOR, Countrey 3 MASON, Lessiee 5 COTT, Brittene 5 COTT, Brittene 6 COTT, Brittene 6 DYSON, Zalika 10 DYSON,	f f f g q 2nd 2nd 2nd 2nd sey, ton-1	2-11 10-16 4-10 3-12 7-15 0-0 2-5 0-0 1-2 29-71 half: 14 half: 15 half: 6 Britton S None.	1-3 1-3 0-0 0-3 0-1 0-0 1-2 0-0 0-1 3-13 -36 38.9 -6 16.7 -8 75.0 sherry	1-2 3-4 0-1 0-0 4-4 0-0 2-2 0-0 0-0	2 4 3 1 1 0 0 1 0 4 16	2 10 6 5 3 0 4 0 0 1 31 19-71 3-13 0-13	4 14 9 6 4 0 4 1 0 5 47 40 23 76	3 2 3 2 2 1 1 1 0 15 .8% .1% .9%	6 24 8 6 18 0 7 0 2 71	0 3 0 4 5 0 1 1 0 0 0 1 1 3	2 5 2 0 3 1 0 1 0 1 1 0	1 2 2 1 1 0 0 0 0 7 7	2 5 2 0 4 0 1 0 0 1 1 1 1 1 1 1 1 1 1 1 1 1 1	31 37 34 38 32 3 17 3 5 200 Deadball sebounds 2
IS MASON, Brittany 3 MASON, Lessiee 3 MASON, Lessiee 5 SCOTT, Brittene 5 SCOTT, Brittene 5 SCOTT, Brittene 10 DYSON, Zalika 10 DYSO	f f f f g q q 2nd	2-11 10-16 4-10 3-12 7-15 0-0 2-5 0-0 1-2 29-71 half: 14 half: 6 Britton S None.	1-3 1-3 0-0 0-3 0-1 0-0 1-2 0-0 0-1 3-13 3-13 3-13 6-6 16.: 8-75.0	1-2 3-4 0-1 0-0 4-4 0-0 2-2 0-0 0-0	2 4 3 1 1 0 0 1 0 4 16	2 10 6 5 3 0 4 0 0 1 31 31 31 31 31 31 31 31 31 31 31 31 3	4 14 9 6 4 0 4 1 0 5 47 40 23 76	3 2 3 2 2 1 1 1 0 15 .8% .1% .9%	6 24 8 6 18 0 7 0 2 71	0 3 0 0 4 5 0 1 0 0 0 1 1 3	2 5 2 0 3 1 0 1 0 14	1 2 2 2 1 1 0 0 0 0 0 7 7	2 5 2 0 4 0 1 1 0 0 1 1 1 8	31 37 34 38 32 3 17 3 5 200 Deadball sebounds 2

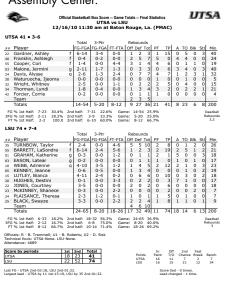
Game 6
Davidson 69
UTSA 60
Nov. 27, 2010
Convocation Center

SAN ANTONIO — Sophia Aleksandravicius scored a game-high 20 points to lead Davidson to a 69-60 win against UTSA in the final game of the UTSA Thanksgiving Classic on Saturday at the Convocation Center.

f f g g q	Total FG-FGA 8-14 6-6 0-9 1-2 1-6 2-2 4-8 0-0 0-0 22-47 d half: 12 d half: 15 Total	3-Ptr FG-FGA 0-1 0-0 0-3 0-1 0-0 2-4 0-0 0-0 2-9	FT-FTA 4-6 7-8 5-6 0-0 3-4 0-1 4-4 0-0 0-0 23-29 % Gan % Gan FT-FTA 2-3 2-2	Reb Off 1 3 1 0 0 0 0 0 0 0 1 6	5 3 8 0 5 2 4 0 2 1 30 3	S Ot PF 6 2 6 4 9 4 9 4 1 1 0 1 2 4 2 2 2 3 6 2 4 4 1 2 2 3 6 2 4 4 5 2 2 3 6 2 4 4 5 2 2 2 % 79.3 % Is	TP 29 20 19 5 5 2 2 5 5 4 4 14 4 14 14 16 6 6 9	3 3 2 3 2 0 1 0 1 1 15	TO 2 4 1 1 6 3 1 1 1 1 1 1 1 1 1 1 1 1	4 0 0 0 0 0 0 0 0 0 4	0 1 1 0 3 0 2 0 1 1 8	37 27 32 21 33 8 28 6 8 200 Deadball sebounds 1
f f f g g g q q	Total FG-FGA 8-14 6-6 0-9 1-2 1-6 2-2 4-8 0-0 0-0 22-47 d half: 12 d half: 15 Total FG-FGA 1-10 2-2	3-Ptr FG-FGA 0-1 0-0 0-3 0-1 0-0 0-0 2-4 0-0 0-0 2-9 1-23 52.2 1-2 0.6 1-20 75.6 3-Ptr FG-FGA 1-7 0-0	FT-FTA 4-6 7-8 5-6 0-0 3-4 0-1 4-4 0-0 0-0 23-29 % Gan % Gan FT-FTA	Reb Off 1 3 1 0 0 0 0 0 0 0 0 1 6 ne: 2 Reb Off 1 0	5 3 8 0 5 2 4 0 2 1 1 330 3 22-47 33-29 cound	S PF O	TP 29 20 19 5 5 2 2 5 5 4 4 14 4 14 14 16 6 6 9	3 3 2 3 2 0 1 0 1 1 15	2 4 1 6 3 1 1 1 0 1 1 19	4 0 0 0 0 0 0 0 0 0 4	0 1 1 0 3 0 2 0 1 1 8	37 27 32 21 33 8 28 6 8 200 Deadbal sebound 1
f g g g q q	FG-FGA 8-14 6-6 0-9 1-2 1-6 2-2 4-8 0-0 0-0 22-47 d half: 12 d half: 15 Total FG-FGA 1-10 2-2	FG-FGA 0-1 0-0 0-3 0-1 0-0 0-0 2-4 0-0 0-0 2-9 2-23 52.2 2-2 0.6 20 75.6 3-Ptr FG-FGA 1-7 0-0	4-6 7-8 5-6 0-0 3-4 0-1 4-4 0-0 0-0 23-29 23-29 25 Gan 7% Gan 2-3 2-2	Off 1 3 1 0 0 0 0 0 0 0 1 6 nne: 2 nne: 2 Reb	Def T 5 3 8 0 0 5 2 4 0 0 2 1 30 3 3 2 2 - 47 2 - 9 3 - 29 0 0 0 0 0 0 0 0 0 0 0 0 0 0 0 0 0 0	Tot PF 6 2 6 4 9 4 0 4 5 0 2 4 4 1 0 1 2 4 2 2 36 24 46.8% 79.3%	20 19 5 2 5 4 14 0 0	3 3 2 3 2 0 1 0 1 1 15	2 4 1 6 3 1 1 1 0 1 1 19	4 0 0 0 0 0 0 0 0 0 4	0 1 1 0 3 0 2 0 1 1 8	37 27 32 21 33 8 28 6 8 200 Deadbal sebound 1
f g g g q q	FG-FGA 8-14 6-6 0-9 1-2 1-6 2-2 4-8 0-0 0-0 22-47 d half: 12 d half: 15 Total FG-FGA 1-10 2-2	FG-FGA 0-1 0-0 0-3 0-1 0-0 0-0 2-4 0-0 0-0 2-9 2-23 52.2 2-2 0.6 20 75.6 3-Ptr FG-FGA 1-7 0-0	4-6 7-8 5-6 0-0 3-4 0-1 4-4 0-0 0-0 23-29 23-29 25 Gan 7% Gan 2-3 2-2	Off 1 3 1 0 0 0 0 0 0 0 1 6 nne: 2 nne: 2 Reb	Def T 5 3 8 0 0 5 2 4 0 0 2 1 30 3 3 2 2 - 47 2 - 9 3 - 29 0 0 0 0 0 0 0 0 0 0 0 0 0 0 0 0 0 0	Tot PF 6 2 6 4 9 4 0 4 5 0 2 4 4 1 0 1 2 4 2 2 36 24 46.8% 79.3%	20 19 5 2 5 4 14 0 0	3 3 2 3 2 0 1 0 1 1 15	2 4 1 6 3 1 1 1 0 1 1 19	4 0 0 0 0 0 0 0 0 0 4	0 1 1 0 3 0 2 0 1 1 8	37 27 32 21 33 8 28 6 8 200 Deadbal sebound 1
f g g g q q	8-14 6-6 0-9 1-2 1-6 2-2 4-8 0-0 0-0 22-47 22 d half: 12 d half: 15 Total FG-FGA 1-10 2-2	0-1 0-0 0-3 0-1 0-0 0-0 2-4 0-0 0-0 2-9 2-23 52.2 1-2 0.0 1-20 75.0 3-Ptr FG-FGA 1-7 0-0	4-6 7-8 5-6 0-0 3-4 0-1 4-4 0-0 0-0 23-29 23-29 25 Gan 7% Gan 2-3 2-2	1 3 1 0 0 0 0 0 0 0 1 6 nne: 2 nne: 2 Reb	5 3 8 0 5 2 4 0 2 1 30 3 2-4-7 2-9 3-29	6 2 6 4 9 4 0 4 5 0 2 4 4 1 0 1 2 4 2 36 24 46.8% 79.3%	20 19 5 2 5 4 14 0 0	3 3 2 3 2 0 1 0 1 1 15	2 4 1 6 3 1 1 1 0 1 1 19	4 0 0 0 0 0 0 0 0 0 4	0 1 1 0 3 0 2 0 1 1 8	37 27 32 21 33 8 28 6 8 200 Deadba sebound 1
f g g g q q	6-6 0-9 1-2 1-6 2-2 4-8 0-0 0-0 22-47 d half: 12 d half: 15 Total FG-FGA 1-10 2-2	0-0 0-3 0-1 0-0 0-0 2-4 0-0 0-0 2-9 2-23 52.2 1-2 0.6 1-20 75.0 3-Ptr FG-FGA 1-7 0-0	7-8 5-6 0-0 3-4 0-1 4-4 0-0 0-0 23-29 2% Gan 3% Gan 2-2 2-2	3 1 0 0 0 0 0 0 0 1 6 ne: 2 2 Reb	3 8 0 5 2 4 0 2 1 30 3 2-47 2-9 3-29	6 4 9 4 0 4 5 0 2 4 4 1 0 1 2 4 22 36 24 46.8% 22.2% 79.3% s	19 5 2 5 4 14 0 0	3 2 3 2 0 1 0 1 1 15	4 1 6 3 1 1 1 0 1 1 19	0 0 0 0 0 0 0 0 0 0 0 4	1 1 0 3 0 2 0 1 1 8 Sttl	27 32 21 33 8 28 6 8 200 Deadbasebound 1
g g q q % 2no % 2no	0-9 1-2 1-6 2-2 4-8 0-0 0-0 22-47 d half: 12 d half: 15 Total FG-FGA 1-10 2-2	0-3 0-1 0-0 0-0 2-4 0-0 0-0 2-9 1-23 52.2 1-2 0.6 1-20 75.6 3-Ptr FG-FGA 1-7 0-0	5-6 0-0 3-4 0-1 4-4 0-0 0-0 23-29 23-29 6 Gan 7% Gan 2-3 2-2	1 0 0 0 0 0 0 1 6 ne: 2 ne: 2 Reb	8 0 5 2 4 0 2 1 30 3 2-47 2-9 3-29	9 4 0 4 5 0 2 4 4 1 0 1 2 4 2 36 24 46.8% 22.2% 79.3%	5 2 5 5 4 14 10 0 0 69 69	2 3 2 0 1 1 0 1 1 1 1 5	1 6 3 1 1 0 1 19	0 0 0 0 0 0 0 0 0	1 0 3 0 2 0 1 1 8	32 21 33 8 28 6 8 200 Deadbasebound 1
g q q q q q q q q q q q q q q q q q q q	1-2 1-6 2-2 4-8 0-0 0-0 1 balf: 12 d half: 15 Total FG-FGA 1-10 2-2	0-1 0-0 0-0 2-4 0-0 0-0 2-9 2-23 52.2 -2 0.0 i-20 75.0 3-Ptr FG-FGA 1-7 0-0	0-0 3-4 0-1 4-4 0-0 0-0 0-0 23-29 2% Gan 9% Gan 9% Gan 2-2 2-2	0 0 0 0 0 0 1 6 ne: 2 ne: 2	0 5 2 4 0 2 1 30 3 2-47 2-9 3-29	0 4 5 0 2 4 4 1 0 1 2 4 22 36 24 46.8% 22.2% 79.3%	2 5 5 4 14 0 0 0 69 69 5 5	3 2 0 1 0 1 15	6 3 1 0 1 19	0 0 0 0 0 0 0 4	0 3 0 2 0 1 1 8	21 33 8 28 6 8 200 Deadbasebouns 1
q % 2nd % 2nd % 2nd	1-6 2-2 4-8 0-0 0-0 122-47 d half: 12 d half: 15 Total FG-FGA 1-10	0-0 0-0 2-4 0-0 0-0 2-9 2-23 52.2 3-Ptr FG-FGA 1-7 0-0	3-4 0-1 4-4 0-0 0-0 23-29 2% Garn 9% Garn 9% Garn 2-2 2-3 2-2	0 0 0 0 0 1 6 ne: 2 ne: 2	5 2 4 0 2 1 30 3 2-47 2-9 3-29 bound Def T	5 0 2 4 4 1 0 1 2 4 2 36 24 46.8% 22.2% 79.3%	5 4 14 0 0 69	2 0 1 0 1	3 1 0 1 19	0 0 0 0 0 0 0 4	3 0 2 0 1 1 8 Stl	33 8 28 6 8 200 Deadbasebouns 1
% 2nd % 2nd % 2nd	2-2 4-8 0-0 0-0 22-47 d half: 12 d half: 15 Total FG-FGA 1-10 2-2	0-0 2-4 0-0 0-0 2-9 2-23 52.2 1-2 0.6 1-2 0.75.0 3-Ptr FG-FGA 1-7 0-0	0-1 4-4 0-0 0-0 23-29 23-29 6 Garn 7% Garn 7% Garn 2-3 2-2	0 0 0 0 1 6 ne: 2 ne: 2	2 4 0 2 1 30 2-47 2-9 3-29 bound Def T	2 4 4 1 0 1 2 4 2 36 24 46.8% 22.2% 79.3% is	4 14 0 0 0 69 FF 5	0 1 0 1 15	1 0 1 19	0 0 0 0 4	0 2 0 1 8 Stil	8 28 6 8 200 Deadbaseboun 1 Min 28 19
% 2nd	4-8 0-0 0-0 22-47 d half: 12 d half: 15 Total FG-FGA 1-10 2-2	2-4 0-0 0-0 2-9 2-23 52.2 1-2 0.6 1-20 75.6 3-Ptr FG-FGA 1-7 0-0	4-4 0-0 0-0 23-29 2% Gan 3% Gan 5FT-FTA 2-3 2-2	0 0 0 1 6 ne: 2 ne: 2 Reb Off	4 0 2 1 30 2-47 2-9 3-29 bound Def T	4 1 0 1 2 4 2 36 24 46.8% 22.2% 79.3% is	14 0 0 69	1 0 1 15	1 0 1 19	0 0 0 4	2 0 1 8 Stil 1 0	28 6 8 200 Deadba eboun 1 Min 28 19
% 2nd	0-0 0-0 1 22-47 2 half: 12 3 half: 15 4 half: 15 Total FG-FGA 1-10 2-2	0-0 0-0 2-9 2-23 52.2 1-2 0.0 i-20 75.0 3-Ptr FG-FGA 1-7 0-0	0-0 0-0 23-29 2% Gan 3% Gan 3% Gan 2-3 2-3	0 0 1 6 ne: 2 ne: 2 Reb Off 0	0 2 1 30 3 2-47 2-9 3-29 xound Def T	0 1 2 4 2 36 24 46.8% 22.2% 79.3%	0 0 69	0 1 15	0 1 19 TO	0 0 4 4 Blk 0 1	0 1 8 Sti 1 0	200 Deadbashouni 1 Min 28
% 2nd	0-0 22-47 3 half: 12 3 half: 0 4 half: 15 Total FG-FGA 1-10 2-2	0-0 2-9 2-23 52.2 1-2 0.0 1-20 75.0 3-Ptr FG-FGA 1-7 0-0	0-0 23-29 2% Gan 3% Gan 57 Gan 2-3 2-2	0 1 6 ne: 2 ne: 2 Reb Off	2 1 30 3 2-47 2-9 3-29 cound Def T	2 4 2 36 24 46.8% 22.2% 79.3%	69 TP	1 15	1 19 TO 1	0 4 8lk 0 1	Stil 1	200 Deadba abboun 1 Min 28 19
% 2nd	22-47 half: 12 half: 0 half: 15 Total FG-FGA 1-10 2-2	2-9 2-23 52.2 1-2 0.0 1-20 75.0 3-Ptr FG-FGA 1-7 0-0	23-29 2% Gan 3% Gan 3% Gan FT-FTA 2-3 2-2	1 6 ne: 2 ne: 2 Reb	1 30 3 2-47 2-9 3-29 bound Def T	2 36 24 46.8% 22.2% 79.3% is fot PF	69 TP	15	19 TO 1	4 Bik 0 1	Sti 1	200 Deadbasebouni 1 Min 28 19
% 2nd	thaif: 12 thaif: 0 thaif: 15 Total FG-FGA 1-10 2-2	3-Ptr FG-FGA 1-7 0-0	P% Gan P% Gan P% Gan FT-FTA 2-3 2-2	6 ne: 2 ne: 2 Reb	30 3 2-47 2-9 3-29 cound Def T	36 24 46.8% 22.2% 79.3% s ot PF		A 1	TO 1	Blk 0	Sti 1	Min 28 19
% 2nd	thaif: 12 thaif: 0 thaif: 15 Total FG-FGA 1-10 2-2	3-Ptr FG-FGA 1-7 0-0	P% Gan P% Gan P% Gan FT-FTA 2-3 2-2	ne: 2 ne: 2 Reb	2-47 2-9 3-29 sound Def T	46.8% 22.2% 79.3% s ot PF		A 1	TO 1	Blk 0	Sti 1	Min 28 19
% 2nd	Total FG-FGA 1-10 2-2	3-Ptr FG-FGA 1-7 0-0	7% Gan 1% Gan FT-FTA 2-3 2-2	Reb	2-9 3-29 cound Def T	22.2% 79.3% s ot PF		1	1	0	Sti 1	Min 28 19
f f	Total FG-FGA 1-10 2-2	3-Ptr FG-FGA 1-7 0-0	9% Gan	Reb Off I	3-29 cound Def T	79.3% s fot PF		1	1	0	Stl 1	Min 28 19
f	Total FG-FGA 1-10 2-2	3-Ptr FG-FGA 1-7 0-0	FT-FTA 2-3 2-2	Reb Off I	ound Def T	s fot PF		1	1	0	1	Min 28 19
f	FG-FGA 1-10 2-2	FG-FGA 1-7 0-0	2-3 2-2	Off I	Def T	ot PF	5	1	1	0	1	28 19
f	FG-FGA 1-10 2-2	FG-FGA 1-7 0-0	2-3 2-2	Off I	Def T	ot PF	5	1	1	0	1	28 19
f	1-10 2-2	1-7 0-0	2-3 2-2	0	5	5 5	5	1	1	0	1	28 19
f	2-2	0-0	2-2	0	5	5 5		1	1	0	1	28 19
				1	- 4			1 1	1			
f	5-12	0-0					6					
			2-3	4	3	7 5	12		4	1	ol	34
q	3-10	2-7	6-7	2	2	4 1		2	2	0	1	38
g	6-14	2-6	0-1	0	5	5 2			5	1	3	32
_	0-2	0-1	4-4	0	2				1	0		27
	0-0	0-0	0-0	0	0				0	0	0	1
	0-1	0-0	0-0	1	2				1	0	0	10
	1-5	0-0	3-4	2	2		5	0	2	0	0	11
				1	2							
	18-56	5-21	19-24	11	24 3	35 23	60	12	17	3	8	200
% 2nd	half: 10	-31 32 3	96 Gan	ne: 1	8-56	32 1%) Noortho
												eboun
% 2nd	half: 15	-15 100	0.0 Gan	ne: 1	9-24	79.2%						2
homae	Travir le	nner										
. UTSA	A-None.											
giving	Classic											
1st	2nd To	otal				16		orr	2nd	Fa	ist	
30					Points	Pai	nt T	/0	Chanc	Bre	aak	Bench
23	37 6	50										18
1 -0 1					UISA	2.		45	12			9
1d-00:3	2.						Score	tied -	5 time	is.		
.1, UTS	A by 3 1st-	15:58.					Lead c	hange	id - 5	times		
1	6 2ni 6 2ni 6 2ni homas . UTS/ . UTS/ . 30 . 30 . 23	0-2 0-0 0-1 1-5 18-56 6 2nd half: 12 6 2nd half: 26 6 2nd half: 15 6 2nd half: 15 6 2nd half: 15 6 2nd half: 13 7 2nd half: 15 8 2nd half: 15 8 2nd half: 17 8 2nd half: 18 8 2	9 0-2 0-1 0-0 0-0 0-1 0-0 1-5 0-0 1-5 0-0 18-56 5-21 6 2nd half: 10-31 32.: 6 2nd half: 12-9 22.: C 2nd half: 13-15 10 homas, Travis Jones glyving Classic 1st 2nd Total 30 39 69 23 37 60	0-2 0-1 4-4 0-0 0-0 0-0 0-0 0-1 0-0 0-0 0-0 0-0 0-0	9 0-2 0-1 4-4 0 0 0 0 0 0 0 0 0 0 0 0 0 0 0 0 0 0	0-2 0-1 4-4 0 2 0 0 0 0 0 0 0 0 0 0 0 0 0 0 0 0 0	0 - 2 0 - 1 4 - 4 0 2 2 1 0 0 0 0 0 0 0 0 0 0 0 0 0 0 0 0	0-2 0-1 4-4 0 2 2 2 2 4 0 0 0 0 0 0 0 0 0 0 0 0 0	0 - 2	3 0-2 0-1 4-4 0 2 2 2 4 3 1 0-0 0-0 0-0 0 0 0 0 0 0 0 0 0 0 0 0 0	0 - 2 0 - 1 4 - 4 0 2 2 2 2 4 3 1 0 0 0 - 1 0 0 0 0 0 0 0 0 0 0 0 0 0 0	0-2 0-1 4-4 0 2 2 2 4 3 1 0 0 0 0 0 0 0 0 0

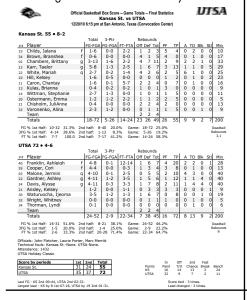
Game 9 UTSA 41 UTSA 74 Dec. 16, 2010 Pete Maravich Assembly Center

BATON ROUGE, La. — UTSA scored the first 11 points of Thursday's matinee at LSU, but the lead was short-lived, as the Lady Tigers answered with a strong second-half performance en route to a 74-41 victory at the Pete Maravich Assembly Center.



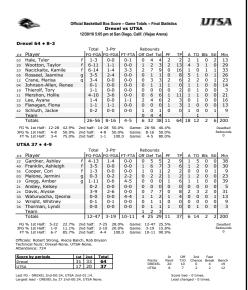
Game 10 Kansas State 55 UTSA 72 Dec. 20, 2010 Convocation Center

SAN ANTONIO — Senior Ashleigh Franklin scored 12 of her game-high 20 points in the second half to help the UTSA women's basketball team record its first win over a Big 12 team since the conference was formed, topping Kansas State, 72-55, in second game of the UTSA Holiday Classic.



Game 13 UTSA 37 Drexel 64 Dec. 30, 2010 Viejas Arena

SAN DIEGO, Calif. — Drexel used a 14-0 first-half run to take control and the Dragons beat UTSA, 64-37, in Thursday's Surf 'N Slam at San Diego State consolation game at Viejas Arena.



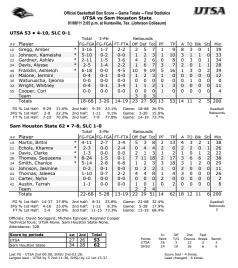
Game 11
Maine 46
UTSA 37
Dec. 21, 2010
Convocation Center

SAN ANTONIO — The UTSA women's basketball team nearly erased a 12-point halftime deficit with a 13-2 run to start the second half, but St. Bonaventure pulled away in the final minutes for a 46-37 victory in the UTSA Holiday Classic finale on Tuesday night.

	0	fficial I		Box Scor				nal S	tatistic	s			u	и	3/
	-			Bonave											
	12	2/21/10	7:15 pm :	at San Ant	onio, Texa	s (Co	nvoca	tion	Cente)					
*	Bonaventure 46 • 8	-4													
5 L.	bollaveliture 40 • 0		Total	3-Ptr		Del	houn	de.							
::	Player			FG-FGA	ET-ETA				PF	тр	۸	то	RIL	SH	Min
3	VAN TATENHOVE, Mer	na f	4-11	1-2	3-4	0	4	4	2	12	0	1	1	1	30
	BOWKER, Chelsea	f	1-2	0-0	0-0	1	2	3	2	2	1	0	0	4	21
3	WALKER, Alaina	à	0-0	0-0	1-2	Ô	3	3	4	1	0	1	0	0	15
	JENKINS, Jessica	q	4-8	3-6	4-4	1	0	1	0	15	1	0	1	0	36
5	HORTON, Armelia	a	1-4	0-0	4-6	1	3	4	4	6	1	7	0	0	28
2	DIXON, CeCe		2-7	2-5	0-0	1	1	2	0	6	0	1	0	0	14
4	ORTEGA, Doris		0-3	0-1	0-2	3	4	7	1	0	1	2	0	1	21
2	GUSTAFSON, Cara		1-5	0-1	2-2	0	3	3	1	4	0	2	0	2	25
4	ASHTON, Jennie		0-0	0-0	0-0	2	0	2	0	0	1	0	0	0	10
	Team					0	1	1							
	Totals		13-40	6-15	14-20	9	21	30	14	46	5	14	2	8	200
FG	% 1st Half: 9-22 40.9%	. 2nc	half: 4	- -18 22 2	% Gar		13-40	32	5%						Deadha
	% 1st Half: 5-9 55.6%			-6 16.7	% Gar	10:	6-15	40	.0%						ebound
FT	% 1st Half: 5-10 50.0%	o 2nc	half: 9	10 90.0	1% Gar	ne: 1	14-20	70	.0%						4,1
	SA 37 • 4-7														
,,,	SA 37 • 4-7														
	DI		Total	3-Ptr FG-FGA			boun								
#		_							PF	TP		TO			
2	Gardner, Ashley	f	2-10	0-2	0-0	2	6	9	0	4	2	3	0	0	34
		f	6-11	0-0	0-1	1	1	2	3	12	0	2	0	0	38 24
3	Cooper, Cori Malone, Jermini		1-5	1-4	0-2	0	2	2	1	3	2	2	0	0	38
4	Davis, Alvsse	9	2-7	2-4	0-0	0	7	7	2	6	0	3	2	0	33
	Gregg, Amber	q	4-9	2-4	0-0	0	0	ó	4	10	2	1	0	1	28
1	Ansley, Kelsey		0-1	0-0	0-0	1	0	1	2	0	0	2	0	0	4
0	Waturuocha, Ijeoma		0-0	0-0	0-0	Ô	0	ô	0	0	0	0	0	0	1
•	Team		0.0		0 0	2	1	3		_	-		-	-	-
_	Totals	-	16-49	5-14	0-3	9	19	28	16	37	7	17	2	2	200
						-									
	% 1st Half: 8-20 40.0%			-29 27.€			16-49		.7%						Deadba lebount
															5.1
FG	% 1st Half: 0-4 0.0%			-10 50.0			5-14 0-3		.7%						
FT	% 1st Half: 0-1 0.0%	b 2nc	half: 0	-2 0.0											5,1
FT	% 1st Half: 0-1 0.0% ials: Ernie Solis, Kerry Pierr	e, Cyr	i half: 0 nthia Clark	-2 0.0											3,1
FT office	% 1st Half: 0-1 0.0%	e, Cyr	i half: 0 nthia Clark	-2 0.0											3,1
FT officient ech	% 1st Half: 0-1 0.0% ials: Ernie Solis, Kerry Pierr inical fouls: St. Bonaventure	e, Cyr	i half: 0 nthia Clark	-2 0.0											3,1
FT officient tter	% 1st Half: 0-1 0.0% ials: Ernie Solis, Kerry Pierr inical fouls: St. Bonaventure idance: 957 A Holiday Classic	e, Cyr	i haif: 0 nthia Clark e. UTSA-N	l-2 0.0					.0%						5,1
FT officient attents	% 1st Half: 0-1 0.0% ials: Ernie Solis, Kerry Pierr inical fouls: St. Bonaventure indance: 957 A Holliday Classic re by periods	e, Cyr	thaif: 0 nthia Clari e. UTSA-N	l-2 0.0				0	.0% In	0 1/		2nd		ast oak	
office ech ech ech ech ech ech ech ech ech e	% 1st Half: 0-1 0.0% ials: Ernie Solis, Kerry Pierr inical fouls: St. Bonaventure indance: 957 A Holiday Classic re by periods Bonaventure	e, Cyr e-None	thaif: 0 nthia Clari e. UTSA-N	otal			0-3 Point SBU	0	.0% In Paint 8	T/	0 0	hano 12	e Bri	eak 2	Bench 10
office ech ech ech ech ech ech ech ech ech e	% 1st Half: 0-1 0.0% ials: Ernie Solis, Kerry Pierr inical fouls: St. Bonaventure indance: 957 A Holiday Classic re by periods Bonaventure	e, Cyr	thaif: 0 nthia Clari e. UTSA-N	l-2 0.0			0-3 Point	0	.0% In Paint	T/	0 0	hano	e Bri	eak	Bench
FT offic ech itte iTSi Sco St. I	% 1st Half: 0-1 0.0% ials: Ernie Solis, Kerry Pierr inical fouls: St. Bonaventure indance: 957 A Holiday Classic re by periods Bonaventure	e, Cyr e-None	thaif: 0 nthia Clari nthia Cla	otal			0-3 Point SBU	0	.0% In Paint 8	T/ 9	2	hano 12	e Br	eak 2	Bench 10

Game 14 UTSA 53 Sam Houston State 62 Jan. 8, 2011 Johnson Coliseum

HUNTSVILLE — UTSA erased a sevenpoint halftime deficit with an 11-0 run early in the second half, but a late 17-4 stretch gave Sam Houston State a 62-53 win in the Southland Conference opener for both schools on Saturday afternoon.



Game 12 UTSA 52 San Deigo State 72 Dec. 30, 2009 Viejas Arena

SAN DIEGO, Calif. — Seniors Amber Gregg and Ashleigh Franklin combined to score 35 points, but it wasn't enough, as the UTSA women's basketball team fell to San Diego State, 72-52, in Tuesday's opening game of the Surf 'N Slam at San Diego State at Viejas Arena.

3	Offic	ial E	Basketball		e Game an Dieg			al S	tatistic	:8		- 1	_	ı	30
	-	12/	28/10 5:05					Arer	ia)						
	SA 52 • 4-8						•								
UI	SA 52 • 4-6		Total	3-Ptr		Del	nounc	lo.							
	Plaver		FG-FGA		l		Def 1		PF	тр	Δ	то	ъ	SH	Mi
		f	5-12	0-1	7-8	4	5	9	4	17	1	6		2	3,
40	Franklin, Ashleigh Cooper, Cori	f	2-4	0-0	0-0	0	4	4	4	4	0	4	0	1	21
								0					0		
03	Malone, Jermini	q	0-2	0-1	0-0 5-7	0	0	2	0	0	0	2	0	1	3
10	Gregg, Amber	g	6-13	1-2	0-0	1 2	2	4	1	18	1	5	0	1	41
22	Gardner, Ashley	g													
21	Ansley, Kelsey		0-1	0-0	0-0	0	0	5	0	0	0	0	0	0	
24	Davis, Alysse		0-7		0-0	1	0	1	0		0	0	0	1	3
30	Waturuocha, Ijeoma		1-5	0-1	0-0			2	3	2			0	0	- 1
32	Wright, Whitney		1-2	0-0	0-0	1	1			2	0	1			
34	Thorman, Lyndi		0-0	0-0	0-0	0	0	0	0	0	1	0	0	0	
42	Forcier, Corrie		0-0	0-0	0-0	0	0	0	0	0	0	1	0	0	- :
	Team					4	0	4		_					
	Totals		19-55	2-9	12-15	14	17	31	13	52	6	20	2	9	20
FC	% 1st Half: 9-25 36.0%	2nd	half: 10	-30 33 3	196 Gar	ne: 1	9-55	34	596						202/5
	% 1st Half: 1-4 25.0%		half: 1	-5 20.0	1% Gar	ne:	2-9	22	2%						ebou
F	% 1st Half: 8-11 72.7%	2nd	half: 4	-4 100	0.0 Gar	ne: 1	2-15	80	.0%						1,1
	n Diego State 72 • 6-5		Total	3-Ptr	la a		ounc		D.F.				D	cul	
	Player	f			FT-FTA		Def 1	ls Tot	PF 0	TP 5	A 7	TO 2		Stl	
<i>ss</i>		f	FG-FGA	FG-FGA		Off	Def 1	Tot				TO 2 2	Blk 3		3
## 01 32 02	Player BRADLEY, Jessika		FG-FGA 2-7	FG-FGA 0-0	1-4	Off 7	Def 1	Tot 11	0	5	7	2	3	1	3
## 01 32	Player BRADLEY, Jessika JOHNSON, Paris	c q	FG-FGA 2-7 6-9	0-0 1-1	1-4 1-2	Off 7 0	Def 1 4 2	11 2 4	0	5 14	7	2	3	1	2:
## 01 32 02 25	Player BRADLEY, Jessika JOHNSON, Paris DAVIS, Coco	c q g	2-7 6-9 5-9	0-0 1-1 1-3	1-4 1-2 2-2	Off 7 0	Def 1 4 2 4	11 2 4	0 3 2	5 14 13	7 1 7	2 5	3	1 1 0	3 2 3 1
## 01 32 02	Player BRADLEY, Jessika JOHNSON, Paris DAVIS, Coco GRIFFIN, Sajoyia CLEMENTS, Courtney	c q	FG-FGA 2-7 6-9 5-9 3-9	0-0 1-1 1-3 2-3	1-4 1-2 2-2 0-0	Off 7 0 0	Def 1 4 2 4 0	11 2 4	0 3 2 2	5 14 13 8	7 1 7 1	2 2 5 0	3 3 1 0	1 0 0 2	31
## 01 32 02 25 54	Player BRADLEY, Jessika JOHNSON, Paris DAVIS, Coco GRIFFIN, Sajoyia	c q g	FG-FGA 2-7 6-9 5-9 3-9 4-9	FG-FGA 0-0 1-1 1-3 2-3 2-5	1-4 1-2 2-2 0-0 0-0	Off 7 0 0 1	Def 1 4 2 4 0 4	11 2 4 1 5	0 3 2 2 3	5 14 13 8 10	7 1 7 1 0	2 2 5 0 2	3 3 1 0	1 1 0 0	3: 2: 3: 1: 3: 2:
## 01 32 02 25 54 04 22	Player BRADLEY, Jessika JOHNSON, Paris DAVIS, Coco GRIFFIN, Sajoyia CLEMENTS, Courtney SWEAT, Melissa	c q g	FG-FGA 2-7 6-9 5-9 3-9 4-9 4-6	FG-FGA 0-0 1-1 1-3 2-3 2-5 2-4	1-4 1-2 2-2 0-0 0-0 1-1	Off 7 0 0 1 1	Def 1 4 2 4 0 4 3	Tot 11 2 4 1 5	0 3 2 2 2 3	5 14 13 8 10 11	7 1 7 1 0	2 2 5 0 2	3 3 1 0 0	1 1 0 0 2 3	3: 2: 3: 1: 3: 2: 1:
## 01 32 02 25 54 04 22 24	Player BRADLEY, Jessika JOHNSON, Paris DAVIS, Coco GRIFFIN, Sajoyia CLEMENTS, Courtney SWEAT, Melissa CLARK, Gabrielle	c q g	FG-FGA 2-7 6-9 5-9 3-9 4-9 4-6 1-6	FG-FGA 0-0 1-1 1-3 2-3 2-5 2-4 1-3	1-4 1-2 2-2 0-0 0-0 1-1 0-0	Off 7 0 0 1 1 1 2	Def 1 4 2 4 0 4 3 0	11 2 4 1 5 4	0 3 2 2 3 2 0	5 14 13 8 10 11	7 1 7 1 0 1	2 2 5 0 2 1 2	3 3 1 0 0 0	1 0 0 2 3	36 27 36 14 31 22 10
## 01 32 02 25 54 04 22 24	Player BRADLEY, Jessika JOHNSON, Paris DAVIS, Coco GRIFFIN, Sajoyia CLEMENTS, Courtney SWEAT, Melissa CLARK, Gabrielle PORTER, Jasmine	c q g	FG-FGA 2-7 6-9 5-9 3-9 4-9 4-6 1-6 0-1	FG-FGA 0-0 1-1 1-3 2-3 2-5 2-4 1-3 0-1	1-4 1-2 2-2 0-0 0-0 1-1 0-0 0-0	Off 7 0 0 1 1 1 2	Def 1 4 2 4 0 4 3 0	11 2 4 1 5 4 2 0	0 3 2 2 3 2 0 0	5 14 13 8 10 11 3 0	7 1 7 1 0 1 1	2 2 5 0 2 1 2	3 3 1 0 0 0 0	1 0 0 2 3 0	34 27 36 14 31 22 10
## 01 32 02 25 54 04 22 24	Player BRADLEY, Jessika JOHNSON, Paris DAVIS, Coco GRIFFIN, Sajoyla CLEMENTS, Courtney SWEAT, Mellisa CLARK, Gabrielle PORTER, Jasmine NAHINU, Malia	c q g	FG-FGA 2-7 6-9 5-9 3-9 4-9 4-6 1-6 0-1 1-1	FG-FGA 0-0 1-1 1-3 2-3 2-5 2-4 1-3 0-1 0-0	1-4 1-2 2-2 0-0 0-0 1-1 0-0 0-0	Off 7 0 0 1 1 1 2 0	Def 1 4 2 4 0 4 3 0 0	11 2 4 1 5 4 2 0	0 3 2 2 2 3 2 0 0	5 14 13 8 10 11 3 0 2	7 1 7 1 0 1 1 0	2 2 5 0 2 1 2 0	3 3 1 0 0 0 0 0	1 0 0 2 3 0 0	3 2 3 1 3 2 1
## 01 32 02 25 54 04	Player BRADLEY, Jessika JOHNSON, Paris DAVIS, COO. BRIFFIN, Sajoyla CLEMENTS, Courtney SWEAT, Melissa CLARK, Gabrielle PORTER, Jasmine NAHINU, Malia TUTT, Kalena Team	c q g	FG-FGA 2-7 6-9 5-9 3-9 4-9 4-6 1-6 0-1 1-1 3-4	FG-FGA 0-0 1-1 1-3 2-3 2-5 2-4 1-3 0-1 0-0 0-0	1-4 1-2 2-2 0-0 0-0 1-1 0-0 0-0 0-0	Off 7 0 1 1 1 2 0 1 2	Def 1 4 2 4 0 4 3 0 0 1 1 1 3	11 2 4 1 5 4 2 0 2 3	0 3 2 2 3 2 0 0 0	5 14 13 8 10 11 3 0 2 6	7 1 7 1 0 1 1 0 1	2 2 5 0 2 1 2 0 1 3	3 3 1 0 0 0 0 0	1 0 0 2 3 0 0 0	1 1 2 2
98 01 32 02 25 54 04 22 24 42 55	Player BRADLEY, Jessika JOHNSON, Paris DAVIS, Coco GRIFFIN, Sajoyla CLEMENTS, Courtney SWEAT, Melissa CLARK, Gabrielle PORTER, Jasmine NAHTIN, Malia TUTT, Kalena Team Totals Walth 116, 16-20 53.3%	c q g g	FG-FGA 2-7 6-9 5-9 3-9 4-9 4-6 0-1 1-1 3-4 29-61	FG-FGA 0-0 1-1 1-3 2-3 2-5 2-4 1-3 0-1 0-0 0-0 9-20	1-4 1-2 2-2 0-0 0-0 1-1 0-0 0-0 0-0 5-9	Off 7 0 0 1 1 1 2 0 1 2 0 1 2 0	Def 1 4 2 4 0 4 3 0 0 1 1 3 22	Tot 11 2 4 1 5 4 2 0 2 3 3 37	0 3 2 2 3 2 0 0 0 1	5 14 13 8 10 11 3 0 2 6	7 1 7 1 0 1 1 0	2 2 5 0 2 1 2 0	3 3 1 0 0 0 0 0	1 1 0 0 2 3 0 0 0	3 2 3 1 3 2 1
01 32 02 25 54 04 22 24 42 55	Player BRADLEY, Jessika JOHNSON, Paris DAVIS, Coco GRIFFIN, Sajoyia CLEMENTS, Courtney SWEAT, Melisor CLARK, Gabrielle PORTER, Jasmine NAHINU, Maila TUTT, Kalena Team Team 1, 18, 121, 161, 161, 161, 161, 161, 161, 161	2nd	FG-FGA 2-7 6-9 5-9 3-9 4-9 4-6 1-6 0-1 1-1 3-4 29-61	FG-FGA 0-0 1-1 1-3 2-3 2-5 2-4 1-3 0-1 0-0 0-0	1-4 1-2 2-2 0-0 0-0 1-1 0-0 0-0 0-0 0-0	Off 7 0 0 1 1 1 2 0 1 2 0	Def 1 4 2 4 0 4 3 0 0 1 1 1 3	Tot 11 2 4 1 5 4 2 0 2 3 3 3 4 47 45	0 3 2 2 3 2 0 0 0	5 14 13 8 10 11 3 0 2 6	7 1 7 1 0 1 1 0 1	2 2 5 0 2 1 2 0 1 3	3 3 1 0 0 0 0 0	1 1 0 0 2 3 0 0 0	3 2 3 1 3 2 1 2 2 2 20 20 20 20 20 20 20 20 20 20 20
01 32 02 25 54 04 22 24 42 55 FC 3FC	Player BRADLEY, Jessika JOHNSON, Paris DAVIS, Coco GRIFFIN, Sajoyia CLEMENTS, Courtney SWEAT, Melissa PORTER, Jasmine NAHINJ, Malia TUTT, Kalena Team Totals W 1st Nafi: 6-11 54.5% % 1st Nafi: 6-11 54.5% % 1st Nafi: 6-1 1 54.5%	2nd 2nd 2nd 2nd	FG-FGA 2-7 6-9 5-9 3-9 4-6 1-6 0-1 1-1 3-4 29-61 half: 13 half: 3	FG-FGA 0-0 1-1 1-3 2-3 2-5 2-4 1-3 0-1 0-0 0-0 9-20 -31 41.5 -9 33.3 -4 75.0	1-4 1-2 2-2 0-0 0-0 1-1 0-0 0-0 0-0 0-0	Off 7 0 0 1 1 1 2 0 1 2 0	Def 1 4 2 4 0 4 3 0 0 1 1 1 3 22	Tot 11 2 4 1 5 4 2 0 2 3 3 3 4 47 45	0 3 2 2 3 2 0 0 0 1	5 14 13 8 10 11 3 0 2 6	7 1 7 1 0 1 1 0 1	2 2 5 0 2 1 2 0 1 3	3 3 1 0 0 0 0 0	1 1 0 0 2 3 0 0 0	3 2 3 1 3 2 1 2 2 2 20 20 20 20 20 20 20 20 20 20 20
## 01 32 02 25 54 04 22 24 42 55	Player BRADLEY, Jessika JOHNSON, Paris DAVIS, Coco GONA GONA GONA GONA GONA GONA GONA GONA	g g g g 2nd 2nd 2nd	FG-FGA 2-7 6-9 5-9 3-9 4-6 1-6 0-1 1-1 3-4 29-61 half: 13 half: 3	FG-FGA 0-0 1-1 1-3 2-3 2-5 2-4 1-3 0-1 0-0 0-0 9-20 9-20 sh	1-4 1-2 2-2 0-0 0-0 1-1 0-0 0-0 0-0 0-0	Off 7 0 0 1 1 1 2 0 1 2 0	Def 1 4 2 4 0 4 3 0 0 1 1 1 3 22	Tot 11 2 4 1 5 4 2 0 2 3 3 3 4 47 45	0 3 2 2 3 2 0 0 0 1	5 14 13 8 10 11 3 0 2 6	7 1 7 1 0 1 1 0 1	2 2 5 0 2 1 2 0 1 3	3 3 1 0 0 0 0 0	1 1 0 0 2 3 0 0 0	3: 2: 3: 1: 3: 2: 1: 2: 2: 2: 2: 2: 2: 2: 2: 2: 2: 2: 2: 2:
98 01 32 02 25 54 04 22 24 42 55 FI Office Tech	Player BRADLEY, Jessika JOHNSON, Paris DAVIS, Coco GONA GONA GONA GONA GONA GONA GONA GONA	g g g g g 2nd 2nd 2nd 2nd 2nd	FG-FGA 2-7 6-9 5-9 5-9 4-9 4-6 0-1 1-1 3-4 29-61 thalf: 13 thalf: 3 thalf: 3	FG-FGA 0-0 1-1 1-3 2-3 2-5 2-4 1-3 0-1 0-0 0-0 9-20 -31 41.5 -9 33.3 -4 75.0 sh	1-4 1-2 2-2 0-0 0-0 1-1 0-0 0-0 0-0 0-0	Off 7 0 0 1 1 1 2 0 1 2 0	Def 1 4 2 4 0 4 3 0 0 1 1 1 3 22	Tot 11 2 4 1 5 4 2 0 2 3 3 3 4 47 45	0 3 2 2 2 3 2 0 0 0 1 1 13 5% 6%	5 14 13 8 10 11 3 0 2 6	7 1 7 1 0 1 1 0 1 0 1 1 0	2 2 5 0 2 1 2 0 1 3	3 3 1 0 0 0 0 0 0 0 7	1 1 0 0 2 3 0 0 0 0	3: 2: 3: 1: 3: 2: 1: 2: 2: 2: 2: 2: 2: 2: 2: 2: 2: 2: 2: 2:
## 01 32 02 25 54 04 22 24 42 55 FC 3FC FI Atte	Player BRADLEY, Jessika JOHNSON, Paris JOHNSON, Paris JOHNSON, Paris JOHNSON, Coco JOHNSON, College JOHNSON, College JOHNSON, Coco JOHNSON, CO	g g g g g 2nd 2nd 2nd 2nd 2nd	FG-FGA 2-7 6-9 5-9 4-9 4-6 1-6 0-1 1-1 3-4 29-61 half: 13 half: 3 stor Parriso o State-N	FG-FGA 0-0 1-1 1-3 2-3 2-5 2-4 1-3 0-1 0-0 0-0 9-20 -31 41.9 -9 33.3 -4 75.0 sh	1-4 1-2 2-2 0-0 0-0 1-1 0-0 0-0 0-0 0-0	Off 7 0 0 1 1 1 2 0 1 2 0	Def 1 4 2 4 0 4 3 0 0 1 1 1 3 22 9-61 9-20 5-9	11 2 4 1 5 4 2 0 2 3 3 3 7 45 55	0 3 2 2 2 3 2 0 0 0 1 1 3 5% 6% 6%	5 14 13 8 10 11 3 0 2 6	7 1 7 1 0 1 1 0 1 0 1 9	2 2 5 0 2 1 2 0 1 3	3 3 1 0 0 0 0 0 0 0 7	1 1 0 0 2 3 0 0 0 0 7	3: 2: 3: 1: 3: 2: 1: 2: 2: 2: 2: 2: 3: 2: 3: 2: 3: 2: 3: 2: 3: 3: 3: 3: 3: 3: 3: 3: 3: 3: 3: 3: 3:
98 01 32 02 25 54 04 22 24 42 55 FI Office Tech	Player BRADLEY, Jessika JOHNSON, Paris JOHNSON, Paris JOHNSON, Paris GRIFFIN, Sajoyia CLEMENTS, Courtney SWEAT, Melissa SWEAT, Melissa FORTER, Jasmine NAHINU, Malia TUTT, Kalena TCARI TUTT, Kalena TCARI TOTAL TOTAL TOTAL SIE Intel SEE 10 1 54.5%	g g g 2nd	FG-FGA 2-7 6-9 5-9 3-9 4-9 4-6 0-1 1-1 3-4 29-61 half: 3 half: 3 half: 3 stor Parris o State-N	FG-FGA 0-0 1-1 1-3 2-3 2-5 2-4 1-3 0-1 0-0 0-0 9-20 9-20 31: 41.9 9-75.0 thin one.	1-4 1-2 2-2 0-0 0-0 1-1 0-0 0-0 0-0 0-0	Off 7 0 0 1 1 1 2 0 1 2 0	Def 1 4 2 4 0 4 3 0 0 1 1 1 3 22 9-61 9-20 5-9	11 2 4 1 5 4 2 0 2 3 3 3 7 45 55	0 3 2 2 2 3 2 0 0 0 1 1 13 .5% .6%	5 14 13 8 10 11 3 0 2 6	7 1 7 1 0 1 1 0 1 0 1 9	2 2 5 0 2 1 2 0 1 3 18	3 3 1 0 0 0 0 0 0 0 0 7	1 1 0 0 2 3 0 0 0 0 0	3: 2: 3: 3: 3: 2: 1: 3: 2: 2: 2: 2: 2: 2: 2: 2: 2: 2: 2: 2: 2:
## 01 32 02 25 54 04 22 24 42 55 FC Office Tech	Player BRADLEY, Jessika JOHNSON, Paris JOHNSON, Paris JOHNSON, Paris JOHNSON, Coco JOHNSON, College JOHNSON, College JOHNSON, Coco JOHNSON, CO	g g g 2nd	FG-FGA 2-7 6-9 5-9 3-9 4-9 4-6 0-1 1-1 3-4 29-61 half: 3 half: 3 half: 3 stor Parris o State-N	FG-FGA 0-0 1-1 1-3 2-3 2-5 2-4 1-3 0-1 0-0 0-0 9-20 -31 41.9 -9 33.3 -4 75.0 sh	1-4 1-2 2-2 0-0 0-0 1-1 0-0 0-0 0-0 0-0	Off 7 0 0 1 1 1 2 0 1 2 0	Def 1 4 2 4 0 4 3 0 0 1 1 1 3 22 9-61 9-20 5-9	11 2 4 1 5 4 2 0 2 3 3 3 7 45 55	0 3 2 2 2 3 2 0 0 0 1 1 3 5% 6% 6%	5 14 13 8 10 11 3 0 2 6	7 1 7 1 0 1 1 0 1 0 1 9	2 2 5 0 2 1 2 0 1 3	3 3 1 0 0 0 0 0 0 0 7	1 1 0 0 2 3 0 0 0 0 7	3: 2: 3: 1: 3: 2: 1: 2: 2: 2: 2: 2: 3: 2: 3: 2: 3: 2: 3: 2: 3: 3: 3: 3: 3: 3: 3: 3: 3: 3: 3: 3: 3:
98 9 01 32 02 25 54 04 22 24 42 55 FG	Player BRADLEY, Jessika JOHNSON, Paris JOHNSON, Paris JOHNSON, Paris GRIFFIN, Sajoyia CLEMENTS, Countrey SWEAT, Melissa SWEAT, Melissa FORTER, Jamesine NAHINU, Maila TUTT, Kalena TUTT, Kalena TUTT, Kalena TOTALS TOTALS W 124 kalf 6-11 54-59, Salet Alecta Balich, Roß Bryton Later Melissan Balich, Roß Bryton Lat	g g g g g g g g g g	FG-FGA 2-7 6-9 5-9 3-9 4-9 4-6 0-1 1-1 3-4 29-61 half: 3 half: 3 half: 3 stor Parris o State-N	FG-FGA 0-0 1-1 1-3 2-3 2-5 2-4 1-3 0-1 0-0 0-0 9-20 9-20 31: 41.9 9-75.0 thin one.	1-4 1-2 2-2 0-0 0-0 1-1 0-0 0-0 0-0 0-0	Off 7 0 0 1 1 1 2 0 1 2 0	Def 1 4 2 4 0 4 3 0 0 1 1 1 3 22 9-61 9-20 5-9	11 2 4 1 5 4 2 0 2 3 3 3 7 45 55	0 3 2 2 2 3 2 0 0 0 1 1 13 5% 6% 66%	5 14 13 8 10 11 3 0 2 6 72	7 1 7 1 0 1 1 0 1 0 1 9	2 2 5 0 2 1 2 0 1 3 18	3 3 1 0 0 0 0 0 0 0 0 7	1 1 0 0 2 3 0 0 0 0 7	Deadth sebour 3,2 Benci 4

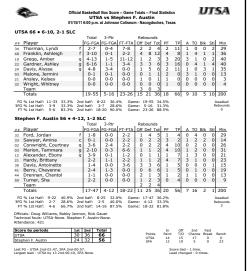
Game 15 A&M-Corpus Christi 44 UTSA 69 Jan. 12, 2011 Convocation Center

SAN ANTONIO — The UTSA women's basketball team forced 24 turnovers and used a 19-3 first-half run to defeat Texas A&M-Corpus Christi, 69-44, for its first Southland Conference victory of the year on Wednesday night at the Convocation Center

•	fficial	Basketball						atistic	s			U	T	5A
-			Corpus											
	01/12	11 7 pm at	San Anto	nio, Texas	(Conv	ocatio	on C	enter)						
A&M-Corpus Christi 44	• 2-	13, 0-2	SLC											
· ·		Total	3-Ptr		Reb	ound	ls							
## Player		FG-FGA	FG-FGA	FT-FTA	Off	Def T	Tot	PF	TP	Α	то	Blk	Sti	Min
44 Scott, Adrienne	f	3-5	0-0	2-4	1	6	7	1	8	0	5	1	0	22
nı McMillan, Breann	q	1-3	0-0	0-0	1	1	2	1	2	0	2	0	0	19
Darley, Ashley	q	5-17	0-0	3-4	1	6	7	2	13	1	2	1	0	38
s Davis, Jade	q	2-7	0-2	0-0	0	4	4	4	4	0	4	0	0	27
1 Jammer, Jessica	ā	3-10	0-1	1-2	2	5	7	1	7	0	3	1	1	31
22 Jeffery, Anitra		0-6	0-0	1-2	5	0	5	1	1	0	2	0	1	12
3 Huff, Brandi		0-4	0-2	3-5	0	1	1	1	3	0	1	0	0	11
s Vega-Vega, Zoey		2-6	0-2	2-2	2		10	2	6	0	4	0	1	22
33 Gregory, Taryn		0-0	0-0	0-0	0	3	3	3	0	0	0	0	0	18
Team					3	3	6				1			
Totals		16-58	0-7	12-19	15	37 !	52	16	44	1	24	3	3	200
FG % 1st Half: 6-23 26.19	6 2n	d half: 10	1-35 28 f	Of Gan	ne: 1	6.50	27	604						Deadbal
BFG % 1st Half: 0-2 0.09			1-5 0.0			0-7		0%						ebound
FT % 1st Half: 7-12 58.39			-7 71.4		ne: 1	2-19								5
JTSA 69 • 5-10, 1-1 SL	.c	T-1-1	2.00-											
## Player			3-Ptr FG-FGA		Off	ound Def T	Tot	PF	TP		то		Sti	Min
## Player 22 Gardner, Ashley	f	FG-FGA 4-9	FG-FGA 1-1	2-4	Off I	Def T	ot 4	3	11	2	0	0	2	30
## Player 22 Gardner, Ashley 30 Franklin, Ashleigh	f	FG-FGA 4-9 5-11	FG-FGA 1-1 1-2	2-4 1-2	Off I	Def 1	fot 4 5	3	11 12	2	0	0	2	30 28
Player Gardner, Ashley Franklin, Ashleigh Gregg, Amber	f f g	FG-FGA 4-9 5-11 6-12	FG-FGA 1-1 1-2 4-6	2-4 1-2 2-2	0 0 0	Def 1 3 5	4 5	3 4 0	11 12 18	1	3	0	1 1	30 28 34
Player Gardner, Ashley Franklin, Ashleigh Gregg, Amber Johnson, Kameisha	f f g	FG-FGA 4-9 5-11 6-12 1-3	1-1 1-2 4-6 1-2	2-4 1-2 2-2 0-0	0 0 0 0	3 5 1	5 1	3 4 0 0	11 12 18 3	2 1 1	0 3 0 4	0 0 0	1 1 0	30 28 34 24
Player Gardner, Ashley Franklin, Ashleigh Gregg, Amber Johnson, Kameisha Davis, Alysse	f f g	FG-FGA 4-9 5-11 6-12 1-3 4-8	1-1 1-2 4-6 1-2 1-4	2-4 1-2 2-2 0-0 0-0	0 0 0 0	3 5 1 1 8	5 1 1 8	3 4 0 0 3	11 12 18 3 9	1 1 1	0 3 0 4 1	0 0 0 4	1 1 0	30 28 34 24 28
Player Gardner, Ashley Franklin, Ashleigh Gregg, Amber Johnson, Kameisha Davis, Alysse Malone, Jermini	f f g	FG-FGA 4-9 5-11 6-12 1-3 4-8 0-3	1-1 1-2 4-6 1-2 1-4 0-1	2-4 1-2 2-2 0-0 0-0 3-6	0 0 0 0 0	Def 1 3 5 1 1 8 7	5 1 1 8 7	3 4 0 0 3 0	11 12 18 3 9	1 1 1 1 7	0 3 0 4 1	0 0 0 0 4 0	1 1 0 1 2	30 28 34 24 28 27
Player Gardner, Ashley Franklin, Ashleigh Gregg, Amber Johnson, Kameisha Abavis, Alysse Malone, Jermini Ansley, Kelsey	f f g	FG-FGA 4-9 5-11 6-12 1-3 4-8 0-3 1-1	FG-FGA 1-1 1-2 4-6 1-2 1-4 0-1 1-1	2-4 1-2 2-2 0-0 0-0 3-6 1-2	0 0 0 0 0 0 0 0	Def 1 3 5 1 1 8 7	5 1 1 8 7	3 4 0 0 3 0 0	11 12 18 3 9 3 4	1 1 1 7 0	0 3 0 4 1 0 0	0 0 0 0 4 0	1 1 0 1 2 0	30 28 34 24 28 27 2
Player Gardner, Ashley Franklin, Ashleigh Gregg, Amber Johnson, Kameisha Davis, Alysse Matunucha, Elsey Waturuocha, Ijeoma	f f g	FG-FGA 4-9 5-11 6-12 1-3 4-8 0-3 1-1 0-1	FG-FGA 1-1 1-2 4-6 1-2 1-4 0-1 1-1 0-0	2-4 1-2 2-2 0-0 0-0 3-6 1-2 0-0	0 0 0 0 0 0	Def 7 3 5 1 1 8 7 1	5 1 1 8 7 1	3 4 0 0 3 0 0	11 12 18 3 9 3 4 0	1 1 1 7 0	0 3 0 4 1 0 0	0 0 0 0 4 0 0	1 1 0 1 2 0	30 28 34 24 28 27 2 4
Player Gardner, Ashley Franklin, Ashleigh Franklin, Ashleigh Gregg, Amber Johnson, Kameisha Johnson, Kameisha Ashley, Jermini Ansley, Kelsey Auturuocha, Ijeoma Wright, Whitney	f f g	FG-FGA 4-9 5-11 6-12 1-3 4-8 0-3 1-1 0-1 0-3	FG-FGA 1-1 1-2 4-6 1-2 1-4 0-1 1-1 0-0 0-0	2-4 1-2 2-2 0-0 0-0 3-6 1-2 0-0 0-0	0 0 0 0 0 0 0 1	Def T 3 5 1 1 8 7 1 0 0	Fot 4 5 1 1 8 7 1 0 1	3 4 0 0 3 0 0 0	11 12 18 3 9 3 4 0	1 1 1 7 0 0	0 3 0 4 1 0 0 0	0 0 0 0 4 0 0 0	1 1 0 1 2 0 1	30 28 34 24 28 27 2 4
Player Gardner, Ashley Franklin, Ashleigh Franklin, Ashleigh Franklin, Ashleigh Franklin, Ashleigh Jergel Johnson, Kameisha Allysse Malone, Jermini Ansley, Kelsey Waturuocha, Ijeoma Windht, Whitney Thorman, Lyndi	f f g	FG-FGA 4-9 5-11 6-12 1-3 4-8 0-3 1-1 0-1 0-3 4-11	FG-FGA 1-1 1-2 4-6 1-2 1-4 0-1 1-1 0-0 0-0 0-1	2-4 1-2 2-2 0-0 0-0 3-6 1-2 0-0 0-0 1-1	0 0 0 0 0 0 0 1 2	Def 7 3 5 1 1 8 7 1 0 0	Fot 4 5 1 1 8 7 1 0 1 2	3 4 0 0 3 0 0 0 0 0 3	11 12 18 3 9 3 4 0 0	1 1 1 7 0 0 0	0 3 0 4 1 0 0 0	0 0 0 4 0 0 0	2 1 0 1 2 0 1 0 1	30 28 34 24 28 27 2 4 1 18
Player Gardner, Ashley Franklin, Ashleigh Gregg, Amber Johnson, Kameisha Abavis, Alfysse Handler, Jermini Ansley, Kelsey Waturuocha, Ijeoma Wright, Whitney Thorman, Lyndi Forcier, Corrie	f f g	FG-FGA 4-9 5-11 6-12 1-3 4-8 0-3 1-1 0-1 0-3 4-11 0-1	FG-FGA 1-1 1-2 4-6 1-2 1-4 0-1 1-1 0-0 0-0 0-1 0-0	2-4 1-2 2-2 0-0 0-0 3-6 1-2 0-0 0-0 1-1 0-0	0 0 0 0 0 0 0 1 2 0 0	Def 7 3 5 1 1 8 7 1 0 0	Fot 4 5 1 1 8 7 1 0 1 2 0	3 4 0 0 3 0 0 0 0 0 3 1	11 12 18 3 9 3 4 0 0 9	2 1 1 1 7 0 0 0 0	0 3 0 4 1 0 0 0 0	0 0 0 4 0 0 0 0	1 1 0 1 2 0 1 0 1	30 28 34 24 28 27 2 4 1 18 2
Player Gardner, Ashley Franklin, Ashleigh Franklin, Ashleigh Franklin, Ashleigh Franklin, Ashleigh Johnson, Kameisha Abavis, Alysse Malone, Jermini Ansley, Kelsey Waturuocha, Ijeoma Wright, Whitney Thorman, Lyndl Forcier, Corrie Focoper, Cori	f f g	FG-FGA 4-9 5-11 6-12 1-3 4-8 0-3 1-1 0-1 0-3 4-11	FG-FGA 1-1 1-2 4-6 1-2 1-4 0-1 1-1 0-0 0-0 0-1	2-4 1-2 2-2 0-0 0-0 3-6 1-2 0-0 0-0 1-1	0 0 0 0 0 0 0 1 2 0 0 0 0	Def 7 3 5 1 1 8 7 1 0 0 0	Fot 4 5 1 1 8 7 1 0 1 2 0 0 0	3 4 0 0 3 0 0 0 0 0 3	11 12 18 3 9 3 4 0 0	1 1 1 7 0 0 0	0 3 0 4 1 0 0 0 0 1	0 0 0 4 0 0 0	2 1 0 1 2 0 1 0 1	30 28 34 24 28 27 2 4 1 18
rz Player Gardner, Ashley Franklin, Ashleigh Gregg, Ambelsh Johnson, Kameisha Malone, Jermin Ansley, Kelsey Waturuocha, Ijeoma Windth, Wintey Thoman, Lyndi Forcier, Corrie Corrier	f f g	FG-FGA 4-9 5-11 6-12 1-3 4-8 0-3 1-1 0-3 4-11 0-1 0-0	FG-FGA 1-1 1-2 4-6 1-2 1-4 0-1 1-1 0-0 0-0 0-1 0-0 0-0	2-4 1-2 2-2 0-0 0-0 3-6 1-2 0-0 0-0 1-1 0-0	0 0 0 0 0 0 0 1 2 0 0	Def 1 3 5 1 1 8 7 1 0 0 0 0	Fot 4 5 1 1 8 7 1 0 1 2 0 0 4	3 4 0 0 3 0 0 0 0 3 1 1	11 12 18 3 9 3 4 0 0 9 0	2 1 1 1 7 0 0 0 0 0	0 3 0 4 1 0 0 0 0 1 0	0 0 0 4 0 0 0 0 0	2 1 0 1 2 0 1 0 1 0 0	30 28 34 24 28 27 2 4 1 18 2
Player Cardner, Ashley Franklin, Ashleigh Franklin, Ashleigh Franklin, Ashleigh Franklin, Ashleigh Jermini Johnson, Kameisha Malone, Jermini Ansley, Kelsey Waturuocha, Ijeoma Wight, Whitney Torcier, Corrie Forcier, Corrie	f f g	FG-FGA 4-9 5-11 6-12 1-3 4-8 0-3 1-1 0-1 0-3 4-11 0-1	FG-FGA 1-1 1-2 4-6 1-2 1-4 0-1 1-1 0-0 0-0 0-1 0-0	2-4 1-2 2-2 0-0 0-0 3-6 1-2 0-0 0-0 1-1 0-0	0 0 0 0 0 0 0 1 2 0 0 0 0	Def 1 3 5 1 1 8 7 1 0 0 0 0	Fot 4 5 1 1 8 7 1 0 1 2 0 0 4	3 4 0 0 3 0 0 0 0 0 3 1	11 12 18 3 9 3 4 0 0 9 0	2 1 1 1 7 0 0 0 0	0 3 0 4 1 0 0 0 0 1	0 0 0 4 0 0 0 0	1 1 0 1 2 0 1 0 1	30 28 34 24 28 27 2 4 1 18 2
sz Player 22 Gardner, Ashley 25 Gardner, Ashleigh 26 Franklin, Ashleigh 26 Gregg, Amber 21 Johnson, Kameisha 26 Davis, Alysse 27 Malone, Jesoma 28 Malone, Jesoma 28 Maturuscha, Jisoma 28 Maturuscha, Jisoma 29 Maturuscha, Jisoma 29 Maturuscha, Jisoma 29 Maturuscha, Jisoma 29 Maturuscha, Jisoma 20 Maturuscha, Jisoma 25 Cooper, Corrie 26 Cooper, Corri 27 Team 27 Totals 27 Matt 181 12-33 36.49	f f f g g g g g	FG-FGA 4-9 5-11 6-12 1-3 4-8 0-3 1-1 0-1 0-3 4-11 0-0 25-63	FG-FGA 1-1 1-2 4-6 1-2 1-4 0-1 1-1 0-0 0-0 0-1 0-0 0-0 9-18	2-4 1-2 2-2 0-0 0-0 3-6 1-2 0-0 0-0 1-1 0-0 0-0	0 0 0 0 0 0 0 0 0 0 0 0 0 0 0 0 0 0 0	Def T 3 5 1 1 8 7 1 0 0 0 0 2 28	Fot 4 5 1 1 8 7 1 0 0 4 3 3 4 3 9 3 9	3 4 0 0 3 0 0 0 0 3 1 1	11 12 18 3 9 3 4 0 0 9 0	2 1 1 1 7 0 0 0 0 0	0 3 0 4 1 0 0 0 0 1 0	0 0 0 4 0 0 0 0	2 1 1 0 1 2 0 1 0 1 0 0 0 0 0	30 28 34 24 28 27 2 4 1 18 2 2
Fig. Player 22 Gardner, Ashley 23 Gardner, Ashley 24 Franklin, Ashleigh 25 Gregg, Amber 25 Johnson, Kameisha 26 Davis, Alysse 27 Malone, Jermini 21 Ansley, Kelsey 20 Waturuocka, Jigeoma 22 Wright, Whitney 24 Thorman, Lyndi 25 Forcier, Corrie 25 Cooper, Cori 76 Mar Let Helf: 12-33 36-48 76 % 1s Helf: 12-33 36-49 76 % 1s Helf: 12-33 36-49	f f f g g g g g	FG-FGA 4-9 5-11 6-12 1-3 4-8 0-3 1-1 0-3 4-11 0-1 0-0 25-63 d half: 13 d half: 13	FG-FGA 1-1 1-2 4-6 1-2 1-4 0-1 1-1 0-0 0-0 0-1 0-0 0-0 9-18	2-4 1-2 2-2 0-0 0-0 3-6 1-2 0-0 0-0 1-1 0-0 0-0	0ff 1 0 0 0 0 0 0 0 0 1 1 2 0 0 0 2 6	Def T 3 5 1 1 8 7 1 0 0 0 0 0 0 2 2 8 5-63 3-63 3-64 3-64 3-64 3-64 3-64 3-64 3	Fot 4 5 1 1 8 7 1 0 0 1 2 0 0 4 334 39.50.	3 4 0 0 0 3 0 0 0 0 0 0 3 1 1 1	11 12 18 3 9 3 4 0 0 9 0	2 1 1 1 7 0 0 0 0 0	0 3 0 4 1 0 0 0 0 1 0	0 0 0 4 0 0 0 0	2 1 1 0 1 2 0 1 0 1 0 0 0 0 0	30 28 34 24 28 27 2 4 1 18 2 2 2
sz Player 22 Gardner, Ashley 25 Gardner, Ashleigh 26 Franklin, Ashleigh 26 Gregg, Amber 21 Johnson, Kameisha 26 Davis, Alysse 27 Malone, Jesoma 28 Malone, Jesoma 28 Maturuscha, Jisoma 28 Maturuscha, Jisoma 29 Maturuscha, Jisoma 29 Maturuscha, Jisoma 29 Maturuscha, Jisoma 29 Maturuscha, Jisoma 20 Maturuscha, Jisoma 25 Cooper, Corrie 26 Cooper, Corri 27 Team 27 Totals 27 Matt 181 12-33 36.49	f f f g g g g g	FG-FGA 4-9 5-11 6-12 1-3 4-8 0-3 1-1 0-1 0-3 4-11 0-0 25-63	FG-FGA 1-1 1-2 4-6 1-2 1-4 0-1 1-1 0-0 0-0 0-1 0-0 0-0 9-18	2-4 1-2 2-2 0-0 0-0 3-6 1-2 0-0 0-0 1-1 0-0 0-0	0 0 0 0 0 0 0 0 0 0 0 0 0 0 0 0 0 0 0	Def T 3 5 1 1 8 7 1 0 0 0 0 0 0 2 2 8 5-63 3-63 3-64 3-64 3-64 3-64 3-64 3-64 3	Fot 4 5 1 1 8 7 1 0 0 1 2 0 0 4 334 39.50.	3 4 0 0 0 3 0 0 0 0 0 0 3 1 1 1	11 12 18 3 9 3 4 0 0 9 0	2 1 1 1 7 0 0 0 0 0	0 3 0 4 1 0 0 0 0 1 0	0 0 0 4 0 0 0 0	2 1 1 0 1 2 0 1 0 1 0 0 0 0 0	30 28 34 24 28 27 2 4 1 18 2 2
rs Player 22 Gardner, Ashley 23 Gardner, Ashley 24 Gardner, Ashley 26 Franklin, Ashleigh 26 Gregg, Amber 27 Johnson, Kameisha 28 Malone, Jermini 28 Malone, Jermini 29 Maturuocha, Ijeoma 29 Wright, Whitney 30 Thorman, Lyndi 30 Thorman, Lyndi 50 Cooper, Corrie 50 Cooper, Corri 70 Cooper, Corri 70 Wat Half: 12-33 364-97 57 % 1st Half: 4-7 57.18 57 % 1st Half: 4-7 57.19	f f f g g g g g g 6 2n 6 2n 6 2n innon	FG-FGA 4-9 5-11 6-12 1-3 4-8 0-3 1-1 0-1 0-3 4-11 0-0 25-63 half: 13 half: 5 d half: 5	FG-FGA 1-1 1-2 4-6 1-2 1-4 0-1 1-1 0-0 0-0 0-1 0-0 0-1 0-0 9-18 1-30 43.3 1-1 1-1 1-1 1-1 1-1 1-1 1-1 1-1 1-1 1-	2-4 1-2 2-2 0-0 0-0 3-6 1-2 0-0 0-0 1-1 0-0 0-0	0ff 1 0 0 0 0 0 0 0 0 1 1 2 0 0 0 2 6	Def T 3 5 1 1 8 7 1 0 0 0 0 0 0 2 2 8 5-63 3-63 3-64 3-64 3-64 3-64 3-64 3-64 3	Fot 4 5 1 1 8 7 1 0 0 1 2 0 0 4 334 39.50.	3 4 0 0 0 3 0 0 0 0 0 0 3 1 1 1	11 12 18 3 9 3 4 0 0 9 0	2 1 1 1 7 0 0 0 0 0	0 3 0 4 1 0 0 0 0 1 0	0 0 0 4 0 0 0 0	2 1 1 0 1 2 0 1 0 1 0 0 0 0 0	30 28 34 24 28 27 2 4 1 18 2 2 200
22 Gardner, Ashley on Franklin, Ashley on Franklin, Ashleigh 10 Gregg, Amber 12 Johnson, Kameisha 84 Davis, Alysse 13 Malone, Jermini 11 Ansley, Kelsey 10 Waturuocha, Ijeoma 22 Wirdht, Whitney 12 Wirdht, Whitney 12 Gooper, Contra 12 Gooper, Contra 13 Gooper, Contra 14 Gooper, Contra 14 Gooper, Contra 15 Gooper, Contr	f f f g g g g g g 6 2n 6 2n 6 2n innon	FG-FGA 4-9 5-11 6-12 1-3 4-8 0-3 1-1 0-1 0-3 4-11 0-0 25-63 half: 13 half: 5 d half: 5	FG-FGA 1-1 1-2 4-6 1-2 1-4 0-1 1-1 0-0 0-0 0-1 0-0 0-1 0-0 9-18 1-30 43.3 1-1 1-1 1-1 1-1 1-1 1-1 1-1 1-1 1-1 1-	2-4 1-2 2-2 0-0 0-0 3-6 1-2 0-0 0-0 1-1 0-0 0-0	0ff 1 0 0 0 0 0 0 0 0 1 1 2 0 0 0 2 6	Def T 3 5 1 1 8 7 1 0 0 0 0 0 0 2 2 8 5-63 3-63 3-64 3-64 3-64 3-64 3-64 3-64 3	Fot 4 5 1 1 8 7 1 0 0 1 2 0 0 4 334 39.50.	3 4 0 0 0 3 0 0 0 0 0 0 3 1 1 1	11 12 18 3 9 3 4 0 0 9 0	2 1 1 1 7 0 0 0 0 0	0 3 0 4 1 0 0 0 0 1 0	0 0 0 4 0 0 0 0	2 1 1 0 1 2 0 1 0 1 0 0 0 0 0	30 28 34 24 28 27 2 4 1 18 2 2 2
se Player 22 Gardner, Ashley 23 Gardner, Ashleigh 26 Franklin, Ashleigh 26 Gregg, Amber 27 Gardner, Ashleigh 27 Gardner, Ashleigh 28 Davis, Alyse 28 Malone, Jermini 29 Marturuocha, Ijeoma 29 Wright, Whitney 20 Wright, Whitney 20 Forcier, Corrie 20 Cooper, Corri 20 Cooper, Corri 27 Totals 27 Totals 28 Forcier, Corrie 29 Cooper, Corri 20 Cooper, Cooper, Corri 20 Cooper, Cooper, Cooper, C	f f f g g g g g g 6 2n 6 2n 6 2n innon	FG-FGA 4-9 5-11 6-12 1-3 4-8 0-3 1-1 0-1 0-3 4-11 0-0 25-63 half: 13 half: 5 d half: 5	FG-FGA 1-1 1-2 4-6 1-2 1-4 0-1 1-1 0-0 0-0 0-1 0-0 0-1 0-0 9-18 1-30 43.3 1-1 1-1 1-1 1-1 1-1 1-1 1-1 1-1 1-1 1-	2-4 1-2 2-2 0-0 0-0 3-6 1-2 0-0 0-0 1-1 0-0 0-0	0ff 1 0 0 0 0 0 0 0 0 1 1 2 0 0 0 2 6	Def T 3 5 1 1 8 7 1 0 0 0 0 0 0 2 2 8 5-63 3-63 3-64 3-64 3-64 3-64 3-64 3-64 3	Fot 4 5 1 1 8 7 1 0 0 1 2 0 0 4 334 39.50.	3 4 0 0 0 3 0 0 0 0 0 0 3 1 1 1	11 12 18 3 9 3 4 0 0 9 0	2 1 1 1 7 0 0 0 0 0	0 3 0 4 1 0 0 0 0 1 0	0 0 0 4 0 0 0 0	2 1 1 0 1 2 0 1 0 1 0 0 0 0 0	30 28 34 24 28 27 2 4 1 18 2 2 200
re Player 22 Gardner, Ashley 26 Grander, Ashley 26 Grander, Ashley 26 Grander, Ashley 26 Grander, Ashley 27 Johnson, Kamesha 28 Malone, Jermin 28 Malone, Jermin 28 Malone, Jermin 29 Malone, Jermin 29 Malone, Jermin 29 Malone, Jermin 20 Malone, Jermin 20 Torcier, Cornie 25 Groter, Cornie 26 Groter, Cornie 26 Groter, Cornie 27 FW 18 1816 12-33 36-48 27 FW 1816 4-7 57.19 27 FW 1816 4-7 57.19 28 Malones, Deat Die, Richel 4-7 57.19 28 Malones, Deat	f f f g g g g g g 6 2n 6 2n 6 2n innon	FG-FGA 4-9 5-11 6-12 1-3 4-8 0-3 1-1 0-1 0-3 4-11 0-1 0-0 25-63 d half: 13 d half: 5 d half: 5 d half: 15	FG-FGA 1-1 1-2 4-6 1-2 1-4 0-1 1-1 0-0 0-0 0-1 0-0 0-1 0-0 9-18 1-30 43.3 1-1 60.6	2-4 1-2 2-2 0-0 0-0 3-6 1-2 0-0 0-0 1-1 0-0 0-0	0ff 1 0 0 0 0 0 0 0 0 1 1 2 0 0 0 2 6	Def T 3 5 1 1 8 7 1 0 0 0 0 0 0 2 2 8 5-63 3-63 3-64 3-64 3-64 3-64 3-64 3-64 3	Fot 4 5 1 1 8 7 1 0 0 1 2 0 0 4 334 39.50.	3 4 0 0 0 3 0 0 0 0 0 0 3 1 1 1	11 12 18 3 9 3 4 0 0 9 0	2 1 1 1 1 7 7 0 0 0 0 0 0 0	0 3 0 4 1 0 0 0 0 1 0	0 0 0 4 0 0 0 0	2 1 1 0 1 2 0 1 0 1 0 0 0	30 28 34 24 28 27 2 4 1 18 2 2 200
Is Player 12 Gardner, Astriey 22 Gardner, Astriey 6 Franklin, Astrieigh 6 Franklin, Astrieigh 6 Franklin, Astrieigh 7 Gardner, Janes 7 Gardner, Janes 7 Gardner, Corrie 7 Googer, Corrie 7 Googer, Corrie 7 Googer, Corrie 7 Googer, Corrie 7 Gardner, Astrieigh 7 Gardner, Corrie 8 Googer, Corrie 9 Googer, Corri 10 Gardner, Corrie 10 10 Gardner, Corri	f f f g g g g g g g g g g g g g g g g g	FG-FGA 4-9 5-11 6-12 1-3 4-8 0-3 1-1 0-1 0-3 4-11 0-1 0-0 25-63 d half: 13 d half: 6 Britton S ione. UTS	FG-FGA 1-1 1-2 4-6 1-2 1-4 0-1 1-1 0-0 0-0 0-0 0-0 9-18 1-30 43.3 11 45.5 10 60.0 A-None.	2-4 1-2 2-2 0-0 0-0 3-6 1-2 0-0 0-0 1-1 0-0 0-0	0ff 1 0 0 0 0 0 0 0 0 0 0 1 2 0 0 2 6 6	Def T 3 5 1 1 8 7 1 0 0 0 2 2 8: 5-63 9-18 Points	Fot 4 5 1 1 8 7 1 0 0 4 4 334 39. 58.	3 4 0 0 0 3 0 0 0 0 0 3 1 1 1 1 5 7% 8%	11 12 18 3 9 3 4 0 0 9 0 0 0 0 0	2 1 1 1 1 7 7 0 0 0 0 0 0	0 3 0 4 1 0 0 0 0 1 1 2 12	0 0 0 0 4 0 0 0 0 0 0 0 0 0	2 1 1 0 1 2 0 1 0 1 0 0 9	30 28 34 24 28 27 2 4 1 18 2 2 2 2 200 Deadbal ebound 2,1
rs Player 22 Gardner, Ashley 23 Gardner, Ashley 24 Gardner, Ashley 26 Franklin, Ashleigh 26 Gregg, Amber 27 Johnson, Kameisha 28 Malone, Jermini 28 Malone, Jermini 29 Maturuocha, Ijeoma 29 Wright, Whitney 30 Thorman, Lyndi 30 Thorman, Lyndi 50 Cooper, Corrie 50 Cooper, Corri 70 Cooper, Corri 70 Wat Half: 12-33 364-97 57 % 1st Half: 4-7 57.18 57 % 1st Half: 4-7 57.19	f f f g g g g g g g g g 6 2n 6 2n 6 2n innon iristi-l	FG-FGA 4-9 5-11 6-12 1-3 4-8 0-3 1-1 0-1 0-3 4-11 0-1 0-0 25-63 d half: 13 d half: 5 done. UTS	FG-FGA 1-1 1-2 4-6 1-2 1-4 0-1 1-1 0-0 0-0 0-1 0-0 0-0 9-18 1-30 43.3 1-11 45.5 10 60.0 herry A-None.	2-4 1-2 2-2 0-0 0-0 3-6 1-2 0-0 0-0 1-1 0-0 0-0	0ff 1 0 0 0 0 0 0 0 0 0 0 2 0 6 ne: 2 6	Def T 3 5 1 1 8 7 1 0 0 0 0 2 2 8 5-63 9-18 0-17	Fot 4 5 1 1 8 7 1 0 0 4 4 334 39. 58.	3 4 0 0 0 3 0 0 0 0 0 0 0 3 1 1 1 1 5 7% 8 8%	11 12 18 3 9 3 4 0 0 9 0 0	2 1 1 1 1 7 0 0 0 0 0 0 0	0 3 0 4 1 0 0 0 0 1 1 2 12	0 0 0 0 4 0 0 0 0 0 0 0 0	2 1 1 0 1 2 0 0 1 1 0 0 0 9 P R R R R R R R R R R R R R R R R R R	30 28 34 24 28 27 2 4 1 18 2 2 2 200 200 201 201 201 201 201 201 2

Game 16 UTSA 66 Stephen F. Austin 56 Jan. 15, 2011 Johnson Center

NACOGDOCHES — Senior Amber Gregg scored a game-high 20 points and UTSA led from start to finish in a 66-56 victory at Stephen F. Austin on Saturday night at Johnson Center. The win was the Roadrunners' first away from the Convocation Center.



Game 19 Sam Houston State 66 UTSA 75 Jan. 29, 2011 Convocation Center

SAN ANTONIO — The UTSA women's basketball team raced out to a 22-point first-half lead and held off a second-half charge by Sam Houston State en route to a 75-66 victory on Saturday at the Convocation Center.

Sa	m Houston State 66 •	11	-10, 5 Total	2 SLC 3-Ptr		Dok	noun	de							
::	Plaver		FG-FGA		FT-FTA				PF	TP	Α	то	RIk	SH	Min
10	Martin, Britni	f	4-11	4-8	3-4	2	2	4	3	15	2	4	0	3	38
14	Davis, Clarke	f	0-3	0-0	3-8	8	0	8	3	3	2	1	1	1	32
30	Thomas, Sequeena	f	6-22	2-7	0-2	3	3	6	4	14	3	6	2	0	38
11	Echols, Khamra	q	5-20	2-7	6-8	5	4	9	1	18	4	4	0	4	39
34	Smith, Chanice	g	5-10	0-3	1-4	2	0	2	4	11	0	1	0	2	23
03	Johnson, Jasmine		1-2	1-1	0-0	0	4	4	2	3	1	1	0	1	17
04	Thomas, Jaleesa		0-0	0-0	0-0	0	0	0	1	0	0	0	0	0	1
15	Wombles, Devin		0-0	0-0	0-0	0	0	0	0	0	0	0	0	0	2
33			0-2	0-0	0-0	1	0	1	0	0	0	0	0	0	3
42	Austin, Terrah		1-1	0-0	0-0	1	0	1	3	2	0	0	0	0	7
_	Team Totals		22-71	0.00	42.26		14	5 40	24		12	17	3	11	200
	TOLdIS		22-/1	9-26	13-26	20	144	40	21	00	12	1/	- 2	11	200
3Ft	6 % 1st Half: 6-15 40.0%	2nc	I half: 12 I half: 3- I half: 9- Total	11 27.3	1% Gar	ne: !		50	.6%						
3F0 F	6 % 1st Half: 6-15 40.0% 6 % 1st Half: 4-10 40.0% SA 75 • 9-10, 5-1 SLC Player	2nc 2nc	half: 3- half: 9- Total FG-FGA	11 27.1 16 56.3 3-Ptr FG-FGA	9% Gar 9% Gar FT-FTA	ne: 1	9-26 3-26 soun Def	34 50 ds Tot	.6% .0%	TP		то		Sti	7,2 Min
3F6 F U1	\$ % 1st Half: 6-15 40.0% \$ % 1st Half: 4-10 40.0% SA 75 • 9-10, 5-1 SLC Player Gardner, Ashley	2nd 2nd	half: 3- half: 9- Total FG-FGA 5-8	11 27.3 16 56.3 3-Ptr FG-FGA 0-1	FT-FTA	Ret Off	9-26 3-26 soun Def	34 50 ds Tot	.6% .0% PF	10	1	7	1	Sti 0	Min 37
3F6 F U1 ## 22 34	3 % 1st Half: 6-15 40.0% 1 % 1st Half: 4-10 40.0% SA 75 • 9-10, 5-1 SLC Player Gardner, Ashley Thorman, Lyndi	2nd 2nd f	Total FG-FGA 5-8 3-5	3-Ptr FG-FGA 0-1 0-0	FT-FTA 0-0 2-4	Ret Off	9-26 3-26 soun Def 6 4	34 50 ds Tot 7	.6% .0% PF 3	10 8	1	7	1	Sti 0	Min 37
3F(F U1 ## 22 34 40	3 % 1st Half: 6-15 40.0% f % 1st Half: 4-10 40.0% (SA 75 • 9-10, 5-1 SLC Player Gardner, Ashley Thorman, Lyndi Franklin, Ashleigh	f f f	Total FG-FGA 5-8 3-5 2-5	3-Ptr FG-FGA 0-1 0-0 0-1	FT-FTA 0-0 2-4 4-4	Ret Off	9-26 3-26 soun Def 6 4	34 50 ds Tot 7 5	.6% .0% PF 3 2 5	10 8 8	0 3	7 3 4	0 0	Stl 0 0 3	Min 37 17 38
3F4 F 22 34 40 10	3 % 12 Half: 6-15 40.0% f % 12 Half: 4-10 40.0% SA 75 ● 9-10, 5-1 SLC Player Gardner, Ashley Thorman, Lyndi Franklin, Ashleigh Gregg, Amber	f f f	Total FG-FGA 5-8 3-5 2-5 4-10	3-Ptr FG-FGA 0-1 0-0 0-1 0-3	FT-FTA 0-0 2-4 4-4 7-10	Ret Off 1 1 0	9-26 3-26 soun Def 6 4 4 1	34 50 ds Tot 7 5 5	.6% .0% PF 3 2 5	10 8 8 15	1 0 3 3	7 3 4 1	1 0 0	Stl 0 0 3 3 3	Min 37 17 38 37
3F4 F 22 34 40 10 24	% 1st Half: 6-15 40.0% f % 1st Half: 4-10 40.0% SA 75 • 9-10, 5-1 SLC Player Gardner, Ashley Thorman, Lyndi Franklin, Ashleigh Gregg, Amber Davis, Alysse	f f f	Total FG-FGA 5-8 3-5 2-5 4-10 5-6	3-Ptr FG-FGA 0-1 0-0 0-1 0-3 2-3	FT-FTA 0-0 2-4 4-4 7-10 1-1	Ret Off 1 1 1 0 0	9-26 3-26 soun Def 6 4 4 1 5	34 50 ds Tot 7 5 1	.6% .0% PF 3 2 5 1	10 8 8 15 13	1 0 3 3	7 3 4 1	0 0 0 0 3	Sti 0 0 3 3 2	Min 37 17 38 37 29
## 22 34 40 10 24 03	5% 1st Half: 6-15 40.0% % 1st Half: 4-10 40.0% SA 75 • 9-10, 5-1 SLC Player Gardner, Ashley Thorman, Lyndi Franklin, Ashleigh Gregg, Amber Davis, Alysse Malone, Jermini	f f f	Total FG-FGA 5-8 3-5 2-5 4-10 5-6 2-4	3-Ptr FG-FGA 0-1 0-0 0-1 0-3 2-3 0-1	FT-FTA 0-0 2-4 4-4 7-10 1-1 2-2	Ret Off 1 1 0 0 0 0	9-26 3-26 soun Def 6 4 1 5	34 50 ds Tot 7 5 1 5	.6% .0% PF 3 2 5 1 3 0	10 8 8 15 13 6	1 0 3 3 1 4	7 3 4 1 2 2	0 0 0 0 3 0	Stl 0 0 3 3 2 0	Min 37 17 38 37 29 13
3Fi F U1 22 34 40 10 24 03 12	5% 1st Half: 6-15 40.0% % 1st Half: 4-10 40.0% SA 75 • 9-10, 5-1 SLC Player Gardner, Ashley Thorman, Lyndi Franklin, Ashleigh Gregg, Amber Davis, Alysse Malone, Jermini Johnson, Kameisha	f f f	Total FG-FGA 5-8 3-5 2-5 4-10 5-6	3-Ptr FG-FGA 0-1 0-0 0-1 0-3 2-3	FT-FTA 0-0 2-4 4-4 7-10 1-1	Ret Off 1 1 1 0 0	9-26 3-26 soun Def 6 4 4 1 5	34 50 ds Tot 7 5 5 1 5 1	.6% .0% PF 3 2 5 1	10 8 8 15 13 6 7	1 0 3 3	7 3 4 1	0 0 0 0 3	Sti 0 0 3 3 2	Min 37 17 38 37 29
3F4 F U1 22 34 40 10 24 03 12 21	5% 1st Half: 6-15 40.0% Fi 1st Half: 4-10 40.0% SA 75 • 9-10, 5-1 SLC Player Gardner, Ashley Thorman, Lyndi Franklin, Ashleigh Gregg, Amber Davis, Alysse Malone, Jermini Johnson, Kameisha	f f f	Total FG-FGA 5-8 3-5 2-5 4-10 5-6 2-4 2-3	3-Ptr FG-FGA 0-1 0-0 0-1 0-3 2-3 0-1 1-1	FT-FTA 0-0 2-4 4-4 7-10 1-1 2-2 2-2	Ret Off 1 1 0 0 0 0 0	9-26 3-26 00un Def 6 4 4 1 5 1 1 3 0	34 50 ds Tot 7 5 1 5	.6% .0% PF 3 2 5 1 3 0	10 8 8 15 13 6	1 0 3 3 1 4 0	7 3 4 1 2 2 0	1 0 0 0 3 0	Sti 0 0 3 3 2 0 0	Min 37 17 38 37 29 13 7
3F4 F U1 22 34 40 10 24 03 12 21	1% 1st Mari: 6-15 40.0% 'Ns 1st Mari: 10 40.0% 'SA 75 • 9-10, 5-1 SLC Player Gardner, Ashley Thorman, Lyndi Franklin, Ashleigh Gregg, Amber Davis, Alysse Malone, Jermini Johnson, Kameisha Ansley, Kelsey Wright, Whitney Team	f f f	Total FG-FGA 5-8 3-5 2-5 4-10 5-6 2-4 2-3 4-5 0-0	3-Ptr FG-FGA 0-1 0-0 0-1 0-3 2-3 0-1 1-1 0-0 0-0	FT-FTA 0-0 2-4 4-4 7-10 1-1 2-2 2-2 0-0 0-0	Ret Off 1 1 1 0 0 0 0 0 0	9-26 3-26 soun Def 6 4 4 1 5 1 1 3 0 3	34 50 ds Tot 7 5 5 1 1 1 3 0 4	.6% .0% PF 3 2 5 1 3 0 0 5 2	10 8 8 15 13 6 7 8 0	1 0 3 3 1 4 0 0	7 3 4 1 2 2 0 2	1 0 0 0 3 0 0 1	Stil 0 0 3 3 2 0 0 0 1 0	Min 37 17 38 37 29 13 7 20 2
3F4 F U1 22 34 40 10 24 03 12 21	5% 1st Half: 6-15 40.0% Fo 1st Half: 4-10 40.0% SA 75 • 9-10, 5-1 SLC Player Gardner, Ashley Thorman, Lyndi Franklin, Ashleigh Gregg, Amber Davis, Alysmin Johnson, Kameisha Ansley, Kelsey Wright, Whitney	f f f	Total FG-FGA 5-8 3-5 2-5 4-10 5-6 2-4 2-3 4-5	3-Ptr FG-FGA 0-1 0-0 0-1 0-3 2-3 0-1 1-1 0-0 0-0	FT-FTA 0-0 2-4 4-4 7-10 1-1 2-2 2-2 0-0	Ret Off 1 1 1 0 0 0 0 0 0 0 0 0	9-26 3-26 00un Def 6 4 4 1 5 1 1 3 0	34 50 ds Tot 7 5 5 1 1 1 3 0	.6% .0% PF 3 2 5 1 3 0 0 5	10 8 8 15 13 6 7 8 0	1 0 3 3 1 4 0	7 3 4 1 2 2 0 2 0	1 0 0 0 3 0 0	Stil 0 0 3 3 2 0 0 0 1	Min 37 17 38 37 29 13 7 20 2
## 22 34 40 10 24 21 32 Fi	1% 1st Haif: 6-15 40,0% Na 75 • 9-10, 5-1 SLC Player Gardner, Ashley Thorman, Lyndi Gregg, Amber Davis, Alysenia Malone, Jermin Malone, Jermin Malone, Jermin Totals Totals With Haif Totals Wis Lat Haif: 17-27 63,0% San 14 Haif: 17-27 63,0%	f f f g g	Total FG-FGA 5-8 3-5 2-5 4-10 5-6 2-4 2-3 4-5 0-0 27-46	3-Ptr FG-FGA 0-1 0-3 2-3 0-1 1-1 0-0 0-0 0-1	FT-FTA 0-0 2-4 4-4 7-10 1-1 2-2 2-2 0-0 0-0 18-23	Ret Off 1 1 1 1 0 0 0 0 0 0 1 4 4 ne: 2	9-26 3-26 3-26 50un Def 6 4 4 1 1 1 3 0 3 28	34 50 ds Tot 7 5 5 1 1 3 0 4 32	.6% .0% PF 3 2 5 1 3 0 0 5 2	10 8 8 15 13 6 7 8 0	1 0 3 3 1 4 0 0	7 3 4 1 2 2 0 2 0 1	1 0 0 0 3 0 0 1	Stil 0 0 0 3 3 2 0 0 0 1 0 9	Min 37 17 38 37 29 13 7 20 2
## 22 34 40 10 24 21 32 FF 3FF	1% 1st Harf: 6-15 40.0% SA 75 • 9-10, 5-1 SLC Player Gardner, Ashley Thorman, Lyndi Thorman, Lyndi Gregg, Amber Davis, Alysse Malone, Jermini Johnson, Kameisha Ansley, Kelsey Wright, Whitney Team Totals % 1st Harf: 17-27 63.0% % 1st Harf: 17-27 63.0% % 1st Harf: 17-27 63.0%	f f f g g	Total FG-FGA 5-8 3-5 2-5 4-10 5-6 2-4 4-5 0-0 27-46 thalf: 10	3-Ptr FG-FGA 0-1 0-0 0-1 1-1 0-0 0-0 3-10 3-10	FT-FTA 0-0 2-4 4-4 7-10 1-1 2-2 0-0 0-0 18-23	Ret Off 1 1 1 0 0 0 0 0 0 1 4 4 ne: 2 2 ne:	9-26 3-26 3-26 00un Def 6 4 4 1 5 1 1 3 0 3 28 7-46 3-10	34 50 ds Tot 7 5 5 1 1 3 0 4 32 58 30	PF 3 2 5 1 3 0 0 5 2 21 .7% .0%	10 8 8 15 13 6 7 8 0	1 0 3 3 1 4 0 0	7 3 4 1 2 2 0 2 0 1	1 0 0 0 3 0 0 1	Stil 0 0 0 3 3 2 0 0 0 1 0 9	Min 37 17 38 37 29 13 7 20 2
## 22 34 40 10 24 21 32 FF 3FF	1% 1st Harf: 6-15 40.0% SA 75 • 9-10, 5-1 SLC Player Gardner, Ashley Thorman, Lyndi Thorman, Lyndi Gregg, Amber Davis, Alysse Malone, Jermini Johnson, Kameisha Ansley, Kelsey Wright, Whitney Team Totals % 1st Harf: 17-27 63.0% % 1st Harf: 17-27 63.0% % 1st Harf: 17-27 63.0%	f f f g g	Total FG-FGA 5-8 3-5 2-5 4-10 5-6 2-4 4-5 0-0 27-46 thalf: 10	3-Ptr FG-FGA 0-1 0-3 2-3 0-1 1-1 0-0 0-0 0-1	FT-FTA 0-0 2-4 4-4 7-10 1-1 2-2 0-0 0-0 18-23	Ret Off 1 1 1 1 0 0 0 0 0 0 1 4 4 ne: 2	9-26 3-26 3-26 00un Def 6 4 4 1 5 1 1 3 0 3 28 7-46 3-10	34 50 ds Tot 7 5 5 1 1 3 0 4 32 58 30	PF 3 2 5 1 3 0 0 5 2 21 .7% .0%	10 8 8 15 13 6 7 8 0	1 0 3 3 1 4 0 0	7 3 4 1 2 2 0 2 0 1	1 0 0 0 3 0 0 1	Stil 0 0 0 3 3 2 0 0 0 1 0 9	Min 37 17 38 37 29 13 7 20 2
3F6 F 22 34 40 10 24 12 21 32 F6 3F6 F	1% 1st Haif: 6-15 40.0% NA 75 * 9-10, 5-1 SLC Player Gardner, Ashley Thorman, Lyndi Thorman, Lyndi Teraklin, Ashleigh Davis, Alysse Malone, Jermini Johnson, Kameisha Ansley, Kelsey Wright, Whitney Team Team Team Team New York New	f f f g g	Total FG-FGA 3-5 3-5 2-5 4-10 5-6 2-4 2-3 4-5 0-0 27-46 bhalf: 10 bhalf: 10 bhalf: 14 shington,	3-Ptr FG-FGA 0-1 0-0 0-1 0-3 2-3 0-1 1-1 0-0 0-0 3-10	FT-FTA 0-0 2-4 4-4 7-10 1-1 2-2 2-2 0-0 0-0 18-23 9% Gar	Ret Off 1 1 1 0 0 0 0 0 0 1 4 4 ne: 2 2 ne:	9-26 3-26 3-26 00un Def 6 4 4 1 5 1 1 3 0 3 28 7-46 3-10	34 50 ds Tot 7 5 5 1 1 3 0 4 32 58 30	PF 3 2 5 1 3 0 0 5 2 21 .7% .0%	10 8 8 15 13 6 7 8 0	1 0 3 3 1 4 0 0	7 3 4 1 2 2 0 2 0 1	1 0 0 0 3 0 0 1	Stil 0 0 0 3 3 2 0 0 0 1 0 9	Min 37 17 38 37 29 13 7 20 2
3F6 F 22 34 40 10 24 3F6 F 3F6 F Office C	1% 1st Haff: 6-15 40.0% In the Interference of the Interference of the Interference of Interfe	f f f g g	Total FG-FGA 3-5 3-5 2-5 4-10 5-6 2-4 2-3 4-5 0-0 27-46 bhalf: 10 bhalf: 10 bhalf: 14 shington,	3-Ptr FG-FGA 0-1 0-0 0-1 0-3 2-3 0-1 1-1 0-0 0-0 3-10	FT-FTA 0-0 2-4 4-4 7-10 1-1 2-2 2-2 0-0 0-0 18-23 9% Gar	Ret Off 1 1 1 0 0 0 0 0 0 1 4 4 ne: 2 2 ne:	9-26 3-26 3-26 00un Def 6 4 4 1 5 1 1 3 0 3 28 7-46 3-10	34 50 ds Tot 7 5 5 1 1 3 0 4 32 58 30	PF 3 2 5 1 3 0 0 5 2 21 .7% .0%	10 8 8 15 13 6 7 8 0	1 0 3 3 1 4 0 0	7 3 4 1 2 2 0 2 0 1	1 0 0 0 3 0 0 1	Stil 0 0 0 3 3 2 0 0 0 1 0 9	Min 37 17 38 37 29 13 7 20 2
3Fr 22 34 40 10 24 03 12 21 32 Fr 3Fr Fec Atto	% is stelled: 615 400% SA 75 • 9-10, 5-1 SLC Player Thorman, Lyndi Thorman Jane Malore, Jermini Johnson, Kameisha Malore, Jermini Johnson, Kameisha Malore, Malore Windh, Withtey Tictals % is telled: 1-24 6.10% % is telled: 1-24 6.10% % is telled: 4-4 100.0 % is telled: 4-5 100.0 % is telled: 4-	f f f g g	Total FG-FGA 5-8 3-5 2-5 4-10 5-6 2-4 4-5 0-0 27-46 half: 10 half: 10 half: 10 half: 10 half: 10 half: 10	3-Ptr FG-FGA 0-1 0-0 0-1 1-1 0-0 0-1 1-1 1-1 0-0 0-0	FT-FTA 0-0 2-4 4-4 7-10 1-1 2-2 2-2 0-0 0-0 18-23 9% Gar	Ret Off 1 1 1 0 0 0 0 0 0 1 4 4 ne: 2 2 ne:	9-26 3-26 3-26 00un Def 6 4 4 1 5 1 1 3 0 3 28 7-46 3-10	34 50 ds Tot 7 5 5 1 1 3 0 4 32 58 30	PF 3 2 5 1 3 0 0 5 2 21 .7% .0% .3%	10 8 8 15 13 6 7 8 0	1 0 3 3 1 4 0 0 0	7 3 4 1 2 2 0 2 0 2 0 1 22	1 0 0 0 3 0 0 1 0	5tt 0 0 3 3 2 0 0 1 0 0 9	Min 37 17 38 37 29 13 7 20 2
## 22 34 40 10 24 03 12 21 32 Fit Section	% is stelled: 615 400% SA 75 • 9-10, 5-1 SLC Player Thorman, Lyndi Thorman Jane Malore, Jermini Johnson, Kameisha Malore, Jermini Johnson, Kameisha Malore, Malore Windh, Withtey Tictals % is telled: 1-24 6.10% % is telled: 1-24 6.10% % is telled: 4-4 100.0 % is telled: 4-5 100.0 % is telled: 4-	f f f g g 2nc	Total FG-FGA 5-8 3-5 4-10 5-6 2-4 4-5 0-0 Half: 10 Half: 14 shington, one. UTSJ	3-Ptr FG-FGA 0-1 0-0 0-1 0-3 2-3 0-1 1-1 0-0 0-0 3-10	FT-FTA 0-0 2-4 4-4 7-10 1-1 2-2 2-2 0-0 0-0 18-23 9% Gar	Ret Off 1 1 1 0 0 0 0 0 0 1 4 4 ne: 2 2 ne:	9-26 3-26 3-26 00un Def 6 4 4 1 5 1 1 3 0 3 28 7-46 3-10	34 50 ds Tot 7 5 5 1 1 3 0 4 32 5 8 30 78	PF 3 2 5 1 3 0 0 5 2 21 .7% .0%	10 8 8 15 13 6 7 8 0	1 0 3 3 1 4 0 0 0	7 3 4 1 2 2 0 2 0 1	1 0 0 0 3 0 0 0 1 0	Stil 0 0 3 3 3 2 0 0 0 1 0 9 F	Min 37 17 38 37 29 13 7 20 2

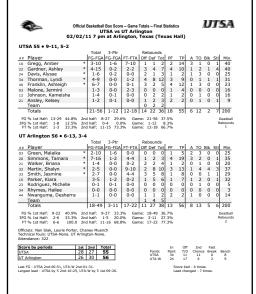
Game 17 Northwestern State 68 UTSA 80 Jan. 19, 2011 Convocation Center

SAN ANTONIO — Junior Ashley Gardner scored a career-high 19 points and the UTSA women's basketball team won its third consecutive game with an 80-68 victory against Northwestern State on Wednesday night.

		hwester t San Anto 2 SLC					enter)						
	10, 2-		,	100	ocum	0	cincij						
58 • 7-		2 SLC											
		3-Ptr			ound								
		FG-FGA			Def T		PF	TP	A	TO		Sti	Min
f	3-9	0-4	5-6	2	4	6	4	11	2	2	1	1	27
f	7-14	0-1	3-3	4		7	4	17		0		0	28
					3	3			5				40
						0							17
9					3				3				19
													19
													31
	2-0	0-0	0-0				3	10	1	1	1	-4	31
	25.62	2.20	16 10				22	60	12	15	2		200
	23-02	2-20	10-19	12	24 .	201	23	00	13	15	- 3	ગ	200
													leadbal
												R	ebound 2.2
0% 2nd	i halt:	8-9 88.9	3% Gan	ne: 1	6-19	84	.2%						2,2
SLC													
	Total	3.Dtr		Dak	mund	le							
			ET-ETA				DF	тр	Δ.	TO	RIV	sнl	Min
- f													23
													32
	4-11	1-4	2-3	1	2	3	1	11	5	4	0	3	40
	6-12	3-4	4-4	2	4	6	3	19	0	- 1	0	2	37
	6-13	3-8	2-2	0	7	7	0	17	1	1	4		29
9													21
	0-1	0-0	0-0	Ô	Ô	0	1	0	o.	Ô	0	ô	2
a	1-1	0-0	0-0	0	0	0	0	2	0	0	0	0	1
	1-4	0-1	5-6	1	0	1	3	7	0	1	0	1	8
	1-2	0-0	1-3	0	0	0	1	3	0	0	0	1	7
				2	2	4							
	27-61	8-20	18-26	9	26	35	16	80	11	12	- 5	10	200
201 2							201						
													ebound
													7
i state-n	ione. UT	om-wone.											
							In			2nd			
					Points NWI A		Paint 40			hanci 19			Bench 12
39	41	80			UTSA		26			12			22
								core t					
	1% 2nd	g 0-5 g 4-12 g 6-12 g 6-12 g 6-12 g 4-11 g 4-12 g 6-12 g 6	0 -5 0-4	0 0.5 0.4 0.0 0 4.12 2.7 8-10 0 1.2 0.0 0.0 1.3 0.0 0.0 1.4 0.0 0.0 1.5 0.0 0.0 25-62 2.20 16-19 25-62 2.20 16-19 25-62 2.20 16-19 25-62 2.20 16-19 25-62 2.20 16-19 25-62 2.20 16-19 25-62 2.20 16-19 25-62 2.20 16-19 25-62 2.20 16-19 25-62 2.20 16-19 25-62 2.20 16-19 25-62 2.20 16-19 25-62 2.20 2.20 25-62 25-62 25	0 0-5 0-4 0-0 0 0 0 0 0 0 0 0	0 - 5	0 0.5 0.4 0.0 0 0 0 0 0 0 0 0	0	0-5	g 0.5 0.4 0.0 0 0 0 2 0 0 g 4.12 2.7 8.10 2 3 4 18 g 4.12 2.7 2 3 10 g 5.7 2.7 2 3 10 g 5.7 2.7 3 3 3 g 5.7 2.7 3 3 g 5.7 2.7 3 3 g 5.7 2.7 3 g 5.7 2.7 3 g 5.7 2.7 g 5.7 3 g 5.7 3 g 5.7 3 g 5.7 3 g 5.7 g	0	0 - 5	9 0-5 0-4 0-0 0 0 0 0 2 0 0 1 0 0 2 0 0 0 1 0 0 0 0

Game 20 UTSA 55 UT Arlington 56 Feb. 2, 2011 Texas Hall

ARLINGTON — Tamara Simmons scored a game-high 19 points and UT Arlington snapped UTSA's five-game winning streak with a 56-55 victory on Wednesday night at Texas Hall.



Game 18 UTSA 69 Texas State 63 Jan. 22, 2011 Strahan Coliseum

SAN MARCOS — The UTSA women's basketball team used a 17-1 run over the final three minutes to erase a 10-point deficit and the Roadrunners picked up a thrilling 69-63 victory at I-35 rival Texas State on Saturday.

4	- Par	Official	Basketball U		e Game Texas			nal S	itatistii	S			U		3/19
		01/2	2/11 4 pm 8	t San Mar	cos, Texas	(Stra	han (Colis	eum)						
υT	SA 69 • 8-10, 4-1 S	LC													
			Total	3-Ptr		Ret	ooun	ds							
::	Player		FG-FGA	FG-FGA	FT-FTA	Off	Def	Tot	PF	TP	A	TO	Blk	StI	Min
34	Thorman, Lyndi	f	1-3	0-2	0-0	1	0	1	1	2	0	0	0	0	14
40	Franklin, Ashleigh	f	6-11	0-0	8-8	4	1	5	4	20	2	2	2	1	32
10	Gregg, Amber	q	2-13	1-5	3-4	0	3	3	3	8	7	3	0	1	37
22	Gardner, Ashley	q	6-17	1-5	1-3	3	7	10	2	14	2	4	1	3	40
24	Davis, Alysse	g	2-6	2-4	2-2	0	7	7	1	8	1	2	2	1	33
03	Malone, Jermini		1-2	1-2	6-6	0	1	1	3	9	2	3	0	3	16
12	Johnson, Kameisha		1-2	0-0	0-1	1	0	1	2	2	0	0	0	0	8
21	Ansley, Kelsey		1-3	0-0	0-2	1	1	2	4	2	0	1	0	0	11
32	Wright, Whitney		1-2	0-0	0-0	0	1	1	1	2	0	0	1	0	7
55			1-1	0-0	0-0	0	0	0	1	2	0	0	0	0	2
	Team				L	2	4	6					_	_	
	Totals		22-60	5-18	20-26	12	25	37	22	69	14	15	6	9	200
FI	i % 1st Half: 3-12 25.0 i % 1st Half: 3-5 60.0 kas State 63 • 5-12	1% 2ni	d half: 17	-6 33.1 -21 81.0		ne: !			.8% i.9%						3
			Total	3-Ptr		Ket	ooun	ds .							
	Player				FT-FTA			as Tot	PF	TP	А	то	Blk	Sti	Min
		f			FT-FTA				PF 2	TP	A 1	TO 1	Blk 0	Stl	Min 33
## 24	Player Ofoegbu, Chika Clinch, Demi	f	FG-FGA	FG-FGA		Off	Def	Tot 13 5		9 20		1 3			
## 24 32	Ofoegbu, Chika		FG-FGA 3-8	FG-FGA 0-0	3-5	Off 4 2 4	9 3 1	Tot 13 5 5	2 1 4	9 20 5	1 4	1 3 2	0 1 0	1 1 1	33 23 23
## 24 32 01	Ofoegbu, Chika Clinch, Demi	f	FG-FGA 3-8 6-7	FG-FGA 0-0 4-4	3-5 4-6	Off 4 2	Def 9 3	Tot 13 5 5 4	2 1 4 3	9 20 5 3	1 4 1	1 3 2 3	0 1 0	1 1 1	33 23 23 24
## 24 32 01 02	Ofoegbu, Chika Clinch, Demi Kalu, Verinus	f g	FG-FGA 3-8 6-7 2-11	FG-FGA 0-0 4-4 0-2	3-5 4-6 1-3	0ff 4 2 4 0 1	9 3 1 4	Tot 13 5 5 4 2	2 1 4 3 2	9 20 5 3 5	1 4 1 2	1 3 2 3 3	0 1 0 0	1 1 1 1	33 23 23
## 24 32 01 02 30	Ofoegbu, Chika Clinch, Demi Kalu, Verinus Kiel, Dawn	f g g	3-8 6-7 2-11 0-3	0-0 4-4 0-2 0-2	3-5 4-6 1-3 3-4	Off 4 2 4 0	9 3 1 4 1 2	Tot 13 5 5 4 2 2	2 1 4 3 2 2	9 20 5 3 5 7	1 4 1	1 3 2 3	0 1 0 0 0	1 1 1 1 1 1	33 23 23 24 28 14
## 24 32 01 02 30 03 04	Ofoegbu, Chika Clinch, Demi Kalu, Verinus Kiel, Dawn Krupa, Kelsey Ford, Diamond Johnson, India	f g g	FG-FGA 3-8 6-7 2-11 0-3 2-7 2-4 0-3	FG-FGA 0-0 4-4 0-2 0-2 1-3 0-2 0-2	3-5 4-6 1-3 3-4 0-0 3-4 0-0	0ff 4 2 4 0 1 0 0	9 3 1 4 1 2 0	Tot 13 5 5 4 2 2	2 1 4 3 2 2 2	9 20 5 3 5 7 0	1 4 1 2 2	1 3 2 3 3 1	0 1 0 0 0 0	1 1 1 1 1 1 2	33 23 23 24 28 14 15
## 24 32 01 02 30 03 04	Ofoegbu, Chika Clinch, Demi Kalu, Verinus Kiel, Dawn Krupa, Kelsey Ford, Diamond Johnson, India Douthit, Stephanie	f g g	FG-FGA 3-8 6-7 2-11 0-3 2-7 2-4 0-3 2-4	FG-FGA 0-0 4-4 0-2 0-2 1-3 0-2 0-2 1-2	3-5 4-6 1-3 3-4 0-0 3-4 0-0 0-0	0ff 4 2 4 0 1 0 0 0	9 3 1 4 1 2 0	Tot 13 5 5 4 2 2 0 0	2 1 4 3 2 2 2 5	9 20 5 3 5 7 0 5	1 4 1 2 2 1	1 3 2 3 3 1 0 4	0 1 0 0 0 0 0	1 1 1 1 1 2 0	33 23 23 24 28 14 15 14
## 24 32 01 02 30 03 04 05	Ofoegbu, Chika Clinch, Demi Kalu, Verinus Kiel, Dawn Krupa, Kelsey Ford, Diamond Johnson, India Douthit, Stephanie Dawson, Bree	f g g	FG-FGA 3-8 6-7 2-11 0-3 2-7 2-4 0-3 2-4 0-1	FG-FGA 0-0 4-4 0-2 0-2 1-3 0-2 0-2 1-2 0-1	3-5 4-6 1-3 3-4 0-0 3-4 0-0 0-0	0ff 4 2 4 0 1 0 0 0 0 0	9 3 1 4 1 2 0 0	Tot 13 5 5 4 2 2 0 0	2 1 4 3 2 2 2 5 0	9 20 5 3 5 7 0 5	1 4 1 2 2 1 1 0	1 3 2 3 3 1 0 4 0	0 1 0 0 0 0 0 0	1 1 1 1 1 2 0	33 23 23 24 28 14 15 14
## 24 32 01 02 30 03 04 05 11 21	Ofoegbu, Chika Clinch, Demi Kalu, Verinus Kiel, Dawn Krupa, Kelsey Ford, Diamond Johnson, India Douthit, Stephanie Dawson, Bree Brzozowski, Anna	f g g	FG-FGA 3-8 6-7 2-11 0-3 2-7 2-4 0-3 2-4 0-1 3-5	FG-FGA 0-0 4-4 0-2 0-2 1-3 0-2 0-2 1-2 0-1 0-0	3-5 4-6 1-3 3-4 0-0 3-4 0-0 0-0 0-0 3-4	0ff 4 2 4 0 1 0 0 0 0 0 0 3	9 3 1 4 1 2 0 0	Tot 13 5 4 2 2 0 0 1 4	2 1 4 3 2 2 2 5 0	9 20 5 3 5 7 0 5 0 9	1 4 1 2 2 1 1 0	1 3 2 3 3 1 0 4 0 2	0 1 0 0 0 0 0 0 0	1 1 1 1 1 2 0 0	33 23 23 24 28 14 15 14 3 17
24 32 01 02 30 03 04 05 11 21 33	Ofoegbu, Chika Clinch, Demi Kalu, Verinus Kiel, Dawn Krupa, Kelsey Ford, Diamond Johnson, India Douthit, Stephanie Dawson, Bree Brzozowski, Anna Shoemaker, Ashley	f g g	FG-FGA 3-8 6-7 2-11 0-3 2-7 2-4 0-3 2-4 0-1 3-5 0-0	FG-FGA 0-0 4-4 0-2 0-2 1-3 0-2 0-2 1-2 0-1 0-0 0-0	3-5 4-6 1-3 3-4 0-0 3-4 0-0 0-0 0-0 3-4 0-0	0ff 4 2 4 0 1 0 0 0 0 0 0 0 0	9 3 1 4 1 2 0 0 1 1	Tot 13 5 4 2 2 0 0 1 4 0	2 1 4 3 2 2 2 5 0 0	9 20 5 3 5 7 0 5 0 9	1 4 1 2 2 1 1 0 0	1 3 2 3 3 1 0 4 0 2	0 1 0 0 0 0 0 0 0	1 1 1 1 1 2 0 0 0	33 23 23 24 28 14 15 14 3 17
24 32 01 02 30 03 04 05 11 21 33	Ofoegbu, Chika Clinch, Demi Kalu, Verinus Kiel, Dawn Krupa, Kelsey Ford, Diamond Johnson, India Douthit, Stephanie Dawson, Bree Brzozowski, Anna Shoemaker, Ashley Ezeh, Ashley	f g g	FG-FGA 3-8 6-7 2-11 0-3 2-7 2-4 0-3 2-4 0-1 3-5	FG-FGA 0-0 4-4 0-2 0-2 1-3 0-2 0-2 1-2 0-1 0-0	3-5 4-6 1-3 3-4 0-0 3-4 0-0 0-0 0-0 3-4	Off 4 2 4 0 1 0 0 0 0 0 0 0 0	9 3 1 4 1 2 0 0 1 1 0	Tot 13 5 5 4 2 2 0 0 1 4 0 1	2 1 4 3 2 2 2 5 0	9 20 5 3 5 7 0 5 0 9	1 4 1 2 2 1 1 0	1 3 2 3 3 1 0 4 0 2	0 1 0 0 0 0 0 0 0	1 1 1 1 1 2 0 0	33 23 23 24 28 14 15 14 3 17
24 32 01 02 30 03 04 05 11 21 33	Ofoegbu, Chika Clinch, Demi Kalu, Verinus Kiel, Dawn Krupa, Kelsey Ford, Diamond Johnson, India Douthit, Stephanie Dawson, Bree Brzozowski, Anna Shoemaker, Ashley Ezeh, Ashley Team	f g g	FG-FGA 3-8 6-7 2-11 0-3 2-7 2-4 0-3 2-4 0-1 3-5 0-0	FG-FGA 0-0 4-4 0-2 0-2 1-3 0-2 0-2 1-2 0-1 0-0 0-0	3-5 4-6 1-3 3-4 0-0 3-4 0-0 0-0 3-4 0-0	Off 4 2 4 0 1 0 0 0 0 0 0 0 0 1	9 3 1 4 1 2 0 0 1 1 0 4	Tot 13 5 5 4 2 2 0 0 1 4 0 1 5	2 1 4 3 2 2 2 5 0 0 0 2	9 20 5 3 5 7 0 5 0 9	1 4 1 2 2 1 1 0 0 0	1 3 2 3 3 1 0 4 0 2 0 2	0 0 0 0 0 0 0 0 0	1 1 1 1 1 1 2 0 0 0 0	33 23 24 28 14 15 14 3 17 2
24 32 01 02 30 03 04 05 11 21 33 45	Ofoegbu, Chika Clinch, Demi Kalu, Verinus Kiel, Dawn Krupa, Kelsey Ford, Diamond Johnson, India Douthit, Stephanie Dawson, Bree Brzozowski, Anna Shoemaker, Ashley Ezeh, Ashley Team Totals	f 9 9 9	FG-FGA 3-8 6-7 2-11 0-3 2-7 2-4 0-3 2-4 0-1 3-5 0-0 0-0	FG-FGA 0-0 4-4 0-2 0-2 1-3 0-2 0-2 1-2 0-1 0-0 0-0 0-0	3-5 4-6 1-3 3-4 0-0 3-4 0-0 0-0 3-4 0-0 0-0	Off 4 2 4 0 1 0 0 0 0 0 3 0 0 1 1 5	Def 9 3 1 4 1 2 0 0 1 1 1 0 1 4 2 7	Tot 13 5 5 4 2 2 0 0 1 4 0 1 5 5 4 4 2 2 2 4 4 4 4 4 4 4 4 4 4 4 4 4	2 1 4 3 2 2 2 5 0 0 0 2	9 20 5 3 5 7 0 5 0 9	1 4 1 2 2 1 1 0 0	1 3 2 3 3 1 0 4 0 2 0 2	0 1 0 0 0 0 0 0 0	1 1 1 1 1 1 1 2 0 0 0 0 0	33 23 23 24 28 14 15 14 3 17 2 4
24 32 01 02 30 03 04 05 11 21 33 45	Ofoegbu, Chika Clinch, Demi Kalu, Verinus Kiel, Dawn Krupa, Kelsey Ford, Diamond Johnson, India Douthit, Stephanie Dawson, Bree Brzozowski, Anna Shoemaker, Ashley Ezeh, Ashley Team	f g g g	FG-FGA 3-8 6-7 2-11 0-3 2-7 2-4 0-3 2-4 0-1 3-5 0-0 0-0	FG-FGA 0-0 4-4 0-2 0-2 1-3 0-2 0-2 1-2 0-1 0-0 0-0 6-18	3-5 4-6 1-3 3-4 0-0 3-4 0-0 0-0 3-4 0-0 0-0 17-26	Off 4 2 4 0 1 0 0 0 0 0 3 0 0 1 1 5	Def 9 3 1 4 1 2 0 0 1 1 1 0 1 4 2 7 1 1 1 1 1 1 1 1 1 1 1 1 1	Tot 13 5 5 4 2 2 2 0 0 1 4 0 1 5 5 4 2 2 2 2 4 4 0 1 4 0 1 1 1 1 1 1 1 1 1 1 1 1 1 1	2 1 4 3 2 2 2 5 0 0 0 2	9 20 5 3 5 7 0 5 0 9	1 4 1 2 2 1 1 0 0 0	1 3 2 3 3 1 0 4 0 2 0 2	0 0 0 0 0 0 0 0 0	1 1 1 1 1 1 1 2 0 0 0 0 0	33 23 24 28 14 15 14 3 17 2 4
## 24 32 01 02 30 03 04 05 11 21 33 45	Ofoegbu, Chika Clinch, Demi Kalu, Verinus Kiel, Dawn Krupa, Kelsey Ford, Diamond Johnson, India Douthit, Stephanie Dawson, Bree Brzozowski, Anna Shoemaker, Ashley Ezeh, Ashley Team Totals	f g g g g g	FG-FGA 3-8 6-7 2-11 0-3 2-7 2-4 0-3 2-4 0-1 3-5 0-0 0-0	FG-FGA 0-0 4-4 0-2 0-2 1-3 0-2 0-2 1-2 0-1 0-0 0-0 6-18	3-5 4-6 1-3 3-4 0-0 3-4 0-0 0-0 3-4 0-0 0-0 17-26	Off 4 2 4 0 1 0 0 0 0 0 3 0 0 1 1 5	Def 9 3 1 4 1 2 0 0 1 1 0 1 4 27 10-53 6-18	Tot 13 5 5 4 2 2 0 0 1 4 4 0 1 5 5 3 4 4 2 2 3 4 4 4 3 4 4 3 4 4 4 4 4 4 4	2 1 4 3 2 2 2 5 0 0 0 2 2 2 5 0 0 2 2	9 20 5 3 5 7 0 5 0 9	1 4 1 2 2 1 1 0 0 0	1 3 2 3 3 1 0 4 0 2 0 2	0 0 0 0 0 0 0 0 0	1 1 1 1 1 1 1 2 0 0 0 0 0	33 23 23 24 28 14 15 14 3 17 2 4
24 32 01 02 30 03 04 05 11 21 33 45 FG 3FG Tech	Ofoegbu, Chika Clinch, Demi Kalu, Verinus Kiel, Dawn Krupa, Kelsey Ford, Diamond Johnson, India Douthit, Stephanie Dawson, Bree Brozoowski, Anna Brozowski, Anna Brozoowski, Anna Brozowski, Anna Brozoowski, Anna	f g g g g g g g g g g g g g g g g g g g	FG-FGA 3-8 6-7 2-11 0-3 2-7 2-4 0-3 2-4 0-1 3-5 0-0 0-0 20-53 d half: 9 d half: 13 d, Keith India	FG-FGA 0-0 4-4 0-2 0-2 1-3 0-2 0-2 1-2 0-1 0-0 0-0 6-18 24 37.9 6-14 78.6	3-5 4-6 1-3 3-4 0-0 3-4 0-0 0-0 3-4 0-0 0-0 17-26	Off 4 2 4 4 0 1 1 0 0 0 0 0 3 0 0 1 1 1 5 ne: 2 ne:	Def 9 3 1 4 1 2 0 0 1 1 0 1 4 27 10-53 6-18	Tot 13 5 5 4 2 2 0 0 1 4 4 0 1 5 5 3 4 4 2 2 3 4 4 4 3 4 4 3 4 4 4 4 4 4 4	2 1 4 3 2 2 2 5 0 0 0 2 2 2 5 0 0 2 2	9 20 5 3 5 7 0 5 0 9	1 4 1 2 2 1 1 0 0 0	1 3 2 3 3 1 0 4 0 2 0 2	0 0 0 0 0 0 0 0 0	1 1 1 1 1 1 1 2 0 0 0 0 0	33 23 24 28 14 15 14 3 17 2 4
24 32 01 02 30 03 04 05 11 21 33 45 FG 3FG Tech	Ofcegbu, Chika Clinch, Demi Kalu, Verinus Kiel, Dawn Krupa, Kelsey Ford, Diamond Johnson, India Douthit, Stephanie Dawson, Bree Brzozowski, Anna Shoemaker, Ashley Ezeh, Ashley Team We 1st Half: 11-29 37.5 % 1st Half: 4-12 33.3 % 1st Half: 6-12 50.6 list: Laurie Poterr, Rafik Stephs.	f g g g g g g g g g g g g g g g g g g g	FG-FGA 3-8 6-7 2-11 0-3 2-7 2-4 0-3 2-4 0-1 3-5 0-0 0-0 20-53 d half: 9 d half: 13 d, Keith India	FG-FGA 0-0 4-4 0-2 0-2 1-3 0-2 0-2 1-2 0-1 0-0 0-0 6-18 24 37.9 6-14 78.6	3-5 4-6 1-3 3-4 0-0 3-4 0-0 0-0 3-4 0-0 0-0 17-26	Off 4 2 4 4 0 1 1 0 0 0 0 0 3 0 0 1 1 1 5 ne: 2 ne:	Def 9 3 1 4 1 2 0 0 1 1 0 1 4 27 10-53 6-18	Tot 13 5 5 4 2 2 0 0 1 4 4 0 1 5 5 3 4 4 2 2 3 4 4 4 3 4 4 3 4 4 4 4 4 4 4	2 1 4 3 2 2 2 5 0 0 0 2 2 2 5 0 0 2 2	9 20 5 3 5 7 0 5 0 9	1 4 1 2 2 1 1 0 0 0	1 3 2 3 3 1 0 4 0 2 0 2	0 0 0 0 0 0 0 0 0	1 1 1 1 1 1 1 2 0 0 0 0 0	33 23 24 28 14 15 14 3 17 2 4
## 24 32 01 02 30 03 04 05 11 21 33 45 FG Office Atte	Ofoegbu, Chika Clinch, Demi Kalu, Verinus Kilel, Dawn Krupa, Kelsey Ford, Diamond Johnson, India Douthily, Stephanie Brzozowski, Anna Brzozowski, Anna Totals What Halff: 11-29 37,5 % Lat Halff: 4-12 33,3 % Lat Halff: 4-12 33,3 ish: Laune Forter, Rafik sinish: Garante Forter, Rafik sinish: Garante Forter, Rafik sinish: Carter Forter,	f g g g g g g g g g g g g g g g g g g g	FG-FGA 3-8 6-7 2-11 0-3 2-7 2-4 0-3 2-4 0-1 3-5 0-0 0-0 20-53 d half: 9 d half: 11 d, Keith Ivate-None.	FG-FGA 0-0 4-4 0-2 0-2 1-3 0-2 0-2 1-2 0-1 0-0 0-0 0-0 6-18 -24 37.9 -6 33.3 -14 78.6	3-5 4-6 1-3 3-4 0-0 3-4 0-0 0-0 3-4 0-0 0-0 17-26	Off 4 2 4 4 0 1 1 0 0 0 0 0 3 0 0 1 1 1 5 ne: 2 ne:	Def 9 3 1 4 1 2 0 0 0 1 1 4 27 27 26 6-18 17-26	Tot 13 5 5 4 2 2 0 0 1 4 4 0 1 5 5 4 2 2 3 3 3 5 4 3 3 3 3 3 3 3 3 3 3 3 3 3 3 3	2 1 4 3 2 2 2 2 5 0 0 0 2 2 2 3 3 2 2 2 5 0 0 0 0 0 2 1 3 1 3 1 3 1 3 1 3 1 3 1 3 1 3 1 3 1	9 20 5 3 5 7 0 5 0 9 0 0	1 1 4 1 2 2 1 1 0 0 0 0	1 3 2 3 3 1 0 4 0 2 0 2	0 1 0 0 0 0 0 0 0 0 0	1 1 1 1 1 1 2 0 0 0 0 0 0 8	33 23 24 28 24 28 14 15 14 3 17 2 4 200 Desadball ebounds
## 24 32 01 02 30 03 04 05 11 21 33 45 FG Tech	Ofoegbu, Chika Clinch, Demi Kalu, Verinus Kilel, Dawn Krupa, Kelsey Ford, Diamond Johnson, India Douthily, Stephanie Brzozowski, Anna Brzozowski, Anna Totals What Halff: 11-29 37,5 % Lat Halff: 4-12 33,3 % Lat Halff: 4-12 33,3 ish: Laune Forter, Rafik sinish: Garante Forter, Rafik sinish: Garante Forter, Rafik sinish: Carter Forter,	f g g g g g g g g g g g g g g g g g g g	FG-FGA 3-8 6-7 2-11 0-3 2-7 2-4 0-3 2-4 0-1 3-5 0-0 0-0 20-53 d half: 9 d half: 1 d, Keith Ivate-None.	FG-FGA 0-0 4-4 0-2 0-2 1-3 0-2 1-2 0-1 0-0 0-0 0-0 6-18 -24 37.1 -6 33.1 -14 78.6	3-5 4-6 1-3 3-4 0-0 3-4 0-0 0-0 3-4 0-0 0-0 17-26	Off 4 2 4 4 0 1 1 0 0 0 0 0 3 0 0 1 1 1 5 ne: 2 ne:	Def 9 3 1 4 1 2 0 0 1 1 0 1 4 27 10-53 6-18	Tot 13 5 5 4 2 2 0 0 1 4 4 0 1 5 5 4 2 2 3 3 3 3 3 3 3 3 3 3 3 3 3 3 3 3 3	2 1 4 3 2 2 2 5 0 0 0 2 2 2 3 3 7 8 1.3% 1.3% 1.3% 1.3% 1.3% 1.3% 1.3% 1.3%	9 20 5 3 5 7 0 5 0 9 0 0	1 1 4 1 2 2 1 1 0 0 0 0	1 3 2 3 3 1 0 4 0 2 0 2	0 1 0 0 0 0 0 0 0 0 0	1 1 1 1 1 1 1 2 0 0 0 0 0 0 8	33 23 24 28 14 15 14 3 17 2 4

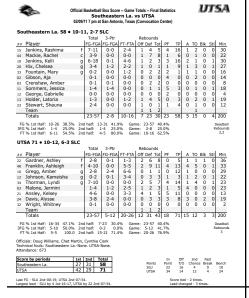
Game 21 UTSA 67 Lamar 69 Feb. 5, 2011 Montagne Center

BEAUMONT — Ang Green made three free throws with 1.1 seconds remaining to lift Lamar to a 69-67 victory against UTSA on Saturday at the Montagne Center.

1	•		Basketball /11 2:05 pr	UTSA	vs Lan	ar						_	-	5 /4
υT	SA 67 • 9-12, 5-3													
			Total	3-Ptr		Reb	ounds							
	Plaver		FG-FGA	FG-FGA	FT-FTA	Off E	ef Tot	PF	TP	Α	TO	Blk	Sti	Min
4	Thorman, Lyndi	f	5-11	1-2	3-3	1	3 4	3	14	0	1	0	0	31
0	Franklin, Ashleigh	f	4-6	1-2	3-5	3	7 10		12	2	5	0	0	30
0	Gregg, Amber	g	4-10	1-4	5-6	2	2 4	2	14	5	3	0	1	38
2	Gardner, Ashley	g	6-12	3-3	3-4	1	5 6		18	0	3	0	0	40-
4	Davis, Alysse	g	0-4	0-2	0-0	0	1 1	1	0	0	2	0	0	13
3	Malone, Jermini		3-4	1-1	0-0	0	2 2		7	5	0	0	2	26
2	Johnson, Kameisha		0-1	0-1	0-0	0	0 0	1	0	1	0	0	0	8
1	Ansley, Kelsey		0-0	0-0	0-0	1	0 1	0	0	0	0	0	0	3
0	Waturuocha, Ijeoma		1-2	0-0	0-0	0	0 0	1	2	0	0	0	0	5
2	Wright, Whitney		0-1	0-0	0-0	0	0 0	1	0	0	1	0	0	2
5	Cooper, Cori		0-4	0-0	0-0	2	2 4	1	0	0	0	0	1	4
	Team Totals		23-55	7-15	14-18	14	0 4	19	67	13	15	0	4	200
F	6 % 1st Half: 2-8 25.09 7 % 1st Half: 4-6 66.79 mar 69 • 17-5, 6-2		d half: 10				-18 7	5.7% 7.8%					R	ebouni 1
a	1 % 1st Half: 4-6 66.79 mar 69 • 17-5, 6-2		half: 10	1-12 83.3 3-Ptr	1% Gar	ne: 7	1-18 7 ounds	7.8%	тоІ		TO	RIL	R	1
a a	1 % 1st Half: 4-6 66.7% mar 69 • 17-5, 6-2 Player	6 2ni	Total	3-Ptr	% Gar	Reb Off E	0unds	7.8% PF	TP 30	A	TO 3		Sti	1 Min
a s	r % 1st Half: 4-6 66.7% mar 69 • 17-5, 6-2 Player Loyd, Kalls	6 2ni	Total FG-FGA	3-Ptr FG-FGA 0-2	FT-FTA	Reb Off E	ounds	7.8% PF 0	30	3	3	0	Sti 3	Min 35
# 5 3	mar 69 • 17-5, 6-2 Player Loyd, Kalls Whittaker, Monique	f f	Total FG-FGA 12-16 2-3	3-Ptr FG-FGA 0-2 0-0	FT-FTA 6-9 0-0	Reb Off E	0-18 7 0unds 0ef Tot 6 9 2 2	7.8% PF 0 5	30 4	3	3	0	Sti 3	1 Min 35 22
# 5 3 5	r % 1st Half: 4-6 66.7% mar 69 • 17-5, 6-2 Player Loyd, Kalis Whittaker, Monique Smith, Trashanna	f f	Total FG-FGA	3-Ptr FG-FGA 0-2	FT-FTA	Reb Off E	ounds	PF 0 5 3	30 4 6	3	3	0	Sti 3	Min 35
F .a 5 3 5	mar 69 • 17-5, 6-2 Player Loyd, Kalls Whittaker, Monique	f f	Total FG-FGA 12-16 2-3 2-8	3-Ptr FG-FGA 0-2 0-0 0-0	FT-FTA 6-9 0-0 2-3	Reb Off E	0 ounds 0 ounds 0 of Tol 6 9 2 2 3 5 2 2 1 1	PF 0 5 3	30 4	0 2	3 4 2	0 0 2	Sti 3 0 3	Min 35 22 39
F 3 5 1 4	r % 1st Half: 4-6 66.79 mar 69 • 17-5, 6-2 Player Loyd, Kalis Whittaker, Monique Smith, Trashanna Plumley, Jenna	f f f	Total FG-FGA 12-16 2-3 2-8 2-11	3-Ptr FG-FGA 0-2 0-0 0-0 0-3	FT-FTA 6-9 0-0 2-3 3-3	Reb Off E 3 0 2	0 ounds 0 of Tol 6 9 2 2 3 5 2 2	7.8% PF 0 5 3 2	30 4 6 7	3 0 2 4	3 4 2 3	0 0 2 0	Sti 3 0 3 2	Min 35 22 39 39
F 3 5 3 5 1 4 2	r % 1st Half: 4-6 66.7% mar 69 • 17-5, 6-2 Player Loyd, Kalis Whittaker, Monique Smith, Trashanna Plumley, Jenna Green, Anq	f f f	Total FG-FGA 12-16 2-3 2-8 2-11 2-10 0-0 3-5	3-Ptr FG-FGA 0-2 0-0 0-0 0-3 0-2 0-0 0-0	FT-FTA 6-9 0-0 2-3 3-3 3-3	Rebi Off E 3 0 2 0 0 4	0 ounds 0 ounds 0 of Tot 2 2 2 3 5 2 2 2 1 1 0 0	PF 0 5 3 2 0 0 3	30 4 6 7 7 0 9	3 0 2 4 0 0	3 4 2 3 0 0	0 0 2 0 0 0	Sti 3 0 3 2 0 0 0	Min 35 22 39 39
# 5 3 5 1 4 2 0	r % 1st Half: 4-6 66.79 mar 69 • 17-5, 6-2 Player Loyd, Kalis Whittaker, Monique Smith, Trashanna Plumley, Jenna Green, Anq Mock, Brateicka	f f f	Total FG-FGA 12-16 2-3 2-8 2-11 2-10 0-0	3-Ptr FG-FGA 0-2 0-0 0-0 0-3 0-2 0-0	FT-FTA 6-9 0-0 2-3 3-3 3-3 0-0	Reb Off E 3 0 2 0 0 4 1	0 0 0 0 0 0 0 0 0 0 0 0 0 0 0 0 0 0 0	PF 0 5 3 2 0 0	30 4 6 7 7	3 0 2 4 0	3 4 2 3 0 0	0 0 2 0 0	Stl 3 0 3 2 0 0	Min 35 22 39 39 16 12
# 5 3 5 1 4 2 0	1 % 1st Half: 4-6 66.7% mar 69 • 17-5, 6-2 Player Loyd, Kalis Whittaker, Monique Smith, Trashanna Plumley, Jenna Green, Anq Mock, Brateicka Hethoff, Danielle Henderson, Jasmin Team	f f f	Total FG-FGA 12-16 2-3 2-8 2-11 2-10 0-0 3-5 3-6	3-Ptr FG-FGA 0-2 0-0 0-0 0-3 0-2 0-0 0-0 0-2	FT-FTA 6-9 0-0 2-3 3-3 0-0 3-4 0-0	Reb Off E 3 0 2 0 0 4 1	0 0 0 0 0 0 0 0 0 0 0 0 0 0 0 0 0 0 0	PF 0 5 3 2 0 0 3 2 2	30 4 6 7 7 0 9 6	3 0 2 4 0 0 0	3 4 2 3 0 0 0	0 0 2 0 0 0 0	Sti 3 0 3 2 0 0 0 0 0	Min 35 22 39 39 16 12 18
F 5 3 5 1 4 2 0	1 % 1st Half: 4-6 66.7% mar 69 • 17-5, 6-2 Player Loyd, Kalis Whittaker, Monique Smith, Trashanna Plumley, Jenna Green, Anq Mock, Brateicka Heithoff, Danielle Henderson, Jasmin	f f f	Total FG-FGA 12-16 2-3 2-8 2-11 2-10 0-0 3-5	3-Ptr FG-FGA 0-2 0-0 0-0 0-3 0-2 0-0 0-0	FT-FTA 6-9 0-0 2-3 3-3 3-3 0-0 3-4	Reb Off E 3 0 2 0 0 4 1	0 0 0 0 0 0 0 0 0 0 0 0 0 0 0 0 0 0 0	PF 0 5 3 2 0 0 3 2 2	30 4 6 7 7 0 9	3 0 2 4 0 0	3 4 2 3 0 0	0 0 2 0 0 0	Sti 3 0 3 2 0 0 0	Min 35 22 39 39 16 12 18
F 3 5 1 4 2 0 4 F 6	"% 1st Half: 4-6 66.7% mar 69 • 17-5, 6-2 Player Loyd, Kalis Whittaker, Monique Smith, Trashanna Plumley, Jenna Green, Anq Mock, Brateicka Hethoff, Danielle Henderson, Jasmin Totals % 1st Half: 14-30 46.7%	f f f g q	Total FG-FGA 12-16 2-3 2-8 2-11 2-10 0-0 3-5 3-6	3-Ptr FG-FGA 0-2 0-0 0-3 0-2 0-0 0-0 0-2	FT-FTA 6-9 0-0 2-3 3-3 3-3 0-0 3-4 0-0	Rebi Off E 3 0 2 0 0 4 1 2	ounds Def Tol 6 9 2 2 3 5 2 2 1 1 0 0 2 6 2 3 3 5 2 1 3 5 2 3 3 5 4 3 5 5 9 4	7.8% PF 0 5 3 2 0 0 3 2 15 4.1%	30 4 6 7 7 0 9 6	3 0 2 4 0 0 0	3 4 2 3 0 0 0	0 0 2 0 0 0 0	Sti 3 0 3 2 0 0 0 0 0 8	Min 35 22 39 39 16 12 18 19
F 3 5 1 4 2 0 4 F 6 F 6	"% 1st Half: 4-6 66.7% mar 69 • 17-5, 6-2 Player Loyd, Kalis Whittaker, Monique Smith, Trashanna Plumley, Jenna Green, Anq Mock, Brateicka Heithoff, Danielle Henderson, Jasmin Team Totals % 1st Half: 14-30 46.7% % 1st Half: 0-4 0.0%	f f f g q	Total FG-FGA 12-16 2-3 2-8 2-11 0-0 3-5 3-6 26-59	3-Ptr FG-FGA 0-2 0-0 0-3 0-2 0-0 0-0 0-2 0-9	FT-FTA 6-9 0-0 2-3 3-3 0-0 3-4 0-0	Rebi Off E 3 0 0 0 0 4 1 2 12	ounds per Tol 6 9 2 2 3 5 2 2 1 1 0 0 2 2 3 5 2 1 2 3 3 5 2 1 3 5 2 1 3 5 2 1 3 5 2 1 3 5 4 7 5 7 6 9 9 9 9 9 9 9 9 9 9 9 9 9 9 9	PF 0 5 3 2 0 0 3 2 15 4.1% 0.0%	30 4 6 7 7 0 9 6	3 0 2 4 0 0 0	3 4 2 3 0 0 0	0 0 2 0 0 0 0	Sti 3 0 3 2 0 0 0 0 0 8	Min 35 22 39 39 16 12 18 19
5 3 5 1 4 2 0 4 FO	mar 69 • 17-5, 6-2 Player Loyd, Kalis Whittaker, Monique Smith, Trashanna Plumley, Jenna Green, Ang Mock, Brateicka Hethoff, Danielle Henderson, Jasmin Team Totals % 1st Half: 14-30 46.7% % 1st Half: 6-4 0.0% 1st Half: 6-8 88.9%	f f f g q q	Total FG-FGA 12-16 2-3 2-8 2-11 2-10 0-0 3-5 3-6 26-59 d half: 12 d half: 0 d half: 9	3-Ptr FG-FGA 0-2 0-0 0-0 0-3 0-2 0-0 0-0 0-2 0-9 2-29 41.4 1-5 0.0 13 69.2	FT-FTA 6-9 0-0 2-3 3-3 0-0 3-4 0-0	Rebi Off E 3 0 0 0 0 4 1 2 12	ounds Def Tol 6 9 2 2 3 5 2 2 1 1 0 0 2 6 2 3 3 5 2 1 3 5 2 3 3 5 4 3 5 5 9 4	PF 0 5 3 2 0 0 3 2 15 4.1% 0.0%	30 4 6 7 7 0 9 6	3 0 2 4 0 0 0	3 4 2 3 0 0 0	0 0 2 0 0 0 0	Sti 3 0 3 2 0 0 0 0 0 8	Min 35 22 39 39 16 12 18 19 200 Deadba
5 3 5 1 4 2 0 4 FOFF	"% ist Half: 4-6 66.7% mar 69 • 17-5, 6-2 Player Loyd, Kalis Whittaker, Monique Whittaker, Monique Whittaker, Monique Plumley, Jenama Green, Anq Mock, Bratelcka Heithoff, Danielle Henderson, Jasmin Team Totals % ist Half: 14-30 46.7% % ist Half: 8-9 88.9%	f f f f g q q	Total FG-FGA 12-16 2-3 2-8 2-11 2-10 0-0 3-5 3-6 26-59 d half: 12 d half: 0 d half: 9 fanda Gorfanda G	3-Ptr FG-FGA 0-2 0-0 0-0 0-3 0-2 0-0 0-0 0-2 0-9 2-29 41.4 1-5 0.0 13 69.2	FT-FTA 6-9 0-0 2-3 3-3 0-0 3-4 0-0	Rebi Off E 3 0 0 0 0 4 1 2 12	ounds per Tol 6 9 2 2 3 5 2 2 1 1 0 0 2 2 3 5 2 1 2 3 3 5 2 1 3 5 2 1 3 5 2 1 3 5 2 1 3 5 4 7 5 7 6 9 9 9 9 9 9 9 9 9 9 9 9 9 9 9	PF 0 5 3 2 0 0 3 2 15 4.1% 0.0%	30 4 6 7 7 0 9 6	3 0 2 4 0 0 0	3 4 2 3 0 0 0	0 0 2 0 0 0 0	Sti 3 0 3 2 0 0 0 0 0 8	Min 35 22 39 39 16 12 18 19 200 Deadba
5 3 5 1 4 2 0 4 FO	mar 69 • 17-5, 6-2 Player Loyd, Kalis Whittaker, Monique Smith, Trashanna Plumley, Jenna Green, Ang Mock, Brateicka Hethoff, Danielle Henderson, Jasmin Team Totals % 1st Half: 14-30 46.7% % 1st Half: 6-4 0.0% 1st Half: 6-8 88.9%	f f f f g q q	Total FG-FGA 12-16 2-3 2-8 2-11 2-10 0-0 3-5 3-6 26-59 d half: 12 d half: 0 d half: 9 fanda Gorfanda G	3-Ptr FG-FGA 0-2 0-0 0-0 0-3 0-2 0-0 0-0 0-2 0-9 2-29 41.4 1-5 0.0 13 69.2	FT-FTA 6-9 0-0 2-3 3-3 0-0 3-4 0-0	Rebi Off E 3 0 0 0 0 4 1 2 12	ounds per Tol 6 9 2 2 3 5 2 2 1 1 0 0 2 2 3 5 2 1 2 3 3 5 2 1 3 5 2 1 3 5 2 1 3 5 2 1 3 5 4 7 5 7 6 9 9 9 9 9 9 9 9 9 9 9 9 9 9 9	PF 0 5 3 2 0 0 3 2 15 4.1% 0.0%	30 4 6 7 7 0 9 6	3 0 2 4 0 0 0	3 4 2 3 0 0 0	0 0 2 0 0 0 0	Sti 3 0 3 2 0 0 0 0 0 8	Min 35 22 39 39 16 12 18 19 200 Deadba
5 3 5 1 4 2 0 4 FG F ffield	"% Lat Neif. 4-6 66.79 mar 69 * 17-5, 6-2 Player Loyd, Kaller Whittaker, Monique Whittaker, Monique Smith, Trashanna Plumler, Jenna Green, Ang Mock, Brateicka Heithoff, Danielle Henderson, Jasmin Team Totalis "% Lat Neif. 14-3 0.67% % Lat Neif. 14-3 0.67% % Lat Neif. 18-9 88.59 Salis- Dard Doll, Boddere. 1291	f f f f g q q	Total FG-FGA 12-16 2-3 2-8 2-11 2-10 0-0 3-5 3-6 26-59 d half: 12 d half: 9 (and a Gorone.	3-Ptr FG-FGA 0-2 0-0 0-3 0-2 0-0 0-0 0-2 0-9 2-29 41.4 1-5 0.0 1-3 69.2	FT-FTA 6-9 0-0 2-3 3-3 0-0 3-4 0-0	Rebi Off E 3 0 0 0 0 4 1 2 12	ounds per Tol 6 9 2 2 3 5 2 2 1 1 0 0 2 2 3 5 2 1 2 3 3 5 2 1 3 5 2 1 3 5 2 1 3 5 2 1 3 5 4 7 5 7 6 9 9 9 9 9 9 9 9 9 9 9 9 9 9 9	PF 0 5 3 2 0 0 3 2 2 15 4.1% 0.0% 7.3%	30 4 6 7 7 0 9 6	3 0 2 4 0 0 0 0	3 4 2 3 0 0 0 0 0	0 0 2 0 0 0 0 0 0 2	Stil 3 0 3 2 0 0 0 0 0 8 R	Min 35 22 39 39 16 12 18 19 200 Deadba
5 3 5 1 4 2 0 4 FG F ffield	"% 1st leif. 4-6 66.79 mar 69 • 17-5, 6-2 Player Lovd, Kalls Whittaker, Monique Smith, Trashanna Green, Anq Mock, Bratelian Green, Anq Mock, Bratelian Totals Totals Whittaker, Monique	f f f f g q q	Total FG-FGA 12-16 2-3 2-8 2-11 2-10 0-0 3-5 3-6 26-59 d half: 12 d half: 9 (and a Gorone.	3-Ptr FG-FGA 0-2 0-0 0-3 0-2 0-0 0-2 0-0 0-2 0-9 1-29 41.4 1-3 1-3 69.2	FT-FTA 6-9 0-0 2-3 3-3 0-0 3-4 0-0	Rebine: 14 Rebine: 14 Rebine: 14 0 0 0 0 0 0 0 0 0 0 0 0 0 0 0 0 0 0 0	ounds bef Tol 6 9 2 2 3 5 2 2 1 0 0 2 2 3 5 5 5 9 4 9 9 7 -22 7	7.8% PFF 0 0 5 3 2 2 0 0 3 3 2 2 15 15 4.1% 4.1% 7.3%	30 4 6 7 7 0 9 6	3 0 2 4 0 0 0 0	3 4 2 3 0 0 0 0 0	0 0 2 0 0 0 0 0 0	Stil 3 0 3 2 0 0 0 0 8 8 I R	Min 35 22 39 39 16 12 18 19 200 Deadbar 4
5 3 5 1 4 2 0 4 FO	"% 1st leif. 4-6 66.79 mar 69 = 17-5, 6-2 Player Lovd, Kalls Whittaker, Monique Smith, Trashanna Plumley, Jeima Mock, Bratielcka Mock, Bratielcka Henthoff, Danielle Henderson, Jasmin Team Totals Totals "% 1st Hell: 14-30 -46.79 "% 1st Hell: 18-9 -88.99 sickib Card Dali (Selt) UTSA-Hone, Lai ndance: 1291	f f f f g q q	Total FG-FGA 12-16 2-3 2-8 2-11 2-10 0-0 3-5 3-6 26-59 d half: 12 d half: 12 d half: 0 f half: 0	3-Ptr FG-FGA 0-2 0-0 0-0 0-3 0-2 0-0 0-0 0-2 0-9 1-29 41.4 1-3 1-3 1-3 1-3 1-3 1-3 1-3 1-3 1-3 1-3	FT-FTA 6-9 0-0 2-3 3-3 0-0 3-4 0-0	Rebi Off E 3 0 0 0 0 4 1 2 12: ne: 24: ne: 11:	ounds over Tol 6 9 2 2 2 3 3 5 5 5 9 4 9 9 7 - 22 7	7.8% PFF 0 5 3 2 2 0 0 0 3 2 2 15 15 15 15 15 15 15 15 15 15 15 15 15	30 4 6 7 7 0 9 6	3 0 2 4 0 0 0 0	3 4 2 3 0 0 0 0 0	0 0 2 0 0 0 0 0 0	Stil 3 0 3 3 2 0 0 0 0 8 8 8 8 8 8 8 8 8 8 8 8 8 8 8	Min 35 22 39 39 16 12 18 19 200 Deadba 4
5 3 5 1 4 2 0 4 FO	"% 1st leif. 4-6 66.79 mar 69 • 17-5, 6-2 Player Lovd, Kalls Whittaker, Monique Smith, Trashanna Green, Anq Mock, Bratelian Green, Anq Mock, Bratelian Totals Totals Whittaker, Monique	f f f f g q q	Total FG-FGA 12-16 2-3 2-8 2-11 2-10 0-0 3-5 3-6 26-59 d half: 12 d half: 12 d half: 0 f half: 0	3-Ptr FG-FGA 0-2 0-0 0-3 0-2 0-0 0-2 0-0 0-2 0-9 1-29 41.4 1-3 1-3 69.2	FT-FTA 6-9 0-0 2-3 3-3 0-0 3-4 0-0	Rebi Off E 3 0 0 0 0 4 1 2 12: ne: 24: ne: 11:	ounds ou	7.8% PF 0 5 3 2 0 0 3 2 15 4.1% 0.0% 7.3%	30 4 6 7 7 7 0 9 6	3 0 2 4 0 0 0 0	3 4 2 3 0 0 0 0 0	0 0 2 0 0 0 0 0 0	Stil 3 0 3 3 2 0 0 0 0 8 8 8 8 8 8 8 8 8 8 8 8 8 8 8	Min 355 222 399 366 122 188 199 2000 Deadba

Game 22 Southeastern Louisiana 58 UTSA 71 Feb. 9, 2011 Convocation Center

SAN ANTONIO — Senior Amber Gregg scored 12 points to become the 12th player in UTSA history to reach 1,000 career points and she helped lead the Roadrunners to a 71-58 victory against Southeastern Louisiana on Wednesday night at the Convocation Center.



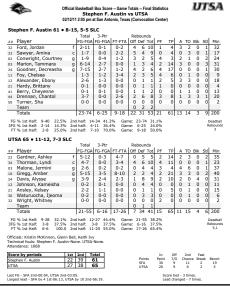
Game 25 Nicholls 63 UTSA 73 (20T) Feb. 19, 2011 Convocation Center

SAN ANTONIO — The UTSA women's basketball team relinquished a double-digit lead in the second half before outscoring Nicholls 11-1 in the second overtime to take a 73-63 victory on Saturday at the Convocation Center.

			Basketball 2:05 pm a	Nichol	ls vs U1	ΓSΑ									
			2:00 pm 8	at oan Ant	onio, rexa	is (Coi	nvoca	mon	Cente	er)					
Nic	cholls 63 • 8-17, 3-9	SLC													
			Total	3-Ptr FG-FGA			oound								
22		-					Def '		PF	TP	A			Stl	
31	Hearon, Cassie	f	1-2 5-13	0-1	4-4 0-0	0	7	9	5	11	2	0	0	0	24
32	McCarthy, LiAnn Allen, Alisha	f	2-9	0-1	0-0	1	2	3	2	4	5	3	1	4	46
03	Bickham, Ricshanda	q	6-24	5-16	0-0	1	6	7	2	17	1	1	0	2	50
10	Babin, KK	g	5-17	3-10	1-2	1	4	5	4	14	4	3	0	5	50
04	Hoskins, Jasmine	9	4-8	0-0	3-4	4	0	4	5	11	0	2	1	0	25
12	DeGarmo, Kva		0-0	0-0	0-0	0	0	0	0	0	0	0	0	0	0+
14	Washington, Sybil		0-0	0-0	0-0	0	0	0	0	0	0	1	0	0	2
22	Washington, Portia		0-0	0-0	0-0	ō	ō	ō	1	ō	0	0	0	0	6
	Team					1	2	3		_				Ť	
	Totals		23-73	9-34	8-10	10	23	33	21	63	14	12	3	13	250
EC	6 % 1st Half: 10-35 28.6%	. 201	half: 11	-25 44 (1% OT:	2-1	3 15	5.4%		ame:	23-	73 7	1.59		neadh:
UT	SA 73 • 12-13, 8-4 S	LC	Total	3-Ptr		Reb	oounc	ds							
::	Player		FG-FGA	FG-FGA	FT-FTA	Off	Def :	Tot	PF	TP	Α	то	Blk	Sti	Min
22	Gardner, Ashley	f	6-12	0-1	6-9	2	6	8	2	18	1	7	0	1	44
34	Thorman, Lyndi	f	6-9	0-0					3		0				
					0-2	4		10		12		3	2	0	
40	Franklin, Ashleigh	f	4-9	0-0	5-11	4	11	15	4	13	1	3	0	1	50
10	Franklin, Ashleigh Gregg, Amber	f g	7-15	0-0 3-7	5-11 5-5	4	11	15 3	4	13 22	1 2	5	0	1 2	50 47
10 24	Franklin, Ashleigh Gregg, Amber Davis, Alysse	f	7-15 0-4	0-0 3-7 0-3	5-11 5-5 0-0	4 0 0	11 3 5	15 3 5	0 0	13 22 0	1 2 1	3 5 0	0	2 2	50 47 22
10 24 03	Franklin, Ashleigh Gregg, Amber Davis, Alysse Malone, Jermini	f g	7-15 0-4 2-3	0-0 3-7 0-3 2-2	5-11 5-5 0-0 0-0	4 0 0 0	11 3 5 3	15 3 5 3	4 0 0 2	13 22 0 6	1 2 1 1	3 5 0 3	0 0 3 0	2 2 2	50 47 22 21
10 24 03 12	Franklin, Ashleigh Gregg, Amber Davis, Alysse Malone, Jermini Johnson, Kameisha	f g	7-15 0-4 2-3 0-1	0-0 3-7 0-3 2-2 0-1	5-11 5-5 0-0 0-0 0-0	4 0 0 0	11 3 5 3 0	15 3 5 3 0	4 0 0 2 0	13 22 0 6 0	1 2 1 1 2	3 5 0 3 3	0 0 3 0	1 2 2 2 0	50 47 22 21 16
10 24 03 12	Franklin, Ashleigh Gregg, Amber Davis, Alysse Malone, Jermini Johnson, Kameisha Ansley, Kelsey	f g	7-15 0-4 2-3	0-0 3-7 0-3 2-2	5-11 5-5 0-0 0-0	4 0 0 0 0 0	11 3 5 3 0 1	15 3 5 3 0 3	4 0 0 2	13 22 0 6	1 2 1 1	3 5 0 3 3	0 0 3 0	2 2 2	50 47 22 21 16
10 24 03 12 21	Franklin, Ashleigh Gregg, Amber Davis, Alysse Malone, Jermini Johnson, Kameisha Ansley, Kelsey Team Totals	f g q	7-15 0-4 2-3 0-1 1-3	0-0 3-7 0-3 2-2 0-1 0-0	5-11 5-5 0-0 0-0 0-0 0-0	4 0 0 0 0 2 2 2	11 3 5 3 0 1 4	15 3 5 3 0 3 6	4 0 0 2 0 1	13 22 0 6 0 2	1 2 1 1 2 0	3 5 0 3 3 1 1	0 0 3 0 1 0	1 2 2 2 0 0	50 47 22 21 16 12
10 24 03 12 21 FG 3FG FT Offic Atte	Franklin, Ashleigh Gregg, Amber Davis, Alysse Malone, Jermini Johnson, Kameisha Ansiely, Kelsey Team Totals % 1st Half: 14-26 53.8% % 1st Half: 2-6 33.8% (% 1st Half: 0-0 0.0% cials: Rick Gauer, John Thornmeal fouls: Ncholis-None. L	f g q	7-15 0-4 2-3 0-1 1-3 26-56 I half: 8- I half: 7- l half: 7- l half: 7- l half: 7- l half: 7- l half: 8- l half: 8- l half: 8- l half: 8- l half: 8- l half: 8- l half: 9- l half	0-0 3-7 0-3 2-2 0-1 0-0 5-14 -21 38.1 -5 20.0 -16 43.8	5-11 5-5 0-0 0-0 0-0 0-0 0-0 16-27 16-27 1% OT:	4 0 0 0 0 2 2 2 14	11 3 5 3 0 1 4 39	15 3 5 3 0 3 6	4 0 0 2 0 1 12	13 22 0 6 0 2 73 ame: ame: ame:	1 2 1 1 2 0 8 26-5-1 16-	3 5 0 3 3 1 1 26 56 4 3 3 27 5	0 3 0 1 0 6 (6.49) (5.79) (9.39)	1 2 2 2 0 0 8	50 47 22 21 16 12 250
FO 3FO FT Offic Tech Atte	Franklin, Ashleigh Gregg, Amber Davis, Alysse Malone, Jermini Johnson, Kameisha Ansley, Kelsey Team Totals 9% 1st Half: 14-26 53,89% 9% 1st Half: 6-2 33,39% 9% 1st Half: 6-2 0,09% 104181-80% (Sauer, John Thorn Initials Rick Gauer, John Thorn Initial Fouls: Nicholis-None. L	f g q 2nd 2nd 2nd 3nd 3nd 3nd 3nd 3nd 3nd 3nd 3nd 3nd 3	7-15 0-4 2-3 0-1 1-3 26-56 t half: 8- t half: 1 half: 7- vanda Gon None.	0-0 3-7 0-3 2-2 0-1 0-0 5-14 -21 38.1 -5 20.0 -16 43.8	5-11 5-5 0-0 0-0 0-0 0-0 16-27 1% OT:	4 0 0 0 0 2 2 2 14	11 3 5 3 0 1 4 39	15 3 5 3 0 3 6 53 4.4%	4 0 0 2 0 1	13 22 0 6 0 2 73 ame: ame: ame:	1 2 1 1 2 0 8 26-5-1 16-	3 5 0 3 3 1 1 26	0 0 3 0 1 0 6 (6.49) (5.79) (9.39)	1 2 2 2 2 0 0 8	50 47 22 21 16 12 250 250 26adbi eboun 4,3
10 24 03 12 21 FG 3FG FT Offfic Tech	Franklin, Ashleigh Gregg, Amber Davis, Alysse Malone, Jermini Johnson, Kameisha Ansley, Kelsey Team Totals 9% 1st Half: 14-26 53.8% 9% 1st Half: 2-6 33.3% 9% 1st Half: 0-0 0.0% 1stilk: Rick Gauez, John Thornincal fouls: Nicholis-None. L Indance: Six holis-None. L	f g q q q a 2nc	7-15 0-4 2-3 0-1 1-3 26-56 thalf: 8- thalf: 1 thalf: 1 thalf: 1 thalf: 7 anda Gon None.	0-0 3-7 0-3 2-2 0-1 0-0 5-14 -21 38.1 -5 20.1 -16 43.8 zalez	5-11 5-5 0-0 0-0 0-0 0-0 16-27 % OT:	4 0 0 0 0 2 2 2 14	11 3 5 3 0 1 4 39 4 39 8 66 1 8 1 8 1 8 1 8 1 8 1 8 1 8 1 8 1	15 3 5 3 0 3 6 53 4.4% 5.7% 1.8%	4 0 0 2 0 1 1 12 In Paint 18	13 22 0 6 0 2 73 ame: ame: ame:	1 2 1 1 2 0 8 8 26-5-1 16-	3 5 0 3 3 1 1 26 56 4 4 3 27 5 5 27 5	0 0 3 0 1 0 6 6 6.49 9.39	1 2 2 2 2 0 0 0 8 8 8 8 8 8 8 8 8 8 8 8 8	Deadba eboun 4,3 Bench
10 24 03 12 21 21 Offic Tech Atte	Franklin, Ashleigh Gregg, Amber Davis, Alysse Malone, Jermini Johnson, Kameisha Ansley, Kelsey Team Totals 9% 1st Half: 14-26 53.8% 9% 1st Half: 2-6 33.3% 9% 1st Half: 0-0 0.0% 1stilk: Rick Gauez, John Thornincal fouls: Nicholis-None. L Indance: Six holis-None. L	9 q q 2nc	7-15 0-4 2-3 0-1 1-3 26-56 half: 8- half: 1 half: 7- landa Gon None.	0-0 3-7 0-3 2-2 0-1 0-0 5-14 -21 38.1 -5 20.0 -16 43.8	5-11 5-5 0-0 0-0 0-0 0-0 16-27 1% OT:	4 0 0 0 0 2 2 2 14	11 3 5 3 0 1 4 39 0 4 39 0 1 1 8 1 8 1 8 1 8 1 8 1 8 1 8 1 8 1 8	15 3 5 3 0 3 6 53 4.4% 5.7% 1.8%	4 0 0 2 0 1 12 12 In Paint 18 38	13 22 0 6 0 2 73 ame: ame:	1 2 1 1 2 0 8 26-5-1 16-5-1	3 5 0 3 3 1 1 26 56 4 3 27 5 5 2 1 3 2 1 5 3 3 3 3 3 5 5 6 4 3 5 5 6 5 6 4 3 5 7 5 5 7 5 7 5 7 5 7 5 7 5 7 5 7 5 7	0 0 3 0 1 0 6 6.49 9.5.79 9.39	1 2 2 2 2 0 0 0 8 8 8 8 8 8 8 8 8 8 8 8 8	50 47 22 21 16 12 250 250 26adba 4,3

Game 23 Stephen F. Austin 61 UTSA 65 Feb. 12, 2011 Convocation Center

SAN ANTONIO — The UTSA women's basketball team built a double-digit lead and held off a late surge by Stephen F. Austin for a 65-61 victory on Saturday afternoon at the Convocation Center.



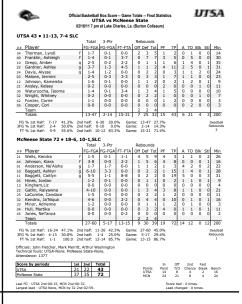
Game 26 UTSA 93 A&M-Corpus Christi 62 Feb. 23, 2011 American Bank Center

CORPUS CHRISTI — Senior Alysse Davis made a successful return to her hometown by scoring a game-high 19 points to lead UTSA to a 93-62 rout at Texas A&M-Corpus Christi on Wednesday night at American Bank Center.

UT	SA 93 • 13-13, 9-4 S	LC													
	Plaver		Total	3-Ptr FG-FGA	l		oun		PF	TP		то	nu.	Stil	Mir
34	Thorman, Lyndi	f	2-6	0-0	4-5	2	7	9	4	8	0	3	0	Sti 1	17
40	Franklin, Ashleigh	f	4-8	0-0	7-7	2	4	6	4	15	0	1	0	2	15
10	Gregg, Amber	q	6-11	2-5	4-4	0	2	2	0	18	2	0	1	1	31
22	Gardner, Ashlev	q	4-10	0-1	1-2	2	3	5	2	9	1	2	1	1	36
24	Davis, Alysse	9	7-13	5-9	0-0	ō	4	4	4	19	î	1	4	2	23
03	Malone, Jermini	_	1-4	0-2	3-4	0	3	3	0	5	4	3	0	0	27
12	Johnson, Kameisha		3-6	0-1	2-2	1	3	4	2	8	0	0	0	1	17
21	Ansley, Kelsey		1-1	0-0	0-0	1	4	5	1	2	0	2	1	2	14
30	Waturuocha, Ijeoma		3-3	0-0	1-1	0	1	1	0	7	0	2	0	0	6
	Wright, Whitney		1-1	0-0	0-0	0	1	1	1	2	0	1	1	0	- 7
42	Forcier, Corrie		0-0	0-0	0-0	0	1	1	1	0	0	2	0	0	- 3
55	Cooper, Cori		0-1	0-0	0-0	0	0	0	2	0	0	0	0	0	- 2
_	Team Totals		32-64	7-18	22-25			45	24	93	_	17	8		200
	T % 1st Half: 3-4 75.0% kM-Corpus Christi 62		24, 0-1		i% Gan			88	.0%						1
Α8	M-Corpus Christi 62		24, 0-1 Total			Reb	ouni	ds .	.0% PF	тр	А	то	Blk	Sti	Mir
## ## 22	Player Jeffery, Anitra	• 2- f	24, 0-1 Total FG-FGA 2-14	3 SLC 3-Ptr FG-FGA 0-1	FT-FTA	Reb Off I	ouni Def	ds Tot	PF 3	6	0	1	2	1	Mir 34
## A8	Player Jeffery, Anitra Scott, Adrienne	• 2- f	24, 0-1 Total FG-FGA 2-14 1-8	3 SLC 3-Ptr FG-FGA 0-1 0-0	FT-FTA 2-6 8-8	Reb Off I	Def 3	ds Tot 9	PF 3	6 10	0	1	2	1	Min 34 33
## 22 44 03	Player Jeffery, Anitra Scott, Adrienne Darley, Ashley	• 2 -	24, 0-1 Total FG-FGA 2-14 1-8 5-16	3 SLC 3-Ptr FG-FGA 0-1 0-0 0-1	FT-FTA 2-6 8-8 3-4	Reb Off I	Def 3	ds Tot 9 10 5	PF 3 3 5	6 10 13	0	4 0	1 1	1 0 0	Min 34 33 27
## 22 44 03 05	Player Jeffery, Anitra Scott, Adrienne Darley, Ashley Davis, Jade	• 2 -	24, 0-1 Total FG-FGA 2-14 1-8 5-16 0-3	3 SLC 3-Ptr FG-FGA 0-1 0-0 0-1 0-2	FT-FTA 2-6 8-8 3-4 0-0	Reb Off I	Def 3 5 3 1	ds Tot 9 10 5	PF 3 3 5 0	6 10 13 0	0 0 0	1 4 0 2	1 1 0	1 0 0	Min 34 33 27 21
## 22 44 03 05 21	Player Jeffery, Anitra Scott, Adrienne Darley, Ashley Davis, Jade Jammer, Jessica	• 2 -	24, 0-1 Total FG-FGA 2-14 1-8 5-16 0-3 1-5	3 SLC 3-Ptr FG-FGA 0-1 0-0 0-1 0-2 0-0	FT-FTA 2-6 8-8 3-4 0-0 8-9	Reb Off I 6 5 2 0 2	0uni 0ef 3 5 3 1 2	ds Tot 9 10 5 1	PF 3 3 5 0 2	6 10 13 0 10	0 0 0 1	1 4 0 2 4	1 1 0 1	1 0 0 0	Min 34 33 21 21 21
## 22 44 03 05 21 01	Player Jeffery, Anitra Scott, Adrienne Darley, Ashley Davis, Jade Jammer, Jessica McMillan, Breann	• 2 -	24, 0-1 Total FG-FGA 2-14 1-8 5-16 0-3 1-5 0-1	3 SLC 3-Ptr FG-FGA 0-1 0-0 0-1 0-2 0-0 0-0	FT-FTA 2-6 8-8 3-4 0-0 8-9 0-0	Reb Off 1 6 5 2 0 2	3 5 3 1 2	ds Tot 9 10 5 1 4	PF 3 3 5 0 2	6 10 13 0 10	0 0 0 1 0	1 4 0 2 4 0	1 1 0 1 0	1 0 0 0 0	Min 34 33 21 21 23
## 22 44 03 05 21 01	Player Jeffery, Anitra Scott, Adrienne Darley, Ashley Davis, Jade Jammer, Jessica	• 2 -	24, 0-1 Total FG-FGA 2-14 1-8 5-16 0-3 1-5	3 SLC 3-Ptr FG-FGA 0-1 0-0 0-1 0-2 0-0	FT-FTA 2-6 8-8 3-4 0-0 8-9	Reb Off I 6 5 2 0 2	0uni 0ef 3 5 3 1 2	ds Tot 9 10 5 1	PF 3 3 5 0 2	6 10 13 0 10	0 0 0 1	1 4 0 2 4	1 1 0 1	1 0 0 0	Min 34 33 21 21 21 21 21 21
## 22 44 03 05 21 01 11 23	Player Jeffery, Anitra Scott, Adrienne Darley, Ashley Davis, Jade Jammer, Jessica McMillan, Breann Dunn, Imani	• 2 -	24, 0-1 Total FG-FGA 2-14 1-8 5-16 0-3 1-5 0-1 0-3	3 SLC 3-Ptr FG-FGA 0-1 0-0 0-1 0-2 0-0 0-0 0-0	FT-FTA 2-6 8-8 3-4 0-0 8-9 0-0 2-2	Reb 0ff I 6 5 2 0 2 0	3 5 3 1 2 0	ds Tot 9 10 5 1 4 0	PF 3 3 5 0 2 0	6 10 13 0 10 0 2	0 0 0 1 0 0	1 4 0 2 4 0 1	2 1 1 0 1 0 0	1 0 0 0 0 0	Min 34 32 21 22 22 22 22 22 22 22 22 22 22 22 22
## 22 44 03 05 21 01 11 23 25	AM-Corpus Christi 62 Player Jeffery, Anitra Scott, Adrienne Darley, Ashley Davis, Jade Jammer, Jessica McMillan, Breann Dunn, Imani Huff, Brandi	• 2 -	24, 0-1 Total FG-FGA 2-14 1-8 5-16 0-3 1-5 0-1 0-3 1-3	3 SLC 3-Ptr FG-FGA 0-1 0-0 0-1 0-2 0-0 0-0 0-0 0-1	2-6 8-8 3-4 0-0 8-9 0-0 2-2 2-4	Reb Off I 6 5 2 0 2 0 0	3 5 3 1 2 0 1	ds Tot 9 10 5 1 4 0 1	PF 3 3 5 0 2 0 1 0	6 10 13 0 10 0 2 4	0 0 0 1 0 0 1	1 4 0 2 4 0 1	1 1 0 1 0 0 0	1 0 0 0 0 0	Min 34 32 21 22 22 20 20 20 20 20 20 20 20 20 20 20
## 22 44 03 05 21 01 11 23 25	Player Jeffery, Anitra Scott, Adrienne Darley, Ashley Davis, Jade Jammer, Jessica McMillan, Breann Dunn, Imani Huff, Brandi Veqa-Veqa, Zoey Gregory, Taryn Team	• 2 -	Total FG-FGA 2-14 1-8 5-16 0-3 1-5 0-1 0-3 1-5 0-1 7-12	3 SLC 3-Ptr FG-FGA 0-1 0-0 0-1 0-2 0-0 0-0 0-0 0-1 0-0 2-4	2-6 8-8 3-4 0-0 8-9 0-0 2-2 2-4 0-0 1-2	Reb Off I 6 5 2 0 2 0 0 1 0 0 0	0 0 1 0 0 5 4	ds Tot 9 10 5 1 4 0 1 1 1 0 5 4	PF 3 3 5 0 2 0 1 0 1 2	6 10 13 0 10 0 2 4 0 17	0 0 0 1 0 0 1 0	1 4 0 2 4 0 1 0 2 1	2 1 0 1 0 0 0 0	1 0 0 0 0 0 0 0 0 3	Min 34 33 21 22 21 22 20 21 22 21 21
## 22 44 03 05 21 01 11 23 25	AM-Corpus Christi 62 Player Jeffery, Anitra Scott, Adrienne Darley, Ashley Davis, Jade Jammer, Jessica McMillan, Breann Dunn, Imanl Huff, Brand Veqa-Veqa, Zoey Gregory, Taryn	• 2 -	24, 0-1 Total FG-FGA 2-14 1-8 5-16 0-3 1-5 0-1 0-3 1-3 0-0	3 SLC 3-Ptr FG-FGA 0-1 0-0 0-1 0-2 0-0 0-0 0-0 0-1 0-0	2-6 8-8 3-4 0-0 8-9 0-0 2-2 2-4 0-0	Reb Off I 6 5 2 0 2 0 0 1 0 0 0	0 0 1 0 0 5 4	ds Tot 9 10 5 1 4 0 1 1 1 0 5	PF 3 3 5 0 2 0 1 0 1 2	6 10 13 0 10 0 2 4 0	0 0 0 1 0 0 1 0	1 4 0 2 4 0 1 0 2	2 1 0 1 0 0 0 0	1 0 0 0 0 0 0 0 0 3	Min 34 33 21 22 21 22 20 21 22 21 21
## 22 44 03 05 21 01 11 23 25 33	Player Jeffery, Anitra Scott, Adrienne Darley, Ashley Davis, Jade Jammer, Jessica McMillan, Breann Dunn, Imani Huff, Brandi Veqa-Veqa, Zoey Gregory, Taryn Team	• 2- f f g g g	24, 0-1 Total FG-FGA 2-14 1-8 5-16 0-3 1-5 0-1 0-3 1-3 0-0 7-12 17-65	3 SLC 3-Ptr FG-FGA 0-1 0-0 0-1 0-2 0-0 0-0 0-0 0-1 0-0 2-4	FT-FTA 2-6 8-8 3-4 0-0 8-9 0-0 2-2 2-4 0-0 1-2 26-35	Reb Off I 6 5 2 0 2 0 0 1 0 0 0	0uni 3 5 3 1 2 0 1 0 0 5 4 24 7-65 2-9	ds Tot 9 10 5 1 4 0 1 1 1 0 5 4 4 4 0 1 1 1 2 1 2 1 1 1 1 1 1 1 1 1 1 1 1 1	PF 3 3 5 0 2 0 1 1 0 1 2 17 22%	6 10 13 0 10 0 2 4 0 17	0 0 0 1 0 0 1 0	1 4 0 2 4 0 1 0 2 1	2 1 0 1 0 0 0 0	1 0 0 0 0 0 0 0 0 0 3	
## 22 44 03 05 21 01 11 23 25 33 FC FF Office Tech	Player Jeffery, Anitra Scott, Adrienne Darley, Ashley Davis, Jade Jammer, Jessica McMillan, Breann Dunn, Imani Huff, Brandi Veqa-Veqa, Zoey Gregory, Taryn Team Se, 1st Half: 9-33 27.3% Se, 1st Half: 9-53 27.3% Se, 1st Half: 9-5 0.0%	• 2- f f g g g g	24, 0-1 Total FG-FGA 2-14 1-8 5-16 0-3 1-5 0-1 0-3 1-3 0-0 7-12 17-65 thaff: 8- thaff: 8- thaff: 8- thaff: 8- thaff: 16- ton, Shari	3 SLC 3-Ptr FG-FGA 0-1 0-0 0-1 0-2 0-0 0-0 0-0 0-1 0-0 2-4 2-9 2-9 3-2 2-5.0 3-2 2-1 76.2 Andersor	2-6 8-8 3-4 0-0 8-9 0-0 2-2 2-4 0-0 1-2 26-35 6 Gar	Reb 0ff 1 6 5 2 0 0 0 1 1 0 0 0 1 16 ne: 1	0uni 3 5 3 1 2 0 1 0 0 5 4 24 7-65 2-9	ds Tot 9 10 5 1 4 0 1 1 1 0 5 4 4 4 0 1 1 1 2 1 2 1 1 1 1 1 1 1 1 1 1 1 1 1	PF 3 3 5 0 2 0 1 1 0 1 2 17 22%	6 10 13 0 10 0 2 4 0 17	0 0 0 1 0 0 1 0	1 4 0 2 4 0 1 0 2 1	2 1 0 1 0 0 0 0	1 0 0 0 0 0 0 0 0 0 3	Min 34 33 21 22 21 22 20 20 20 20 20 20 20 20 20 20 20 20
## 22 44 03 05 21 01 11 23 25 33 FC FT Office Atternal	M-Corpus Christi 62 Player Jaffery, Anitra Scott, Adrienne Davie, Jade Davie,	• 2- f f g g g g	24, 0-1 Total FG-FGA 2-14 1-8 5-16 0-3 1-5 0-1 0-3 1-5 0-7 17-65 I half: 8- I half: 8- I half: 16 on, Shari pus Christ	3 SLC 3-Ptr FG-FGA 0-1 0-0 0-1 0-2 0-0 0-0 0-0 0-1 0-0 2-4 2-9 2-9 3-2 2-5.0 3-2 2-1 76.2 Andersor	2-6 8-8 3-4 0-0 8-9 0-0 2-2 2-4 0-0 1-2 26-35 6 Gar	Reb Off 1 6 5 2 0 0 1 0 0 0 16 ne: 1	0uni 3 5 3 1 2 0 1 0 0 5 4 24 7-65 2-9	ds Tot 9 10 5 1 4 0 1 1 1 0 5 4 40 26 22 74	PF 3 3 5 0 2 0 1 1 0 1 2 17 22%	6 10 13 0 10 0 2 4 0 17	0 0 0 1 0 0 1 0 0 0 0 2	1 4 0 2 4 0 1 0 2 1	2 1 1 0 0 0 0 0 1 0 0	1 0 0 0 0 0 0 0 0 0 3 4	Min 34 33 21 22 21 22 20 20 20 20 20 20 20 20 20 20 20 20

Game 24 UTSA 43 McNeese State 72 Feb. 17, 2011 Burton Coliseum

LAKE CHARLES, La. — UTSA shot 27 percent from the field and McNeese State used a 16-2 run to open the second half en route to a 72-43 victory on Wednesday night at Burton Coliseum.



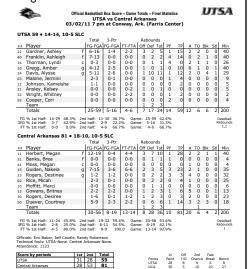
Game 27 Texas State 64 UTSA 81 Feb. 26, 2011 Convocation Center

SAN ANTONIO — Senior Amber Gregg scored a season-high 29 points and she helped lead the UTSA women's basketball team to an 81-64 victory against I-35 rival Texas State on Saturday afternoon at the Convocation Center.

	Section 1		Basketbal T 11 4 pm at	exas St	ate vs	UTS	A						U	7	5A
'ex	as State 64 • 9-18,	4-10	SLC												
			Total	3-Ptr		Reb	oun	ds							
	Plaver		FG-FGA	FG-FGA	FT-FTA	Off	Def	Tot	PF	TP	Α	то	Blk	Stl	Min
	Brzozowski, Anna	f	2-6	0-1	0-1	1	0	1	1	4	1	3	0	1	18
	Ofoegbu, Chika	f	2-4	0-0	1-3	3	7	10	2	5	1	0	2	Ô	32
	Kalu, Verinus	q	4-8	0-1	1-2	0	4	4	5	9	3	2	0	7	19
	Ford, Diamond	q	5-8	0-0	4-4	0	5	5	4	14	1	4	1	1	35
	Williams, Mallory	a	1-8	1-5	1-2	0	2	2	2	4	1	5	0	0	27
	Kiel, Dawn	9	0-1	0-0	3-4	0	1	1	5	3	0	1	0	0	11
	Johnson, India		2-5	0-0	1-2	2	0	2	2	5	0	0	0	0	9
	Douthit, Stephanie		3-6	0-1	0-0	0	0	0	0	6	0	2	0	0	8
	Baugus, Jasmine		0-0	0-0	1-2	0	0	0	2	1	0	0	0	0	4
	Krupa, Kelsev		3-8	3-4	2-2	0	3	3	0	11	1	1	0	0	27
	Clinch, Demi		0-2	0-0	2-2	0	0	0	0	2	0	1	0	0	7
	Ezeh, Ashlev		0-1	0-0	0-0	ő	0	0	1	0	0	1	0	0	3
	Team					1	1	2	-	_	_		_	_	_
	Totals		22-57	4-12	16-24	7	23	30	24	64	8	20	3	9	200
ITS	SA 81 • 14-13, 10-4	SLC					6-24								
	SA 81 • 14-13, 10-4 Player	SLC	Total	3-Ptr FG-FGA	FT-FTA	Reb	oun	ds	PF	ТР	А	то	Blk	StI	Min
,		SLC	Total		FT-FTA	Reb	oun Def	ds Tot	PF 2	8	A 0	TO 4	Blk 0	Stl 2	Min 17
2	Player		Total FG-FGA	FG-FGA	2-4 2-2	Reb	Def 3	ds Tot 5	PF 2 5	8 7	0	4	0	2	17 29
2	Player Gardner, Ashley	f	Total FG-FGA 3-10 2-7 4-7	FG-FGA 0-1 1-3 1-1	2-4 2-2 2-2	Reb Off 2 3	Def 3 6 4	ds Tot 5 9	PF 2 5 5 5	8 7 11	0 2 0	2 2	0	1 0	17 29 23
2 0 4 0	Player Gardner, Ashley Franklin, Ashleigh Thorman, Lyndi Gregg, Amber	f	Total FG-FGA 3-10 2-7	FG-FGA 0-1 1-3	2-4 2-2	Reb Off 2 3	Def 3 6 4	ds Tot 5 9 5	PF 2 5 5 1	8 7 11 29	0	4 2 2 2	0 0	2 1 0	17 29
2 0 4 0	Player Gardner, Ashley Franklin, Ashleigh Thorman, Lyndi	f f c	Total FG-FGA 3-10 2-7 4-7 5-11 4-7	FG-FGA 0-1 1-3 1-1 2-5 2-5	2-4 2-2 2-2 17-20 0-2	Reb Off 2 3 1 0	3 6 4 0 9	ds Tot 5 9 5 0	PF 2 5 5 1 3	8 7 11 29 10	0 2 0 5	4 2 2 2 2	0 0 0 2	1 0 1 0	17 29 23 40 30
2 0 4 0 4	Player Gardner, Ashley Franklin, Ashleigh Thorman, Lyndi Gregg, Amber Davis, Alysse Malone, Jermini	f f c	Total FG-FGA 3-10 2-7 4-7 5-11 4-7 1-5	FG-FGA 0-1 1-3 1-1 2-5 2-5 0-2	2-4 2-2 2-2 17-20 0-2 4-4	Reti Off 2 3 1 0 1	3 6 4 0 9	ds Tot 5 9 5 0 10	PF 2 5 5 1 3 1	7 11 29 10 6	0 2 0 5 1 4	4 2 2 2 2 2 2	0 0 0 0 2	2 1 0 1 0	17 29 23 40 30 31
2 0 4 0 4 3	Player Gardner, Ashley Franklin, Ashleigh Thorman, Lyndi Gregg, Amber Davis, Alysse Malone, Jermini Johnson, Kameisha	f f c	Total FG-FGA 3-10 2-7 4-7 5-11 4-7 1-5 2-2	FG-FGA 0-1 1-3 1-1 2-5 2-5 0-2 0-0	2-4 2-2 2-2 17-20 0-2 4-4 0-0	Reb Off 2 3 1 0 1 1 0	3 6 4 0 9 4 3	ds Tot 5 9 5 0 10 5	PF 2 5 5 1 3 1 1 1	8 7 11 29 10 6 4	0 2 0 5 1 4	4 2 2 2 2 2 2 1	0 0 0 0 2 0	1 0 1 0 1	17 29 23 40 30 31 10
2 0 4 0 4 3 2	Player Gardner, Ashley Franklin, Ashleigh Thorman, Lyndi Gregg, Amber Davis, Alysse Malone, Jermini Johnson, Kameisha Ansley, Kelsey	f f c	Total FG-FGA 3-10 2-7 4-7 5-11 4-7 1-5 2-2 2-4	FG-FGA 0-1 1-3 1-1 2-5 2-5 0-2 0-0 0-0	2-4 2-2 2-2 17-20 0-2 4-4 0-0 0-0	Reb Off 2 3 1 0 1 1 0 0	3 6 4 0 9 4 3	ds 5 9 5 0 10 5	PF 2 5 5 1 3 1 1 3 3	8 7 11 29 10 6 4	0 2 0 5 1 4 1 0	4 2 2 2 2 2 2 1 2	0 0 0 0 2 0 1	2 1 0 1 0 1 0 3	17 29 23 40 30 31 10 17
2 0 4 0 4 3 2 1	Player Gardner, Ashley Franklin, Ashleigh Thorman, Lyndi Gregg, Amber Davis, Alysse Malone, Jermini Johnson, Kameisha Ansley, Kelsey Waturuocha, Ijeoma	f f c	Total FG-FGA 3-10 2-7 4-7 5-11 4-7 1-5 2-2	FG-FGA 0-1 1-3 1-1 2-5 2-5 0-2 0-0	2-4 2-2 2-2 17-20 0-2 4-4 0-0	Reb Off 2 3 1 0 1 1 0 0 1	3 6 4 0 9 4 3 1	ds Tot 5 9 5 0 10 5 3 1	PF 2 5 5 1 3 1 1 1	8 7 11 29 10 6 4	0 2 0 5 1 4	4 2 2 2 2 2 2 1	0 0 0 0 2 0	1 0 1 0 1	17 29 23 40 30 31 10
2 0 4 0 4 3 2 1	Player Gardner, Ashley Franklin, Ashleigh Thorman, Lyndi Gregg, Amber Davis, Alysse Malone, Jermini Johnson, Kameisha Ansley, Kelsey Waturuocha, Ijeoma Team	f f c	Total FG-FGA 3-10 2-7 4-7 5-11 4-7 1-5 2-2 2-4 1-3	FG-FGA 0-1 1-3 1-1 2-5 2-5 0-2 0-0 0-0 0-0	2-4 2-2 2-2 17-20 0-2 4-4 0-0 0-0 0-0	Ret: Off 2 3 1 0 1 1 0 0 1 1 1 0	Def 3 6 4 0 9 4 3 1 1 0	ds Tot 5 9 5 0 10 5 3 1 2 1	PF 2 5 5 1 3 1 1 3 0	8 7 11 29 10 6 4 4 2	0 2 0 5 1 4 1 0	4 2 2 2 2 2 2 1 2	0 0 0 0 2 0 1 0	2 1 0 1 0 1 0 3 0	17 29 23 40 30 31 10 17 3
2 0 4 0 4 3 2 1	Player Gardner, Ashley Franklin, Ashleigh Thorman, Lyndi Gregg, Amber Davis, Alysse Malone, Jermini Johnson, Kameisha Ansley, Kelsey Waturuocha, Ijeoma	f f c	Total FG-FGA 3-10 2-7 4-7 5-11 4-7 1-5 2-2 2-4	FG-FGA 0-1 1-3 1-1 2-5 2-5 0-2 0-0 0-0	2-4 2-2 2-2 17-20 0-2 4-4 0-0 0-0	Reb Off 2 3 1 0 1 1 0 0 1	3 6 4 0 9 4 3 1	ds Tot 5 9 5 0 10 5 3 1	PF 2 5 5 1 3 1 1 3 0	8 7 11 29 10 6 4	0 2 0 5 1 4 1 0	4 2 2 2 2 2 2 1 2	0 0 0 0 2 0 1	2 1 0 1 0 1 0 3 0	17 29 23 40 30 31 10 17
12 10 14 10 13 2 11 10 FG FT	Player Gardner, Ashley Franklin, Ashleigh Thorman, Lyndi Gregg, Amber Davis, Alysse Malone, Jermini Johnson, Kameisha Ansley, Kelsey Waturuocha, Ijeoma Team	f f f c g g g	Total FG-FGA 3-10 2-7 4-7 5-11 4-7 1-5 2-2 2-4 1-3 24-56 d half: 7 d half: 4 d half: 24	FG-FGA 0-1 1-3 1-1 2-5 2-5 0-2 0-0 0-0 0-0 6-17 -21 33.3 1-10 40.0 1-30 80.0	2-4 2-2 2-2 17-20 0-2 4-4 0-0 0-0 0-0 27-34	Ret: Off 2 3 1 0 1 1 0 0 1 1 1 0	00un Def 3 6 4 0 9 4 3 1 1 0 31 44-56	ds Tot 5 9 5 0 10 5 3 1 2 1 41 41	PF 2 5 5 1 3 1 1 3 0 21 .9% 33%	8 7 11 29 10 6 4 4 2	0 2 0 5 1 4 1 0	4 2 2 2 2 2 2 1 2	0 0 0 0 2 0 1 0	2 1 0 1 0 1 0 3 0	17 29 23 40 30 31 10 17 3
FG FFG FFT efficite filter	Player Gardner, Ashley Franklin, Ashleigh Thorman, Lynd Gregg, Amber Davis, Alysse Malone, Jermin Johnson, Kameisha Ansley, Kelsey Waturuocha, Ijeoma Team Totals % 121 History % 121 Hi	f f f c g g g 2n	Total FG-FGA 3-10 2-7 4-7 5-11 4-7 1-5 2-2 4 1-3 24-56 d half: 4 d half: 24 tton Sherr ISA-None	FG-FGA 0-1 1-3 1-1 2-5 0-2 0-0 0-0 0-0 6-17 -21 33.3 1-1 40.0 1-30 80.0	2-4 2-2 2-2 17-20 0-2 4-4 0-0 0-0 0-0 27-34	Reb Off 2 3 1 0 1 1 1 0 0 1 1 1 1 1 0 0 0 1 1 1 1	00un Def 3 6 4 0 9 4 3 1 1 0 31 44-56	ds Tot 5 9 5 0 10 5 3 1 2 1 41 41	PF 2 5 5 1 3 1 1 3 0 21 9% 3% 4%	8 7 11 29 10 6 4 4 2	0 2 0 5 1 4 1 0 1	4 2 2 2 2 2 2 2 1 2 1 1 18	0 0 0 0 2 0 1 0 0	2 1 0 1 0 1 0 3 0 8	17 29 23 40 30 31 10 17 3
FG FT Fffici	Player Gardner, Ashley Franklin, Ashleigh Thorman, Lynd Gregg, Amber Davis, Alysse Malone, Jermini Johnson, Kameisha Ansley, Kelsey Waturuocha, Ijeoma Team Totals Wat Half 17-35 48.6% Wat Half 12-7 28.6% Wat Half 18-75 48.6% Sat Half 18-75	f f f c g g g g	Total FG-FGA 3-10 2-7 4-7 5-11 4-7 1-5 2-2 2-4 1-3 24-56 d half: 24 ton Sherr TSA-None 2nd Tr.	FG-FGA 0-1 1-3 1-1 2-5 0-2 0-0 0-0 0-0 6-17 -21 33.3 1-1 40.0 1-30 80.0	2-4 2-2 2-2 17-20 0-2 4-4 0-0 0-0 0-0 27-34	Reb Off 2 3 1 0 1 1 1 0 0 1 1 1 1 1 0 0 0 1 1 1 1	00un Def 3 6 4 0 9 4 3 1 1 0 31 31 34-56 6-17 77-34	ds Tot 5 9 5 0 10 5 3 1 2 1 41 41 35 42 79	PF 2 5 5 1 3 1 1 3 0 21 21 21 16 4%	8 7 11 29 10 6 4 4 2 81	0 2 0 5 1 4 1 0 1	4 2 2 2 2 2 2 2 1 2 1 1 18	0 0 0 0 2 0 1 0 0	2 1 0 1 0 1 0 3 0 8	17 29 23 40 30 31 10 17 3 200 Deadball bebounds 5,2
2 0 4 0 4 3 2 1 0 FG FT ffici	Player Gardner, Ashley Franklin, Ashleigh Thorman, Lyndi Gregg, Amber Davis, Alysse Malone, Jermil Johnson, Kamelsha Johnson, Kamelsha Waturuocha, Ijeoma Team Totals % 1st Holf: 17-35 48.6% % 1st Holf: 3-4 75.0% % 1st Holf: 3-4 75.0% mild indicated the second of the s	f f f c g g g 2n	Total FG-FGA 3-10 2-7 4-7 5-11 4-7 1-5 2-2 2-4 1-3 24-56 d half: 4d half: 2d tton Sherr TSA-None	FG-FGA 0-1 1-3 1-1 2-5 0-2 0-0 0-0 0-0 6-17 -21 33.3 1-1 40.0 1-30 80.0	2-4 2-2 2-2 17-20 0-2 4-4 0-0 0-0 0-0 27-34	Reb Off 2 3 1 0 1 1 1 0 0 1 1 1 1 1 0 0 0 1 1 1 1	00un Def 3 6 4 0 9 4 3 1 1 0 31 44-56	ds Tot 5 9 5 0 10 5 3 1 2 1 41 35 42 35 1 79	PF 2 5 5 1 3 1 1 3 0 21 9% 3% 4%	8 7 11 29 10 6 4 4 2 81	0 2 0 5 1 4 1 0 1	4 2 2 2 2 2 2 2 1 2 1 1 18	0 0 0 0 2 0 1 0 0 3	2 1 0 1 0 1 0 3 0 8	17 29 23 40 30 31 10 17 3

Game 28 UTSA 59 Central Arkansas 81 March 2, 2011 Farris Center

CONWAY, Ark. — Senior Alysse Davis recorded her fourth double-double of the season to go along with four blocks to set the program's all-time record, but it was not enough, as Central Arkansas defeated UTSA, 81-59, on Wednesday night at the Farris Center.



Game 31 No. 4 UTSA 50 No. 1 McNeese State 66 March 10, 2011 Merrell Center

Last FG - UTSA 2nd-00:10, UCA 2nd-00:30. Largest lead - UTSA by 6 1st-07:45, UCA by 24 2nd-01:30.

KATY — Top seed McNeese State outscored No. 4 UTSA by 19 points and shot 56 percent from the field in the second half to erase a three-point halftime deficit and the Cowgirls raced to 66-50 victory during Thursday's second semifinal of the State Farm Southland Conference Tournament.

	03/10	/11	2:30 p	.m. at i											
UT	SA 50 • 16-15														
			Total	3-Ptr		Ret	oun	ds							
	Player		FG-FGA	FG-FGA	FT-FTA	Off	Def	Tot	PF	TP	Α	TO	Blk	Stl	Min
34	Thorman, Lyndi	f	2-4	0-0	0-0	2	0	2	1	4	0	3	1	0	17
40	Franklin, Ashleigh	f	5-8	0-1	0-1	1	8	9	5	10	3	1	1	2	27
10	Gregg, Amber	q	0-4	0-2	1-2	0	2	2	1	1	4	6	0	0	40
22	Gardner, Ashley	q	2-9	0-2	0-0	1	4	5	2	4	0	3	0	0	19
24	Davis, Alvsse	a	7-12	4-7	0-0	0	3	3	1	18	2	1	2	2	40
03	Malone, Jermini		2-8	0-3	2-2	0	4	4	2	6	1	0	0	0	33
21	Ansley, Kelsey		2-6	0-0	0-0	1	3	4	1	4	0	0	1	1	15
30	Waturuocha, Ijeoma		0-1	0-1	1-2	1	0	1	1	1	0	0	0	0	3
32	Wright, Whitney		0-1	0-1	2-2	0	1	1	1	2	0	0	0	0	6
	Team					0	3	3							
	Totals		20-53	4-17	6-9	6	28	34	15	50	10	14	5	5	200
Мс	Neese State 66 • 25-	5	Total	3-Ptr		Rel	noun	de							
		5		3-Ptr IFG-FGA	let-eta				PF	те	A	то	Blk	Sti	Min
		5 f			FT-FTA		Def		PF 1	TP	A 0	TO 3	Blk 0	Sti	Min 36
## 21	Player		FG-FGA	FG-FGA		Off	Def	Tot		10	0			1	
## 21 44	Player Wells, Kendra	f	FG-FGA 5-9	FG-FGA 0-0	0-0	Off 4	Def 9	Tot 13	1	10	0	3	0	1	36
## 21 44 01	Player Wells, Kendra Johnson, Kiara	f f g	FG-FGA 5-9 4-11	FG-FGA 0-0 0-0	0-0 0-0	Off 4 0	Def 9 10	Tot 13 10	1 2	10	0	3	0	1	36 36
## 21 44 01	Player Wells, Kendra Johnson, Klara Anderson, Ne'Alsha	f	FG-FGA 5-9 4-11 2-7	FG-FGA 0-0 0-0 2-7	0-0 0-0 0-0	Off 4 0 1	9 10 0 3	Tot 13 10 1 3 3	1 2 0 0 3	10 8 6	0 2	3 1 0	0	1 0 0 3	36 36 28
## 21 44 01 10 11	Player Wells, Kendra Johnson, Klara Anderson, Ne'Aisha Baggett, Ashlyn	f f g	5-9 4-11 2-7 5-11	0-0 0-0 2-7 5-8	0-0 0-0 0-0 0-0	Off 4 0 1	9 10 0 3	Tot 13 10 1	1 2 0	10 8 6 15	0 0 2 4	3 1 0	0 0 0	1 0 0	36 36 28 37
## 21 44 01 10 11 05	Player Wells, Kendra Johnson, Klara Anderson, Ne'Aisha Baggett, Ashlyn Baggett, Caitlyn	f f g	5-9 4-11 2-7 5-11 5-10	FG-FGA 0-0 0-0 2-7 5-8 0-3	0-0 0-0 0-0 0-0 10-13	Off 4 0 1 0 2	9 10 0 3	Tot 13 10 1 3 3 0 0	1 2 0 0 3 0 4	10 8 6 15 20 0	0 0 2 4 7 0	3 1 0 0 3	0 0 0	1 0 0 3 0 0	36 36 28 37 32
## 21 44 01 10 11 05 22	Player Wells, Kendra Johnson, Kiara Anderson, Ne'Aisha Baggett, Ashlyn Baqqett, Caitlyn Hines, Jordan Gatlin, Raiyawna LaCombe, Candace	f f g	FG-FGA 5-9 4-11 2-7 5-11 5-10 0-1 0-5 1-3	FG-FGA 0-0 0-0 2-7 5-8 0-3 0-1 0-0 1-3	0-0 0-0 0-0 0-0 10-13 0-0 0-0	Off 4 0 1 0 2 0 0 0	9 10 0 3 1 0 0	Tot 13 10 1 3 3 0 0	1 2 0 0 3 0 4 0	10 8 6 15 20 0 0	0 0 2 4 7 0 1	3 1 0 0 3 0 0	0 0 0 0 0 0 0	1 0 0 3 0 0	36 36 28 37 32 3 10
## 21 44 01 10 11 05 22 25 32	Player Wells, Kendra Johnson, Klara Anderson, Ne'Alsha Baggett, Ashlyn Baggett, Caitlyn Hines, Jordan Gatlin, Ralyawna LaCombe, Candace Kendrix, Ja'Niqua	f f g	FG-FGA 5-9 4-11 2-7 5-11 5-10 0-1 0-5 1-3 2-2	FG-FGA 0-0 0-0 2-7 5-8 0-3 0-1 0-0 1-3 0-0	0-0 0-0 0-0 0-0 10-13 0-0 0-0 0-0	0 1 0 2 0 0 0 1 1	9 10 0 3 1 0 0 1 3	Tot 13 10 1 3 3 0 0 1 4	1 2 0 0 3 0 4 0	10 8 6 15 20 0 0 3 4	0 0 2 4 7 0 1 0	3 1 0 0 3 0 0 1	0 0 0 0 0 0 0	1 0 0 3 0 0 0	36 36 28 37 32 3 10 4
## 21 44 01 10 11 05 22 25 32	Player Wells, Kendra Johnson, Kiara Anderson, Ne'Aisha Baggett, Ashlyn Baqgett, Caitlyn Hines, Jordan Gatlin, Ralyawna LaCombe, Candace Kendrix, Ja'Niqua Hull, Martika	f f g	FG-FGA 5-9 4-11 2-7 5-11 5-10 0-1 0-5 1-3	FG-FGA 0-0 0-0 2-7 5-8 0-3 0-1 0-0 1-3	0-0 0-0 0-0 0-0 10-13 0-0 0-0	Off 4 0 1 0 2 0 0 0 0 1 1	9 10 0 3 1 0 0 1 3	Tot 13 10 1 3 3 0 0 1 4 1	1 2 0 0 3 0 4 0	10 8 6 15 20 0 0	0 0 2 4 7 0 1	3 1 0 0 3 0 0	0 0 0 0 0 0 0	1 0 0 3 0 0	36 36 28 37 32 3 10
## 21 44 01 10 11 05 22 25 32	Player Wells, Kendra Johnson, Klara Anderson, Ne'Alsha Baggett, Ashlyn Baggett, Caltlyn Hines, Jordan Gatlin, Ralyawna LaCombe, Candace Kendrix, JarNiqua Hull, Martika Team	f f g	FG-FGA 5-9 4-11 2-7 5-11 5-10 0-1 0-5 1-3 2-2 0-0	FG-FGA 0-0 0-0 2-7 5-8 0-3 0-1 0-0 1-3 0-0 0-0	0-0 0-0 0-0 10-13 0-0 0-0 0-0 0-0 0-0	Off 4 0 1 0 2 0 0 0 1 1 1	9 10 0 3 1 0 0 1 3 0	Tot 13 10 1 3 3 0 0 1 4 1 2	1 2 0 0 3 0 4 0 1 2	10 8 6 15 20 0 0 3 4 0	0 0 2 4 7 0 1 0 0	3 1 0 0 3 0 0 1 1	0 0 0 0 0 0 0	1 0 0 3 0 0 0 0	36 36 28 37 32 3 10 4 4
## 21 44 01 10 11 05 22 25 32	Player Wells, Kendra Johnson, Kiara Anderson, Ne'Aisha Baggett, Ashlyn Baqgett, Caitlyn Hines, Jordan Gatlin, Ralyawna LaCombe, Candace Kendrix, Ja'Niqua Hull, Martika	f f g	FG-FGA 5-9 4-11 2-7 5-11 5-10 0-1 0-5 1-3 2-2	FG-FGA 0-0 0-0 2-7 5-8 0-3 0-1 0-0 1-3 0-0 0-0	0-0 0-0 0-0 0-0 10-13 0-0 0-0 0-0	Off 4 0 1 0 2 0 0 0 1 1 1	9 10 0 3 1 0 0 1 3	Tot 13 10 1 3 3 0 0 1 4 1 2	1 2 0 0 3 0 4 0	10 8 6 15 20 0 0 3 4 0	0 0 2 4 7 0 1 0	3 1 0 0 3 0 0 1	0 0 0 0 0 0 0	1 0 0 3 0 0 0 0	36 36 28 37 32 3 10 4
## 21 44 01 10 11 05 22 25 33 34	Player Wells, Kendra Johnson, Kiara Anderson, Ne Alsha Baggett, Ashlyn Baggett, Ashlyn Baggett, Ashlyn Hines, Jordan Gatlin, Raiyawna LaCombe, Candace Kendrx, Ja Niqua Hull, Martika Team Totals Vis 1st Half: 10-34 29.4%	f f g g	FG-FGA 5-9 4-11 2-7 5-11 5-10 0-1 0-5 1-3 2-2 0-0	FG-FGA 0-0 0-0 2-7 5-8 0-3 0-1 0-0 1-3 0-0 0-0	0-0 0-0 0-0 10-13 0-0 0-0 0-0 0-0 0-0	Off 4 0 1 0 2 0 0 0 1 1 1	Def 9 10 0 3 1 0 0 1 3 0 1 28	Tot 13 10 1 3 3 0 0 1 4 1 2	1 2 0 0 3 0 4 0 1 2	10 8 6 15 20 0 0 3 4 0	0 0 2 4 7 0 1 0 0	3 1 0 0 3 0 0 1 1	0 0 0 0 0 0 0	1 1 0 0 3 0 0 0 0 0 0 0	36 36 28 37 32 3 10 10 4 4
## 21 44 01 10 11 05 22 25 33 4 FG 3FG	Player Wells, Kendra Johnson, Klara Anderson, Ne'Alsha Baggett, Ashlyn Baggett, Calityn Hines, Jordan Gatlin, Ralyawna LaCombe, Candace Kendrix, Ja'Niqua Hull, Martika Team Totals % 12t Half: 10-34 29.4% % 12t Half: 12 33.3%	f f g g g q	FG-FGA 5-9 4-11 2-7 5-11 5-10 0-1 0-5 1-3 2-2 0-0 24-59	FG-FGA 0-0 0-0 2-7 5-8 0-3 0-1 0-0 1-3 0-0 0-0 8-22	0-0 0-0 0-0 0-0 10-13 0-0 0-0 0-0 0-0 10-13	Off 4 0 1 0 2 0 0 0 1 1 1 10 ne: 2	Def 9 10 0 3 1 0 0 1 3 0 1 28 4-59	Tot 13 10 1 3 3 0 0 0 1 4 1 2 38	1 2 0 0 3 0 4 0 1 2	10 8 6 15 20 0 0 3 4 0	0 0 2 4 7 0 1 0 0	3 1 0 0 3 0 0 1 1	0 0 0 0 0 0 0	1 1 0 0 3 0 0 0 0 0 0 0	36 36 28 37 32 3 10 10 4 4 200 Deadba
## 21 44 01 10 11 05 22 25 33 4 FG 3FG	Player Wells, Kendra Johnson, Kiara Anderson, Ne Alsha Baggett, Ashlyn Baggett, Ashlyn Baggett, Ashlyn Hines, Jordan Gatlin, Raiyawna LaCombe, Candace Kendrx, Ja Niqua Hull, Martika Team Totals Vis 1st Half: 10-34 29.4%	f f g g g q	FG-FGA 5-9 4-11 2-7 5-11 5-10 0-1 0-5 1-3 2-2 0-0 24-59	FG-FGA 0-0 0-0 2-7 5-8 0-3 0-1 0-0 1-3 0-0 0-0 8-22	0-0 0-0 0-0 0-0 10-13 0-0 0-0 0-0 0-0 10-13	Off 4 0 1 0 2 0 0 0 1 1 1 1 10	Def 9 10 0 3 1 0 0 1 3 0 1 28 4-59	Tot 13 10 1 3 3 0 0 0 1 4 1 2 38	1 2 0 0 3 0 4 0 1 2	10 8 6 15 20 0 0 3 4 0	0 0 2 4 7 0 1 0 0	3 1 0 0 3 0 0 1 1	0 0 0 0 0 0 0	1 1 0 0 3 0 0 0 0 0 0 0	36 36 28 37 32 3 10 10 4 4
## 21 44 01 110 111 005 22 22 33 FG Offico	Player Wells, Kendra Johnson, Kiara Anderson, Ne'Alsha Baggett, Ashlyn Baggett, Calityn Hines, Jordan Gatlin, Ralyawna LaCombe, Candace Kendrk, Ja'Niqua Hull, Martika Team % 1st Haif: 10-34 29.4% % 1st Haif: 10-10 0.0% % 1st Haif: 16: 10-10 0.0%	f f g g q 2nc 2nc 2nc urie	FG-FGA 5-9 4-11 2-7 5-11 5-10 0-1 0-5 1-3 2-2 0-0 24-59 i half: 14 i half: 14	FG-FGA 0-0 0-0 2-7 5-8 0-3 0-1 0-0 1-3 0-0 0-0 8-22 1-25 5-6.6 1-12 83.3	0-0 0-0 0-0 0-0 10-13 0-0 0-0 0-0 0-0 10-13	Off 4 0 1 0 2 0 0 0 1 1 1 10 ne: 2	Def 9 10 0 3 1 0 0 1 3 0 1 28 4-59	Tot 13 10 1 3 3 0 0 0 1 4 1 2 38	1 2 0 0 3 0 4 0 1 2	10 8 6 15 20 0 0 3 4 0	0 0 2 4 7 0 1 0 0	3 1 0 0 3 0 0 1 1	0 0 0 0 0 0 0	1 1 0 0 3 0 0 0 0 0 0 0	36 36 28 37 32 3 10 10 4 4 200
## 21 44 01 10 11 05 22 25 32 34 FG FT Dffic	Player Wells, Kendra Johnson, Klara Anderson, Ne'Alsha Baggett, Ashlyn Baggett, Calityn Hines, Jordan Gatlin, Ralyawna LacCombe, Candace Kendrix, Ja 'Niqua Totals Well Harli'. 10-34 20-4% % 1st Half'. 14-12 31.3% % 1st Half'. 14-12 31.3% % 1st Half'. 16-10.0% Lisk: Dard Doll, Eric Koch, La	f f g g q 2nc 2nc 2nc urie	FG-FGA 5-9 4-11 2-7 5-11 5-10 0-1 0-5 1-3 2-2 0-0 24-59 i half: 14 i half: 14	FG-FGA 0-0 0-0 2-7 5-8 0-3 0-1 0-0 1-3 0-0 0-0 8-22 1-25 5-6.6 1-12 83.3	0-0 0-0 0-0 0-0 10-13 0-0 0-0 0-0 0-0 10-13	Off 4 0 1 0 2 0 0 0 1 1 1 10 ne: 2	Def 9 10 0 3 1 0 0 1 3 0 1 28 4-59	Tot 13 10 1 3 3 0 0 0 1 4 1 2 38	1 2 0 0 3 0 4 0 1 2	10 8 6 15 20 0 0 3 4 0	0 0 2 4 7 0 1 0 0	3 1 0 0 3 0 0 1 1	0 0 0 0 0 0 0	1 1 0 0 3 0 0 0 0 0 0 0	36 36 28 37 32 3 10 10 4 4 200
## 21 44 01 10 11 05 22 25 32 34 FG FT Dffic	Player Wells, Kendra Johnson, Kiara Anderson, Ne'Alsha Baggett, Ashlyn Baggett, Calityn Hines, Jordan Gatlin, Ralyawna LaCombe, Candace Kendrk, Ja'Niqua Hull, Martika Team % 1st Haif: 10-34 29.4% % 1st Haif: 10-10 0.0% % 1st Haif: 16: 10-10 0.0%	f f g g q 2nc 2nc 2nc urie	FG-FGA 5-9 4-11 2-7 5-11 5-10 0-1 0-5 1-3 2-2 0-0 24-59 i half: 14 i half: 14	FG-FGA 0-0 0-0 2-7 5-8 0-3 0-1 0-0 1-3 0-0 0-0 8-22 1-25 5-6.6 1-12 83.3	0-0 0-0 0-0 0-0 10-13 0-0 0-0 0-0 0-0 10-13	Off 4 0 1 0 2 0 0 0 1 1 1 10 ne: 2	Def 9 10 0 3 1 0 0 1 3 0 1 28 4-59	Tot 13 10 1 3 3 0 0 0 1 4 1 2 38	1 2 0 0 3 0 4 0 1 2	10 8 6 15 20 0 0 3 4 0	0 0 2 4 7 0 1 0 0	3 1 0 0 3 0 0 1 1	0 0 0 0 0 0 0	1 1 0 0 3 0 0 0 0 0 0 0	36 36 28 37 32 3 10 10 4 4 200
## 21 44 01 10 11 05 22 25 32 34 FG FT Offic Tech Atte	Player Wells, Kendra Johnson, Kiara Anderson, Ne Alsha Bagoett, Calityn Hines, Jordan Gatlin, Ralyawna LaCombe, Candace LaCombe, Candace Hull, Martika Team Totals % 1st Haff: 10-34 29-4% % 1st Haff: 412 33.3% % 1st Haff: 412 31.3% istic bard boll, Eric Koch, Ja Liski: Dard boll, Eric K	f f g g g q	FG-FGA 5-9 4-11 2-7 5-11 5-10 0-1 0-5 1-3 2-2 0-0 24-59 i half: 14 i half: 10 Porter State-No	FG-FGA 0-0 0-0 2-7 5-8 0-3 0-1 0-0 1-3 0-0 0-0 8-22 8-25 56.0 10-12 83.3	0-0 0-0 0-0 0-0 10-13 0-0 0-0 0-0 0-0 10-13	Off 4 0 1 0 2 0 0 0 1 1 1 10 ne: 2	Def 9 10 0 3 1 0 0 1 3 0 1 28 8-4-59 8-22 0-13	Tot 13 10 1 3 3 0 0 1 4 1 2 38 40 76	1 2 0 0 3 0 4 0 1 2 13 .7% .4% .9%	10 8 6 15 20 0 0 3 4 0	0 0 2 4 7 0 1 1 0 0 1	3 1 0 0 3 0 0 1 1 1 0	0 0 0 0 0 0 0 0	1 1 0 0 3 0 0 0 0 0 0 5	36 36 28 37 32 3 10 10 4 4 200 Deadbaseboune 0
## 21 44 01 10 11 05 22 25 32 34 FG FT Dffice Technology	Player Wells, Kendra Johnson, Kiara Johnson, Kiara Baggett, Ashhya Baggett, As	f f g g g q 2no	FG-FGA 5-9 4-11 2-7 5-11 5-10 0-1 0-5 1-3 2-2 0-0 24-59 1 half: 14 1 half: 14 1 half: 10 Porter State-No	FG-FGA 0-0 0-0 2-7 5-8 0-3 0-1 0-0 1-3 0-0 0-0 8-22 4-25 56.6 10 40.0 0-12 83.3	0-0 0-0 0-0 0-0 10-13 0-0 0-0 0-0 0-0 10-13	Off 4 0 1 0 2 0 0 0 1 1 1 10 ne: 2	Def 9 10 0 3 1 0 0 1 3 0 1 28 4-59	Tot 13 10 1 3 3 0 0 1 4 1 2 38 40 36 76	1 2 0 0 3 0 4 0 1 2 13 .7% .4% .9%	10 8 6 15 20 0 0 3 4 0	0 0 2 4 7 0 1 1 0 0 1	3 1 0 0 3 0 0 1 1 0	0 0 0 0 0 0 0 0	1 1 0 0 3 0 0 0 0 0 0 0 5	36 36 28 37 32 3 10 10 4 4 200

Game 29 UT Arlington 53 UTSA 77 March 5, 2011 Convocation Center

SAN ANTONIO — Senior Alysse Davis tied a career high with 22 points and six 3-pointers to lead UTSA to a 77-53 victory against UT Arlington and its second Southland Conference West Division crown in the last three seasons on Saturday at the Convocation Center.

22	4	> 01	fficial I		Box Scor				nal S	tatistic	s			U		3/
UT Arlington 53 • 8-20, 5-11 SuC ***s***Player*** ***GF-Ca*** Fortage*** **GF-Ca*** Forta		-	03/05/						ion C	enter						
## Player					July Alito	o, rexas	(COIII	• • • • • •								
24 Player	UT	Arlington 53 • 8-20,	5-1													
23 Warfun, Shahyn f 4-5 0-0 0-2 2 5 7 2 2 2 1 0 0																
23 Martin, Shalym f 4-6 2-4 0-1 0 2 4 10 1 5 0 3 3 3 3 3 3 3 3 3																Mi
33 Smith, Jasmine 2-5 0-0 1-3 2 4 6 3 5 0 2 0 0								5								21
13 DeNuré, Sabreena 9 1-6 1-3 0-0 1 3 4 1 3 2 3 0 0	32															3
29 Simmons, Tamaram 2 2-9 1-3 4-4 0 2 2 0 9 4 2 0 2 Si Green, Mialaka 0-5 0-5 0-0 0 0 0 0 0 1 0 0 Si Green, Mialaka 0-5 0-5 0-0 0 0 0 0 0 1 0 0 15 Parkerr, Klara 2-3 1-2 0-0 1 0 1 2 5 1 2 0 1 15 Parkerr, Klara 2-3 1-2 0-0 1 0 1 2 5 1 2 0 1 16 Riymer, Hallee 2-2 2-2 0-0 0 0 0 0 0 0 0 0											5	0	2			1
30 Green, Malalka 0-5 0-5 0-6 0-0 0 2 0 0 1 0 0 Taylor, Lawlell 0-2 0-2 0-0 0 0 0 0 0 0 0 0																2
10 Taylor, LaMell			g													3
15 Parker, Klara 2-3 1-2 0-0 1 0 1 2 5 1 2 0 1	03															1
23 Rodriguez, Michelle 2-2 2-2 0-0 0 0 0 0 0 0 0 0																
34 Rhymres, Hailee 1-3 0-0 0-1 0 1 0 2 0 2 0 0																18
44 Novanguma, Desherra 3-6 0-0 5-6 4 4 8 8 3 11 1 3 1 0 Team. Team	23															1
Totals	34															
Totals	44			3-6	0-0	5-6				3	11	1	3	1	0	1
Fig. 1 Fig. 2 33 36 36 37 37 36 36 37 37		Team					0	3	3							
FG % 124 fair P.27 31.3 % 726 fair P.25 8.0 % Games: 19-52 4.6 % Feb 1.2 %		Totals		18-52	7-20	10-17	10	24	34	17	53	11	21	1	6	20
22 Player	UT	SA 77 • 15-14, 11-5	SLC	Total	3-Ptr		Rel	boun	ds							
22 And Ser. Kelser 1 3-4																
242 Davis, Alysses 7 8-14 6-10 0-0 0 6 6 1 22 3 0 0 1		Plaver		FG-FGA	FG-FGA	FT-FTA	Off	Def	Tot	PF	TP	lΑ	TO	Blk	Stl	Mi
40 Frankin, Áshleigh f 5-11 0-0 5-5 3 10 13 2 15 1 4 0 5 1			f													
12 Johnson, Kamelsha 0 1-5 0-0 2-2 0 0 0 1 4 0 2 0 3 30 Malore, Jermin 0-2 0-1 0-0 0 0 0 0 0 0 0 0	21	Ansley, Kelsey		3-4	0-0	1-3	0	2	2	5	7	0	2	0	0	1.
12 Johnson, Kamesha 0 1-5 0-0 2-2 0 0 1 4 0 2 0 5	21 24	Ansley, Kelsey Davis, Alysse	f	3-4 8-14 5-11	0-0 6-10	1-3 0-0	0	2	2 6 13	5 1 2	7 22	0 3	2 0 4	0	0 1 3	3:
03 Maione, Jermini 0-2 0-1 0-0 0 0 2 0 0 0 0 0 20 Gardine, Jermini 0-2 0-1 0-0 0 0 2 0 0 0 0 30 Wastunouchia, Jieone 0-1 0-0 0-0 0 2 0 0 0 0 30 Wastunouchia, Jeone 0-1 0-0 0-0 0 0 0 0 0 31 Thorman, Lyndi 0-9 0-0 0-2 2 0 0 0 0 42 Forcier, Corri 0-0 0-0 0 0 0 0 0 0 52 Cooper, Corri 0-0 0-0 0-0 0 0 0 0 0	21 24 40	Ansley, Kelsey Davis, Alysse Franklin, Ashleigh	f	3-4 8-14 5-11	0-0 6-10 0-0	1-3 0-0 5-5	0 0 3	2 6 10	2 6 13	5 1 2	7 22 15	0 3	2 0 4	0	0 1 3 2	3:
22 Gardner, Ashley 1-4 0-1 0-2 0 2 2 2 2 4 1 0 1	21 24 40 10	Ansley, Kelsey Davis, Alysse Franklin, Ashleigh Gregg, Amber	f f	3-4 8-14 5-11 5-10	0-0 6-10 0-0 1-3	1-3 0-0 5-5 3-3	0 0 3 1	2 6 10 1	2 6 13 2	5 1 2 0	7 22 15 14	0 3 1 3	2 0 4 2	0 0	0 1 3 2	3: 3: 3:
39 Wathruschia, Ijeema 0-0 0-0 0-0 0 0 0 0 0 0 0 0 0 0 0 0 3 0 0 0 0	21 24 40 10	Ansley, Kelsey Davis, Alysse Franklin, Ashleigh Gregg, Amber Johnson, Kameisha	f f	3-4 8-14 5-11 5-10 1-5	0-0 6-10 0-0 1-3 0-0	1-3 0-0 5-5 3-3 2-2	0 0 3 1	2 6 10 1 0	2 6 13 2 0	5 1 2 0	7 22 15 14 4	0 3 1 3 0	2 0 4 2 2	0 0 0	0 1 3 2 3	3: 3: 3: 1:
22 Wright, Whitney 0-1 0-0 0-0 0 2 2 1 0 0 1 0 0	21 24 40 10 12 03	Ansley, Kelsey Davis, Alysse Franklin, Ashleigh Gregg, Amber Johnson, Kameisha Malone, Jermini	f f	3-4 8-14 5-11 5-10 1-5 0-2	0-0 6-10 0-0 1-3 0-0 0-1	1-3 0-0 5-5 3-3 2-2 0-0	0 0 3 1 0	2 6 10 1 0	2 6 13 2 0	5 1 2 0 1	7 22 15 14 4 0	0 3 1 3 0	2 0 4 2 2	0 0 0	0 1 3 2 3 0	3: 3: 3: 1:
34 Thorman, Lyndi 3-9 0-0 1-2 2 4 6 4 11 1 2 0 1 4 2 Forcier, Corne 5-1 0-0 0-0 0 0 0 0 0 0 0 0 0 0 0 0 0 0 0	21 24 40 10 12 03 22	Ansley, Kelsey Davis, Alysse Franklin, Ashleigh Gregg, Amber Johnson, Kameisha Malone, Jermini Gardner, Ashley	f f	3-4 8-14 5-11 5-10 1-5 0-2 1-4	0-0 6-10 0-0 1-3 0-0 0-1	1-3 0-0 5-5 3-3 2-2 0-0 0-2	0 0 3 1 0 0	2 6 10 1 0 0 2	2 6 13 2 0 0	5 1 2 0 1 2	7 22 15 14 4 0 2	0 3 1 3 0 0 4	2 0 4 2 2 0 1	0 0 0 0 0 0	0 1 3 2 3 0	3: 3: 3: 3: 1:
42 Forcier, Corrie 1-1 0-0 0-0 0 0 0 0 0 0 0	21 24 40 10 12 03 22 30	Ansley, Kelsey Davis, Alysse Franklin, Ashleigh Gregg, Amber Johnson, Kameisha Malone, Jermini Gardner, Ashley Waturuocha, Ijeoma	f f	3-4 8-14 5-11 5-10 1-5 0-2 1-4 0-0	0-0 6-10 0-0 1-3 0-0 0-1 0-1 0-1	1-3 0-0 5-5 3-3 2-2 0-0 0-2 0-0	0 0 3 1 0 0 0	2 6 10 1 0 0 2	2 6 13 2 0 0 2	5 1 2 0 1 2 0 0	7 22 15 14 4 0 2	0 3 1 3 0 0 4 0	2 0 4 2 2 0 1	0 0 0 0 0 0 0	0 1 3 2 3 0 1	3: 3: 3: 3: 1:
55 COOPEP, COFI 0-0 0-0 0-0 2 0 2 0 2 0 0 1 0 0 0 0 Team Totals Totals 12-12 41.8% 2nd half: 15-29 13.7% Game: 27-64 47.5% 54.6% 2nd half: 15-29 13.7% Game: 27-64 47.5% 54.6% 2nd half: 15-29 13.7% Game: 27-64 47.5% 54.6% 54.6% 2nd half: 15-29 13.7% Game: 27-64 47.5% 54.6% 54	21 24 40 10 12 03 22 30 32	Ansley, Kelsey Davis, Alysse Franklin, Ashleigh Gregg, Amber Johnson, Kameisha Malone, Jermini Gardner, Ashley Waturuocha, Ijeoma Wright, Whitney	f f	3-4 8-14 5-11 5-10 1-5 0-2 1-4 0-0 0-1	0-0 6-10 0-0 1-3 0-0 0-1 0-1 0-1 0-0	1-3 0-0 5-5 3-3 2-2 0-0 0-2 0-0	0 0 3 1 0 0 0	2 6 10 1 0 0 2 0 2	2 6 13 2 0 0 2	5 1 2 0 1 2 0 0 1	7 22 15 14 4 0 2 0	0 3 1 3 0 0 4 0	2 0 4 2 2 0 1 0	0 0 0 0 0 0 0 0	0 1 3 2 3 0 1 0	3: 3: 3: 3: 1: 2:
Team 2 2 1 3 1 1 1 1 1 1 1 1 1 1 1 1 1 1 1 1	21 24 40 10 12 03 22 30 32 34	Ansley, Kelsey Davis, Alysse Franklin, Ashleigh Gregg, Amber Johnson, Kameisha Malone, Jermini Gardner, Ashley Waturuocha, Ijeoma Wright, Whitney Thorman, Lyndi	f f	3-4 8-14 5-11 5-10 1-5 0-2 1-4 0-0 0-1 5-9	0-0 6-10 0-0 1-3 0-0 0-1 0-1 0-0 0-0 0-0	1-3 0-0 5-5 3-3 2-2 0-0 0-2 0-0 0-0 1-2	0 0 3 1 0 0 0 0	2 6 10 1 0 0 2 0 2 4	2 6 13 2 0 0 2 0 2 6	5 1 2 0 1 2 0 0 1 4	7 22 15 14 4 0 2 0 0	0 3 1 3 0 0 4 0 0	2 0 4 2 2 0 1 0 1 2	0 0 0 0 0 0 0 0 0	0 1 3 2 3 0 1 0 0	1: 3: 3: 3: 1: 2: 2:
Till	21 24 40 10 12 03 22 30 32 34 42	Ansley, Kelsey Davis, Alysse Franklin, Ashleigh Gregg, Amber Johnson, Kameisha Malone, Jermini Gardner, Ashley Waturuocha, Ijeoma Wright, Whitney Thorman, Lyndi Forcier, Corrie	f f	3-4 8-14 5-11 5-10 1-5 0-2 1-4 0-0 0-1 5-9 1-1	0-0 6-10 0-0 1-3 0-0 0-1 0-1 0-0 0-0 0-0	1-3 0-0 5-5 3-3 2-2 0-0 0-2 0-0 0-0 1-2 0-0	0 0 3 1 0 0 0 0 0	2 6 10 1 0 0 2 0 2 4 0	2 6 13 2 0 0 2 0 2 6 0	5 1 2 0 1 2 0 0 0 1 4 0	7 22 15 14 4 0 2 0 0 11 2	0 3 1 3 0 0 4 0 0 1	2 0 4 2 2 0 1 0 1 2	0 0 0 0 0 0 0 0 0	0 1 3 2 3 0 1 0 0 1	1: 3: 3: 3: 1: 2:
30° b) 12 feat 44 de 44 de 20° b) 20° b) 13° b) 50° b) 60° b) 60° b) 60° b) 60° b) 70° b) 60° b) 70° b)	21 24 40 10 12 03 22 30 32 34 42	Ansley, Kelsey Davis, Alysse Franklin, Ashleigh Gregg, Amber Johnson, Kameisha Malone, Jermini Gardner, Ashley Waturuocha, Ijeoma Wright, Whitney Thorman, Lyndi Forcier, Corrie Cooper, Cori	f f	3-4 8-14 5-11 5-10 1-5 0-2 1-4 0-0 0-1 5-9 1-1	0-0 6-10 0-0 1-3 0-0 0-1 0-1 0-0 0-0 0-0	1-3 0-0 5-5 3-3 2-2 0-0 0-2 0-0 0-0 1-2 0-0	0 0 3 1 0 0 0 0 0 2	2 6 10 1 0 0 2 0 2 4 0	2 6 13 2 0 0 2 0 2 6 0 2	5 1 2 0 1 2 0 0 0 1 4 0	7 22 15 14 4 0 2 0 0 11 2	0 3 1 3 0 0 4 0 0 1	2 0 4 2 2 0 1 0 1 2	0 0 0 0 0 0 0 0 0	0 1 3 2 3 0 1 0 0 1	1: 3: 3: 3: 1: 2:
Technical fouls: UT Arlington-None. UTSA-None.	21 24 40 10 12 03 22 30 32 34 42	Ansley, Kelsey Davis, Alysse Franklin, Ashleigh Gregg, Amber Johnson, Kameisha Malone, Jermini Gardner, Ashley Waturuocha, Ijeoma Wright, Whitney Thorman, Lyndi Forcier, Corrie Cooper, Cori Team	f f	3-4 8-14 5-11 5-10 1-5 0-2 1-4 0-0 0-1 5-9 1-1 0-0	0-0 6-10 0-0 1-3 0-0 0-1 0-1 0-0 0-0 0-0 0-0	1-3 0-0 5-5 3-3 2-2 0-0 0-2 0-0 1-2 0-0 0-0	0 0 3 1 0 0 0 0 0 2 2	2 6 10 1 0 0 2 0 2 4 0 0	2 6 13 2 0 0 2 0 2 6 0 2 3	5 1 2 0 1 2 0 0 1 4 0	7 22 15 14 4 0 2 0 0 11 2	0 3 1 3 0 0 4 0 0 1	2 0 4 2 2 0 1 0 1 2 0	0 0 0 0 0 0 0 0 0 0 0	0 1 3 2 3 0 1 0 0 1 0 0	1 3 3 3 1 2
UT Arlington 26 27 53 Points Paint T/O Chance Break Be	21 24 40 10 12 03 22 30 32 34 42 55	Ansley, Kelsey Davis, Alyses Franklin, Ashleigh Gregg, Ambel Johnson, Kameisha Malone, Jermini Gardner, Ashleigh Gardner, Ashleigh Gardner, Ashleigh Gardner, Ashleigh Gardner, Ashleigh Todan Forcier, Corrie Cooper, Cori Team Totals % 1st Half: 4-92 44.8% % 1st Half: 4-9 44.4% % 1st Half: 6-8 83.3%	f f g g g 2no	3-4 8-14 5-11 5-10 1-5 0-2 1-4 0-0 0-1 5-9 1-1 0-0 29-61 6 half: 15 6 half: 3 6 half: 7	0-0 6-10 0-0 1-3 0-0 0-1 0-1 0-0 0-0 0-0 0-0 7-15 i-29 51.7 i-6 50.0 -11 63.6	1-3 0-0 5-5 3-3 2-2 0-0 0-2 0-0 1-2 0-0 0-0 12-17 7% Gan 3% Gan	0 0 3 1 0 0 0 0 0 2 2 2 10	2 6 10 1 0 0 2 0 2 4 0 0 1 2 2 4 0 0 1 2 7 7 7 7 7 7 7 7 7 7 7 7 7 7 7 7 7 7	2 6 13 2 0 0 2 6 0 2 6 0 2 3 3 8 4 7 4 6 6 6 7 8 7 8 8 8 8 8 7 8 8 8 8 8 8 8 8	5 1 2 0 1 2 0 0 1 4 0 0 1 4 0 0	7 22 15 14 4 0 2 0 0 11 2	0 3 1 3 0 0 4 0 0 1	2 0 4 2 2 0 1 0 1 2 0	0 0 0 0 0 0 0 0 0 0	0 1 3 2 3 0 1 0 0 0 1 0 0	20 20 20 20
UTA 14 15 8 2 2	21 24 40 10 12 03 22 30 32 34 42 55 FG 3FG FT Office Tech	Anslev, Kelsev Davis, Alyses Franklin, Ashleigh Gregg, Ambeisha Gregg, Ambeisha Gardner, Ashleigh Waturuocha, Ijeoma Wright, Whitney Thorman, Lyndi Forcier, Corrie Cooper, Cori Totals % 1st Half: 14-32 43.8% % 1st Half: 49-44.4% % 1st Half: 56-83.3% inclaid fouls: UT Arlington-No-indiane: 378	f f g g g g g g g g g g g g g g g g g g	3-4 8-14 5-11 5-10 1-5 0-2 1-4 0-0 0-1 5-9 1-1 0-0 29-61 d half: 15 d half: 3 d half: 7 swrence, (15 TSA-None	0-0 6-10 0-0 1-3 0-0 0-1 0-1 0-0 0-0 0-0 0-0 0-0 7-15 6-6 50.6 -11 63.6 Casey Hai	1-3 0-0 5-5 3-3 2-2 0-0 0-2 0-0 1-2 0-0 0-0 12-17 7% Gan 3% Gan	0 0 3 1 0 0 0 0 0 2 2 2 10	2 6 10 1 0 0 2 0 2 4 0 0 1 2 2 4 0 0 1 2 7 7 7 7 7 7 7 7 7 7 7 7 7 7 7 7 7 7	2 6 13 2 0 0 2 6 0 2 6 0 2 3 3 8 4 7 4 6 6 6 7 8 7 8 8 8 8 8 7 8 8 8 8 8 8 8 8	5 1 2 0 1 1 2 0 0 1 4 0 0 0 1 1 6 6 6 6 6 6 6 6	7 22 15 14 4 0 2 0 0 11 2 0	0 3 1 3 0 0 4 0 0 1 0 1	2 0 4 2 2 0 1 0 1 2 0 0	0 0 0 0 0 0 0 0 0 0 0 0	0 1 3 2 3 0 1 0 0 0 1 0 0	20 20 20 20
UISA 3/ 4U // UTSA 38 19 7 2 1	21 24 40 10 12 03 22 30 32 34 42 55 FG 3FG Tech Atte	Ansley, Kelsey Davis, Alyses Franklin, Ashleigh Gregg, Amber Gregg, Amber Gregg, Amber Malone, Jermini Gardner, Ashley Waturuocha, Ijeoma Wright, Whitney Grorier, Corrie Cooper, Corl Team Totals % 1st Half: 14-32 43.8% % 1st Half: 14-35 43.8% % 1st Half: 4-36 43.3% stalking from the Common Amber 21 r. S. stalking from the Common Amber 22 r. S. stalking from the Co	f f f g g g g g g g g g g g g g g g g g	3-4 8-14 5-11 5-10 1-5 0-2 1-4 0-0 0-1 5-9 1-1 0-0 29-61 29-61 3 half: 3 6 half: 3 7 half: 7	0-0 6-10 0-0 1-3 0-0 0-1 0-1 0-0 0-0 0-0 0-0 0-0 7-15 6-6 50.0 -11 63.6 Casey Hai	1-3 0-0 5-5 3-3 2-2 0-0 0-2 0-0 1-2 0-0 0-0 12-17 7% Gan 3% Gan	0 0 3 1 0 0 0 0 0 2 2 2 10	2 6 10 1 0 0 0 2 0 0 2 4 0 0 1 1 28 29-61 7-15 12-17	2 6 13 2 0 0 2 2 6 0 2 3 38 47 70 70	5 1 2 0 1 2 0 0 1 4 0 0 1 1 4 0 0 1 1 1 1 1 1 1 1 1	7 22 15 14 4 0 2 0 0 11 2 0	0 3 1 3 0 0 4 0 0 1 0 1 1 3	2 0 4 2 2 0 1 1 2 0 0 1 1 2 1 4	0 0 0 0 0 0 0 0 0 0 0 0 0 0 0 0 0 0 0 0	0 1 3 2 3 0 0 1 0 0 0 1 1 1	20 20 20 20 20 20 20 20 20 20 20 20 20 2
	21 24 40 10 12 03 22 30 32 34 42 55 FG 3FG FT Offfic Tech	Ansley, Kelsey Davis, Alyses Franklin, Ashleigh Johnson, Kameisha Malone, Jermini Gardner, Ashley Waturuochis, Ijeoma Thorman, Lyndi Forcier, Cori Cooper, Cori Totals % 1st Half: 4-9 44-4% % 1st Half: 4-9 44-4% 1st Half: 4-9 4	f f g g g g g g g g g g g g g g g g g g	3-4 8-14 5-11 5-10 1-5 0-2 1-4 0-0 0-1 5-9 1-1 0-0 29-61 6 half: 15 6 half: 15 6 half: 15 6 half: 27 15 15 15 15 15 15 16 16 16 16 16 16 16 16 16 16 16 16 16	0-0 6-10 0-0 1-3 0-0 0-1 0-1 0-0 0-0 0-0 0-0 0-0 7-15 5-29 51.7 6-50.6 6-50.6 6-50.6 6-50.6 6-50.6	1-3 0-0 5-5 3-3 2-2 0-0 0-2 0-0 1-2 0-0 0-0 12-17 7% Gan 3% Gan	0 0 3 1 0 0 0 0 0 2 2 2 10	2 6 10 1 0 0 2 0 2 4 0 0 1 28 29-61 7-15 12-17	2 6 13 2 0 0 2 2 6 0 2 3 38 47 70 15 15 15 15 15 15 15 15 15 15 15 15 15	5 1 2 0 1 1 2 0 0 1 4 0 0 1 1 4 0 0 1 1 1 6 1 6 1 6 1 6 1 6 1 6 1 6 1 6	7 22 15 14 4 0 0 0 0 11 2 0 77	0 3 1 3 0 0 4 0 0 1 1 3 1 3 1 1 1 1 1 1 1 1 1 1 1 1 1	2 0 4 2 2 2 0 1 1 2 2 0 0 1 1 4 2 1 4 1 4	0 0 0 0 0 0 0 0 0 0 0 0 0 0	0 1 3 2 3 3 0 0 1 0 0 0 0 1 1 1 I I I I I I I I I I	200 200 200 200 200 200 200 200 200 200

Game 30 No. 5 Sam Houston State 61 No. 4 UTSA 69 March 8, 2011 Merrell Center

KATY — Senior Ashleigh Franklin scored a career-high 33 points, including a Southland Conference Tournament-record 15 free throws, and also pulled down 14 rebounds to help No. 4 seed UTSA defeat fifth-seeded Sam Houston State, 69-61, in Tuesday's last quarterfinal at the Merrell Center.

Sa	m Houston State 61 • 17	-14												
		Total	3-Ptr		Ret	ooun	ds							
	Plaver	FG-FG	A FG-FGA	FT-FTA	Off	Def	Tot	PF	TP	Α	TO	Blk	Stil	Min
10	Martin, Britni f	1-13	1-7	3-5	4	2	6	3	6	2	2	0	0	38
30	Thomas, Sequeena f	9-20	1-2	0-1	4	11	15	4	19	0	3	2	1	39
42	Austin, Terrah f	0-2	0-0	2-2	3	2	5	3	2	0	1	1	ō	19
11	Echols, Khamra q	4-15	0-6	1-2	0	4	4	3	9	7	1	0	0	34
34	Smith, Chanice q	3-14	1-6	5-6	3	0	3	3	12	1	1	0	0	37
03	Johnson, Jasmine	5-10	3-7	0-0	1	3	4	2	13	1	0	0	2	19
04	Thomas, Jaleesa	0-1	0-0	0-0	0	0	0	1	0	0	1	0	0	2
14	Davis, Clarke	0-0	0-0	0-0	1	0	1	2	0	0	2	0	0	- 4
24	Jones, Ashton	0-0	0-0	0-0	0	0	0	0	ō	0	0	0	ō	5
32	Tucker, Zoe	0-0	0-0	0-0	0	0	0	0	0	0	0	0	0	2
33	Carter, Nyha	0-0	0-0	0-0	0	0	0	2	0	0	Ö	0	0	1
	Team				5	3	8							
	Totals	22-7	6-28	11-16	21	25	46	23	61	11	11	3	3	200
3FC		i half:	11-39 28.2		ne: 2			.3%						Neadba eboun
	「% 1st Half: 7-12 58.3% 2n 'SA 69 • 16-14	i half:	4-4 10		ne: 1	1-16	68	.4% .8%					Re	1
UT	SA 69 • 16-14 Player	Total	4-4 10 3-Ptr A FG-FGA	0.0 Gar	Ret Off	1-16 oun Def	ds Tot	.8% PF	TP 6		TO 1		Sti	1 Min
UT	SA 69 • 16-14 Player Thorman, Lyndi f	i half: Total	3-Ptr A FG-FGA 0-1	0.0 Gar	ne: 1	1-16 ooun	68 ds	.8%	TP 6 33	A 0 4	TO 1 3	Blk 3 0		1
## 34 40	SA 69 • 16-14 Player Thorman, Lyndi f	Total	3-Ptr A FG-FGA 0-1	FT-FTA	Ret Off	1-16 oun Def	ds Tot	PF 1 3 0	6 33 14	0	1	3 0 0	Sti 0 1	Min 28
## 34 40 10	Player Thorman, Lyndi f Franklin, Ashleigh f	Total FG-FG 3-6 8-16	3-Ptr A FG-FGA 0-1 2-3	FT-FTA 0-1 15-16	Ret Off 3	1-16 ooun Def 4	ds Tot 7	PF 1 3	6 33	0	1 3	3	Sti 0 1	Min 28 40
## 34 40 10 22	Player Thorman, Lyndi f Franklin, Ashleigh f Gregg, Amber g	Total FG-FG 3-6 8-16 4-11	3-Ptr A FG-FGA 0-1 2-3 2-3	0.0 Gar FT-FTA 0-1 15-16 4-5	Ret Off 3 3	1-16 ooun Def 4 11	ds Tot 7 14	PF 1 3 0 3 1	6 33 14 7	0 4 1	1 3 5	3 0 0	Sti 0 1	Min 28 40 37
## 34 40 10 22 24	SA 69 • 16-14 Player Thorman, Lyndi f Franklin, Ashleigh f Gregg, Amber g Gardner, Ashley g	Total FG-FG 3-6 8-16 4-11 3-8	3-Ptr A FG-FGA 0-1 2-3 2-3 1-2	FT-FTA 0-1 15-16 4-5 0-1	Ret Off 3 3 0	Def 4 11 1	ds Tot 7 14 1	PF 1 3 0 3 1 3	6 33 14 7	0 4 1	1 3 5 4	3 0 0	Sti 0 1 1	Min 28 40 37 30
## 34 40 10 22 24 03	SA 69 • 16-14 Player Thorman, Lyndi Franklin, Ashleigh fregg, Amber Gardner, Ashley g Davis, Alysse Malone, Jermini Johnson, Kameisha	Total FG-FG 3-6 8-16 4-11 3-8 1-5 0-3 0-1	3-Ptr A FG-FGA 0-1 2-3 2-3 1-2 1-5 0-1 0-0	FT-FTA 0-1 15-16 4-5 0-1 0-0 5-6 1-2	Ret Off 3 3 0 0 0 0	Def 4 11 4 3 1	ds Tot 7 14 1 4 3 1	PF 1 3 0 3 1 3 0	6 33 14 7 3 5	0 4 1 1 0 0	1 3 5 4 0 1	3 0 0 0 2 0	Sti 0 1 1 0 1 0	Min 28 40 37 30 31 18 4
## 34 40 10 22 24 03 12 21	SA 69 • 16-14 Player Thorman, Lyndi f Franklin, Ashleigh f Gregg, Amber g Gardner, Ashley g Davis, Alysse q Malone, Jermini Johnson, Kameisha Ansley, Kelsey	Total FG-FG 3-6 8-16 4-11 3-8 1-5 0-3 0-1 0-0	3-Ptr A FG-FGA 0-1 2-3 2-3 1-2 1-5 0-1 0-0 0-0	FT-FTA 0-1 15-16 4-5 0-1 0-0 5-6 1-2 0-0	Ret Off 3 3 0 0 0 0	Def 4 11 1 4 3 1 0	ds Tot 7 14 1 4 3 1 1	PF 1 3 0 3 1 3 0 1	6 33 14 7 3 5 1	0 4 1 1 0 0 1	1 3 5 4 0 1 0	3 0 0 0 2 0 0	Sti 0 1 1 0 0 0 0 0	Min 28 40 37 30 31 18 4
## 34 40 10 22 24 03 12 21	SA 69 • 16-14 Player Thorman, Lyndi f Franklin, Ashleigh f Gregg, Amber g Gardner, Ashley g Davis, Alysse q Malone, Jermini Johnson, Kamelsha Ansley, Kelsey Wright, Whitney	Total FG-FG 3-6 8-16 4-11 3-8 1-5 0-3 0-1	3-Ptr A FG-FGA 0-1 2-3 2-3 1-2 1-5 0-1 0-0	FT-FTA 0-1 15-16 4-5 0-1 0-0 5-6 1-2	Ret Off 3 3 0 0 0 0 0	Def 4 11 4 3 1 1 0 7	ds Tot 7 14 1 4 3 1 1 0 8	PF 1 3 0 3 1 3 0	6 33 14 7 3 5	0 4 1 1 0 0	1 3 5 4 0 1	3 0 0 0 2 0	Sti 0 1 1 0 1 0	Min 28 40 37 30 31 18 4
## 34 40 10 22 24 03 12 21	SA 69 • 16-14 Player Thorman, Lyndi Franklin, Ashleigh Gregg, Amber g Gardner, Ashley g Davis, Alysse q Malone, Jermini Johnson, Kamelsha Ansley, Kelsey Wright, Whitney Team	Total FG-FG 3-6 8-16 4-11 3-8 1-5 0-3 0-1 0-0	3-Ptr A FG-FGA 0-1 2-3 2-3 1-2 1-5 0-1 0-0 0-0	FT-FTA 0-1 15-16 4-5 0-1 0-0 5-6 1-2 0-0	Ret Off 3 3 0 0 0 0 0 1 3	Def 4 11 4 3 1 1 0 7	ds Tot 7 14 1 4 3 1 1 0 8	PF 1 3 0 3 1 3 0 1 4	6 33 14 7 3 5 1 0	0 4 1 1 0 0 1	1 3 5 4 0 1 0 1 2	3 0 0 0 2 0 0 0	Stl 0 1 1 0 0 0 0 0 0	1 28 40 37 30 31 18 4 2
## 34 40 10 22 24 03 12 21 32 FG 3FG	SA 69 • 16-14 Player Therman, Lynd framkin, Ashleigh Gregg, Amber g Gardner, Ashley Davis, Alysse Q Malone, Jermin Johnson, Kamesha Wirott, Whitney Team Totals % 1st Nett: 8-25 32.0% 20 % 1st Nett: 4-7 57.1% 20 % 1st Nett: 4-8 13.3% 20 % 20 % 20 % 20 % 20 % 20 % 20 % 20	Total FG-FG 3-6 8-16 4-11 3-8 1-5 0-3 0-1 0-0 19-5 half:	3-Ptr A FG-FGA 0-1 2-3 2-3 1-2 1-5 0-1 0-0 0-0 1 6-15 11-26 42:12-15 80:0	FT-FTA 0-1 15-16 4-5 0-1 0-0 5-6 1-2 0-0 0-0 25-31 3% Gar	Ret Off 3 3 0 0 0 0 0	1-16 00um Def 4 11 1 4 3 1 1 0 7 4 36 9-51 6-15	ds Tot 7 14 1 1 4 3 1 1 0 8 7 46	PF 1 3 0 3 1 1 3 0 1 4 16 .3% .0%	6 33 14 7 3 5 1	0 4 1 1 0 0 1	1 3 5 4 0 1 0	3 0 0 0 2 0 0	Sti 0 1 1 1 0 0 0 0 0 0 0 3	Min 28 40 37 30 31 18 4 2 10
## 34 40 10 22 24 03 12 21 32 FG 3FG Teich Atte	SA 69 * 16-14 Player Thorman, Lyndi Franklin, Ashleigh Gregg, Amber Gergeg, Amber Gerdner, Ashley 9 Davis, Alysses Monteson, Gemelsha Ansley, Kelsey Wright, Whitney Team Totals % 12 Helf: 8-25 12.0%, 20 % 12 Helf: 8-25 52.0%, 20 % 12 Helf: 8-75 57.1%, 20	Total FG-FG 3-6 8-16 4-11 3-8 1-5 0-3 0-1 0-0 1 19-5: I half: I half: Ron Halone. Un	4-4 100 3-Ptr A FG-FGA 0-1 2-3 1-2 1-5 0-1 0-0 0-0 1 6-15 11-26 42: 12-8 25.6 12-15 80.6 13-14 13-26 14-15 15-26 15-26 15-26 15-26 15-26 16-15	FT-FTA 0-1 15-16 4-5 0-1 0-0 5-6 1-2 0-0 0-0 25-31 3% Gar 3% Gar	Ret Off 3 3 0 0 0 0 0 0 1 1 3 10 ne: 1 ne: 2	1-16 00um Def 4 11 1 4 3 1 1 0 7 4 36 9-51 6-15 15-31	ds Tot 7 14 1 1 4 3 1 1 0 8 7 46	PF 1 3 0 3 1 1 3 0 1 4 16 .3% .0%	6 33 14 7 3 5 1 0	0 4 1 1 0 0 1	1 3 5 4 0 1 0 1 2	3 0 0 0 2 0 0 0	Sti 0 1 1 1 0 0 0 0 0 0 0 3	Min 28 40 37 30 31 18 4 2 10 200 Neadble eboun
## 34 40 10 22 24 03 12 21 32 FG 3FG FT Offick Tech	SA 69 • 16-14 Player Player Franklin, Ashleigh f Franklin, Ashleigh f Franklin, Ashleigh f Franklin, Ashleigh f Baldone, Jermin f Baldone,	Total FG-FG 3-6 8-18 8-18 8-18 8-18 9-18 9-18 9-18 9-18	3-Ptr A FG-FGA 0-1 2-3 1-2 1-2 1-5 0-1 0-0 0-0 1 6-15 11-26 42.: 2-8 25.6 SA-None. ord with 15	FT-FTA 0-1 15-16 4-5 0-1 0-0 5-6 1-2 0-0 0-0 25-31 3% Gar 3% Gar	Ret Off 3 3 0 0 0 0 0 0 1 1 3 10 ne: 1 ne: 2	1-16 00um Def 4 11 1 4 3 1 1 0 7 4 36 9-51 6-15 5-31	ds Tot 7 14 1 4 3 1 1 0 8 7 46 3 8 8 7 8 8 8 8 8 8 8 8 8 8 8 8 8 8 8 8	PF 1 3 0 3 1 1 3 0 1 4 4 16 .3% 6%	6 33 14 7 3 5 1 0 0	0 4 1 1 1 0 0 0 1 0 7	1 3 5 4 0 1 0 1 2 2 17	3 0 0 0 2 0 0 0 1	Sti 0 1 1 0 0 0 0 0 0 0 0 0 0 Ref	Min 28 40 37 30 31 18 4 2 10 200 beadbs
## 34 40 10 22 24 03 12 21 32 FG 3FG FT Offick Tech	SA 69 • 16-14 Player Flaver Franklin, Ashleigh Franklin, Ashleigh Franklin, Ashleigh Gregg, Amber Gregg, Gregge, Gr	Total FG-FG 3-6 8-16 4-11 3-8 1-5 0-3 0-1 0-0 0-1 19-5: d half: d half: lone. UT	3-Ptr A FG-FGA 0-1 2-3 1-2 1-5 0-1 0-0 0-0 1 6-15 80.6 rris SA-None.	FT-FTA 0-1 15-16 4-5 0-1 0-0 5-6 1-2 0-0 0-0 25-31 3% Gar 3% Gar	Ret Off 3 3 0 0 0 0 0 0 1 1 3 10 ne: 1 ne: 2	1-16 00um Def 4 11 1 4 3 1 1 0 7 4 36 9-51 6-15 15-31	ds Tot 7 14 1 1 4 3 1 1 1 0 8 7 46 8 3 8 7 8 8 8 8 8 8 8 8 8 8 8 8 8 8 8 8	PF 1 3 0 3 1 3 0 1 4 4 16 3% 6%	6 33 14 7 3 5 1 0 0	0 4 1 1 0 0 1 0 0 7	1 3 5 4 0 1 0 1 2	3 0 0 0 2 0 0 0 1	Stil 0 1 1 1 0 0 0 0 0 0 0 0 0 Ref	Min 28 40 37 30 31 18 4 2 10 200 Neadble eboun

2010-11 Southland Conference Review

	1	CON		Division E	J	OVE	RALL	I
Standings	W-L	Pct	PF	PA	W-L	Pct	PF	PA
McNeese State	15-1	.938	1124	950	26-7	.788	2280	192 <u>3</u>
Lamar	13-3	.813	1177	1032	25-8	.758	2437	2160
Central Arkansas	11-5	.688	1140	992	21-12	.636	2336	2027
Northwestern State	9-7	.563	1074	1101	14-16	.467	2002	2135
Southeastern La.	5-11	.313	1005	1090	13-16	.448	1830	193 <u>5</u>
Nicholls	3-13	.188	1013	1151	8-21	.276	1807	2029

			West	Division				
		CON	FERENC	E	I	OVE	RALL	I
Standings	W-L	Pct	PF	PA	W-L	Pct	PF	PA
UTSA	11-5	.688	1096	998	16-15	.516	1975	1991
Sam Houston State	11-5	.688	1172	1078	1 <i>7</i> -14	.548	2148	2133
Stephen F. Austin	9-7	.563	1137	1074	12-18	.400	2095	2089
UT Arlington	5-11	.313	964	1044	8-20	.286	1654	1957
Texas State	4-12	.250	1071	1251	9-20	.310	1876	2132
A&M-Corpus Christi	0-16	.000	1061	1273	2-27	.069	1826	2201

2010-11 All-Southland Conference Teams

	First T	eam	
Name	Pos.	CI.	School
Megan Herbert	F	So.	Central Arkansas
Jenna Plumley	G	Sr.	Lamar
Ashlyn Baggett	G	So.	McNeese State
Britni Martin	G	So.	Sam Houston State
Kalis Loyd	G/F	So.	Lamar

Second Team

Name	Pos.	CI.	School
Tammara Marion	G	Jr.	Stephen F. Austin
Amber Gregg	G	Sr.	UTSA
Shalyn Martin	F	Sr.	UT Arlington
Sequeena Thomas	F	So.	UT Arlington
Caitlyn Baggett	G	So.	McNeese State

	Third 1	Team	
Name	Pos.	CI.	School
Monique Whittaker	F	Jr.	Lamar
Ashleigh Franklin	F	Sr.	UTSA
Rashima Jenkins	F	Sr.	Southeastern La.
Brittiany Houston	G	Sr.	Northwestern State
Tamara Simmons	G	Sr.	UT Arlington

Player of the Year: Megan Herbert, UCA Newcomer of the Year: Monique Whittaker, LU Freshman of the Year: KK Babin, Nicholls

Defensive Player of the Year: Shalyn Martin, UTA **Coach of the Year:** Brooks Donald Williams, McNeese State

2011 Southland Conference Tournament March 9-12 • Merrell Center Katy, Texas

Quarterfinals

No. 2 Lamar 81, No. 7 Northwestern St. 77
No. 3 Central Arkansas 64, No. 6 Stephen F. Austin 58
No. 1 McNeese St. 65, No. 8 Southeastern La. 55
No. 4 UTSA 69, No. 5 Sam Houston St. 61

Semifinals

No. 3 Central Arkansas 68, No. 2 Lamar 60 (OT) No. 1 McNeese St. 66, No. 4 UTSA 50

Championship

No. 1 McNeese St. 71, No. 3 Central Arkansas 50

All-Tournament Team

Ashlyn Baggett, McNeese St. (MVP)
Caitlyn Baggett, McNeese St.
Kendra Wells, McNeese St.
Desiree' Rogers, Central Arkansas
Ashleigh Franklin, UTSA



HISTORY & RECORDS

TEAM RECORDS	58
INDIVIDUAL RECORDS	59
CAREER TOP 10 LISTS	
SINGLE-SEASON TOP 10 LISTS	61
1,000-POINT CLUB	62
TOP SCORERS	63
500-REBOUND CLUB	
TOP REBOUNDERS	
HONOR ROLL	
OPPONENT RECORDS	
Annual Leaders	
YEAR-BY-YEAR RESULTS 69-	
ALL-TIME SERIES RECORDS 76-	_
MONICA GIBBS	
ALL-TIME LETTERWINNERS	



MOST POINTS

Game - 113 vs. Schreiner (11/24/90) **Season -** 2,392 in 30 games (1990-91)

FEWEST POINTS

Game - 32 vs. UTEP (1/11/93) Half - 10 at UT Arlington (1/21/97) Season - 1,455 in 28 games (2001-02)

HIGHEST VICTORY MARGIN

67 (105-38) vs. Prairie View A&M (12/7/93)

67 (96-29) vs. Prairie View A&M (2/10/83)

HIGHEST LOSS MARGIN

57 (39-96) at Texas Tech (12/2/98)

HIGHEST SCORING AVERAGE

Season - 79.7 in 30 games (1990-91)

LOWEST SCORING AVERAGE

Season - 51.9 in 28 games (2001-02)

MOST FIELD GOALS MADE

Game - 45 vs. Schreiner (11/24/90)

Season - 872 (1983-84)

FEWEST FIELD GOALS MADE

Game - 11 at Nicholls (1/27/98) **Season -** 516 (2001-02)

MOST FG ATTEMPTED

Game - 78 at Rice (1/4/10) **Season -** 2,069 (2008-09)

FEWEST FG ATTEMPTED

Game - 36 at Baylor (12/16/96) **Season** - 1,367 (1998-99)

HIGHEST FG PERCENTAGE

Game - .706 vs. Texas Southern (12/5/96) **Season -** .478 (800-1,675); 1984-85

LOWEST FG PERCENTAGE

Game - .208 at Tulsa (12/1/07) **Season -** .364 (516-1,418); 2001-02

MOST FREE THROWS MADE

Game - 33 vs. Oral Roberts (2/22/86); 33 at Texas Tech (12/17/88)

Season - 531 (1990-91)

FEWEST FREE THROWS MADE

Game - 0 vs. St. Bonaventure (12/21/10) **Season -** 286 (1981-82)

MOST FREE THROWS ATTEMPTED

Game - 44 vs. Texas Tech (12/17/88); 44 vs. Kent State (12/3/93)

Season - 789 (1990-91)

FEWEST FREE THROWS ATTEMPTED

Game - 3 vs. St. Mary's 2/14/84; 3 vs. St. Bonaventure (12/21/10)

Season - 427 (1981-82)

Team Records

HIGHEST FREE THROW PERCENTAGE

Game - .944 (17-18) vs. North Texas (1/22/96)

Season - .726 (462-636); 2010-11

LOWEST FREE THROW PERCENTAGE

Game - .000 (0-3) vs. St. Bonaventure (12/21/10)

Season - .619 (289-467); 1993-94

MOST 3-POINT FGS MADE

Game - 13 vs. Tulsa (1/5/09)

Season - 229 (2008-09)

FEWEST 3-POINT FGS MADE

Game - 0 multiple times Season - 47 (1996-97)

MOST 3-POINT FGS ATTEMPTED

Game - 37 vs. UT Arlington (2/14/09)

Season - 698 (2008-09)

MOST REBOUNDS

Game - 64 vs. Prairie View A&M (2/8/90) **Season** -1,441 (2008-09)

FEWEST REBOUNDS

Game - 21 at UT Arlington (1/23/07)

Season - 863 (1998-99)

MOST ASSISTS

Game - 34 at Southwestern (11/22/83); 34 vs. Oklahoma City (2/27/84

Season - 529 (1981-82)

FEWEST ASSISTS

Game - 1 at Creighton (2/10/87)

Season - 273 (1998-99)

MOST STEALS

Game - 32 at Hardin Simmons (2/6/84)

Season - 373 (1986-87)

FEWEST STEALS

Game - 0 multiple times Season - 163 (1998-99)

MOST BLOCKED SHOTS

Game - 12 vs. Huston-Tillotson (11/14/10)

Season - 138 (2010-11)

FEWEST BLOCKED SHOTS

Game - 0 multiple times Season - 22 (1996-97)

MOST TURNOVERS

Game - 38 vs. Sam Houston St. (1/12/95)

Season - 679 (1991-92)

FEWEST TURNOVERS

Game - 6 at Central Arkansas (3/2/11); 6

vs. Texas State (3/3/10) **Season -** 420 (1997-98)

MOST FOULS

Game - 33 at UC Irvine (11/26/99)

Season - 653 (1983-84)

FEWEST FOULS

Game - 8 vs. A&M- Corpus Christi (2/2/08)

Season - 471 (2002-03)

MOST DISQUALIFICATIONS

28 (1983-84)

100-Point Games

SCORE	OPPONENT	DATE
113-89	Schreiner	11/24/90
113-91	Oklahoma City	2/27/84
105-38	Prairie View Á&M	12/7/93
100-62	St. Mary's	1/24/89
100-46	Southwestern	11/28/83

90-Point Games

SCORE	OPPONENT	DATE
99-65	UTEP	3/1/86
99-73	Texas State	1/3/84
98-93 (OT)	at Tulane	2/16/91
98-84	New Mexico State	12/31/90
97-89 (OT)	at Central Arkansas	2/11/09
96-78	Sam Houston State	1/29/91
93-62	at Texas A&M-Corpus Christi	
93-55	Huston-Tillotson	12/6/08
93-48	Texas A&M-Commerce	
92-52	Nicholls	2/17/94
92-79	UTEP	2/11/84
92-56	Huston-Tillotson	1/29/83
92-57	Texas Lutheran	12/2/82
91-30	Texas Southern	12/5/96
90-89 (2OT)	vs. Miami (Ohio)	12/29/07
90-53	Southeastern Louisiana	3/3/01
90-41	Hardin-Simmons	2/20/84

Individual Records

POINTS

Game - 40 by Starlite Williams vs. St. Mary's (12/16/86)

Season - 583 by Tammy Rogers (1990-91) Career - 1,607 by Starlite Williams (1983-87)

SCORING AVERAGE

Season - 20.7 by Starlite Williams (1986-87)) Career - 16.6 by Starlite Williams (1983-87)

FIELD GOALS MADE

Game - 16 by Starlite Williams vs St. Mary's (12/16/86)

Season - 229 by Starlite Williams (1986-87) Career - 674 by Starlite Williams (1983-87)

FIELD GOALS ATTEMPTED

Game - 33 by Tammy Rogers vs. Alaska Anchorage (2/23/91)

Season - 482 by Tammy Rogers (1990-91) Career - 1,305 by Starlite Williams (1983-87)

FIELD GOAL PERCENTAGE (minimum attempts)

Game (10) - .928 (13-14) by Starlite Williams vs. Alabama (12/5/86)

Season (200) - .657 (184-280) by Margaret Martinovich (1984-85) Career - .566 (589-1,039) by Margaret Martinovich (1981-85)

FREE THROWS MADE

Game - 17 by Amber Gregg vs. Texas State (2/26/11); 17 by

Monica Gibbs vs. Texas State (3/4/09)

Season - 167 by Monica Gibbs (2008-09); 167 by Tammy Rogers (1990-91)

Career - 553 by Angel Singleton (1993-98)

FREE THROWS ATTEMPTED

Game - 24 by Monica Gibbs vs. Texas State (3/4/09)

Season - 282 by Angel Singleton (1996-97) Career - 811 by Angel Singleton (1993-98)

FREE THROW PERCENTAGE (minimum attempts)

Game (10) - 1.000 (12-12) by Whitney York vs. Central Arkansas (2/10/10; 1.000 (11-11) by Starlite Williams vs. Nevada (11/29/86)

Season (25) - .903 (28-31) by Rhonda Hoffman (1983-84) Career (100) - .822 (259-315) by Amber Gregg (2007-11)

3-POINT FGS MADE

Game - 8 by Terrie Davis vs. Lamar (1/12/08) Season - 82 by Terrie Davis (2007-08)

Career - 200 by Amber Gregg (2007-11)

CONSECUTIVE 3-POINTERS MADE

8 by Nicole Dunson

3-POINT FGS ATTEMPTED

Game - 16 by Jordan Stark vs. UT Arlington (3/14/09)

Season - 224 by Terrie Davis (2007-08) **Career -** 633 by Amber Gregg (2007-11)

3-POINT PERCENTAGE (minimum attempts)

Game (5) - .875 (7-8) by Rosie Smith vs. Stephen F. Austin (1/8/98) **Season (75) -** .441 (52-118) by Nicole Dunson (2005-06)

Career (150) - .419 (98-234) by Nicole Dunson (2004-06)

REBOUNDS

Game - 24 by Margaret Martinovich vs. A&M-Kingsville (11-27-81)

Season - 351 by Onika Anderson (2008-09) Career - 990 by Monica Gibbs (2005-09)

REBOUND AVERAGE (minimum games)

Season (25) - 10.6 (26 games) by Onika Anderson (2008-09) Career (50) - 9.8 (59 games) by Onika Anderson (2007-09)

ASSISTS

Game - 15 by Monica Gibbs vs. Huston-Tillotson (12/6/08)

Season - 221 by Monica Gibbs (2008-09) Career - 693 by Monica Gibbs (2005-09)

STEALS

Game - 9 by Rhonda Hoffman vs. Sam Houston State (1/27/84)

Season - 92 by Starlite Williams (1986-87) Career - 281 by Starlite Williams (1983-87)

BLOCKED SHOTS

Game - 8 by Alysse Davis vs. Huston-Tillotson (11/14/10); 8 by Kim

Duncan vs. Texas State (1/24/85) **Season -** 78 by Alysse Davis (2010-11)

Career - 98 by Alysse Davis (2008-09, 10-11)

GAMES PLAYED

123 by Monica Gibbs (2005-09)

Career Top 10 Lists

Points	Scoring Average	Field Goals Made
Name Yr. Points	Name Games Avg	Name Games FG
1.Starlite Williams 1983-87 _ 1,607	1. Starlite Williams (83-87) 97 16.5	1. Starite Williams (83-87) 97 674
2. Angel Singleton 1994-98 _ 1,565	2. Rosie Smith (97-99) 54 16.3	2. Margaret Martinovich (81-85)_108 589
3. Margaret Martinovich_ 1981-85 _1,480	3. Valerie Wells (82-84) 54 15.3	3. Tisha Boldt (86-91)111 561
4. Monica Gibbs 2005-09 _1,460	4. Angel Singleton (93-98) 105 14.9	4. Angel Singleton (93-98)105 506
5. Tisha Boldt 1986-91 _1,379	5. Nikki Hendrix (01-04) 78 14.4	5. Kim Maxwell (81-84) 81 502
6. Tammy Rogers 1987-91 _1,343	6. Vivian Ewalefo (05-07) 60 14.1	6. Monica Gibbs (05-09)123 490
7. Michelle Martin 1989-93 _1,192	Denise Forestier (990-92)_ 38 14.1	7. Sharon Wilson (85-89)102 460
8. Sharon Wilson 1985-89 _1,173	Karen Gaskin (88-90) 54 14.1	8. Tammy Rogers (87-91) 96 451
9. Amber Gregg 2007-11 _1,143	9. Tammy Rogers (87-91) 96 14.0	9. Michelle Martin (89-93) 103 444
10. Nikki Hendrix 2001-04 _1,122	10. Margaret Martinovich (81-85) 108 13.7	10. Nikki Hendrix (01-04) 81 426
Field Goal Percentage (min. 200 made)	Rebounds	Rebounding Average
Name Games FG%	Name Games Reb	Name Games Avg
1. Margaret Martinovich (81-85) 108567	1. Monica Gibbs (05-09) 123 990	1. Onika Anderson (07-09) _ 59 9.8
2. Onika Anderson (07-09) 59527	2. Margaret Martinovich (81-85) 108 778	2. Ashleigh Franklin (09-11)_ 58 8.7
3. Starlite Williams (83-87) 97516	3. Angel Singleton (93-98) _ 105 730	3. Monica Gibbs (05-09) 123 8.0
	4. Tisha Boldt (86-91) 111 675	
4. Valerie Wells (82-84) 54514 5. Angel Singleton (93-98) _ 105511		4. Vivian Ewalefo (05-07) 60 7.6
· · · · · · · · · · · · · · · · · · ·	· · · — —	5. Valerie Wells (82-84) 54 7.4
6. Karen Gaskin (88-90) 54509	6. Michelle Martin (89-93) 103 590	6. Margaret Martinovich (81-85)_1087.2
7. Tisha Boldt (86-91) 111505	7. Onika Anderson (07-09) _59 579	7. Angel Singleton (93-98) 105 7.0
8. Kim Maxwell (81-84) 81479	8. Debbye Groves (84-88) _ 101 550	8. Keelah Williams (98-00)526.6
9. Renda Churman (97-01) 108475	9. Tiffany Williams (90-94) 102 544	Starlite Williams (83-87) 97 6.6
Debbye Groves (84-88) _ 101475	10. Tammy Rogers (87-91) 96 513	10. Mantha Emory (93-95) 52 6.4
3-pt FG Made	Assists	Steals
3-pt FG Made Name Games 3-pt	Assists Name Games Ast	Steals Name Games Steals
Name Games 3-pt	1	
Name Games 3-pt	Name Games Ast 1. Monica Gibbs (05-09) 123 693	Name Games Steals
Name Games 3-pt 1. Amber Gregg (07-11) 118 200	Name Games Ast 1. Monica Gibbs (05-09) 123 693	Name Games Steals 1. Starlite Williams (83-87) _ 97 281
Name Games 3-pt 1. Amber Gregg (07-11) 118 200 2. Terrie Davis (04-08) 118 195 3. Philicia Ross (90-94) 96 121	Name Games Ast 1. Monica Gibbs (05-09)123 693 2. Tammy Rogers (87-91)96 377 3. Rhonda Hoffman (83-87)102 375	Name Games Steals 1. Starlite Williams (83-87) _ 97 281 2. Michelle Martin (89-93) _ 103 227
Name Games 3-pt 1. Amber Gregg (07-11) 118 200 2. Terrie Davis (04-08) 118 195 3. Philicia Ross (90-94) 96 121 4. Jordan Stark (07-09) 53 111	Name Games Ast 1. Monica Gibbs (05-09)123	Name Games Steals 1. Starlite Williams (83-87) _ 97 281 2. Michelle Martin (89-93) _ 103 227 3. Sharon Wilson (85-89) _ 102 223 4. Rhonda Hoffman (83-87) _ 102 222
Name Games 3-pt 1. Amber Gregg (07-11) 118 200 2. Terrie Davis (04-08) 118 195 3. Philicia Ross (90-94) 96 121 4. Jordan Stark (07-09) 53 111 5. Alysse Davis (08-11) 57 102	Name Games Ast 1. Monica Gibbs (05-09)123	Name Games Steals 1. Starlite Williams (83-87) _ 97 281 2. Michelle Martin (89-93) _ 103 227 3. Sharon Wilson (85-89) _ 102 223 4. Rhonda Hoffman (83-87) _ 102 222 5. Monica Gibbs (05-09) _ 123 207
Name Games 3-pt 1. Amber Gregg (07-11) 118 200 2. Terrie Davis (04-08) 118 195 3. Philicia Ross (90-94) 96 121 4. Jordan Stark (07-09) 53 111 5. Alysse Davis (08-11) 57 102 6. Nicole Dunson (04-06) 54 98	Name Games Ast 1. Monica Gibbs (05-09)123	Name Games Steals 1. Starlite Williams (83-87) _ 97 281 2. Michelle Martin (89-93) _ 103 227 3. Sharon Wilson (85-89) _ 102 223 4. Rhonda Hoffman (83-87) _ 102 222 5. Monica Gibbs (05-09) _ 123 207 6. Terrie Davis (04-08) 118 173
Name Games 3-pt 1. Amber Gregg (07-11) 118 200 2. Terrie Davis (04-08) 118 195 3. Philicia Ross (90-94) 96 121 4. Jordan Stark (07-09) 53 111 5. Alysse Davis (08-11) 57 102 6. Nicole Dunson (04-06) 54 98 7. Rosie Smith (96-98) 54 94	Name Games Ast 1. Monica Gibbs (05-09) 123 693 2. Tammy Rogers (87-91) 96 377 3. Rhonda Hoffman (83-87) 102 375 4. Sharon Wilson (85-89) 102 355 5. Joyce Howard (96-98) 53 333 6. Shelley Seale (81-83) 54 296 7. Kim Reed (01-05) 112 272	Name Games Steals 1. Starlite Williams (83-87) _ 97 281 2. Michelle Martin (89-93) _ 103 227 3. Sharon Wilson (85-89) _ 102 223 4. Rhonda Hoffman (83-87) _ 102 222 5. Monica Gibbs (05-09) _ 123 207 6. Terrie Davis (04-08) 118 173 7. Tammy Rogers (87-91) 96 165
Name Games 3-pt 1. Amber Gregg (07-11) 118 200 2. Terrie Davis (04-08) 118 195 3. Philicia Ross (90-94) 96 121 4. Jordan Stark (07-09) 53 111 5. Alysse Davis (08-11) 57 102 6. Nicole Dunson (04-06) 54 98 7. Rosie Smith (96-98) 54 94 8. Tammy Rogers (87-91) 96 86	Name Games Ast 1. Monica Gibbs (05-09) 123 693 2. Tammy Rogers (87-91) 96 377 3. Rhonda Hoffman (83-87) 102 375 4. Sharon Wilson (85-89) 102 355 5. Joyce Howard (96-98) 53 333 6. Shelley Seale (81-83) 54 296 7. Kim Reed (01-05) 112 272 8. Karen Kroen (83-87) 73 263	Name Games Steals 1. Starlite Williams (83-87) _ 97 281 2. Michelle Martin (89-93) _ 103 227 3. Sharon Wilson (85-89) _ 102 223 4. Rhonda Hoffman (83-87) _ 102 222 5. Monica Gibbs (05-09) _ 123 207 6. Terrie Davis (04-08) 118 173 7. Tammy Rogers (87-91) _ 96 165 8. Latifa Northern (98-02) 109 144
Name Games 3-pt 1. Amber Gregg (07-11) 118 200 2. Terrie Davis (04-08) 118 195 3. Philicia Ross (90-94) 96 121 4. Jordan Stark (07-09) 53 111 5. Alysse Davis (08-11) 57 102 6. Nicole Dunson (04-06) 54 98 7. Rosie Smith (96-98) 54 94 8. Tammy Rogers (87-91) 96 86	Name Games Ast 1. Monica Gibbs (05-09) 123 693 2. Tammy Rogers (87-91) 96 377 3. Rhonda Hoffman (83-87) 102 375 4. Sharon Wilson (85-89) 102 355 5. Joyce Howard (96-98) 53 333 6. Shelley Seale (81-83) 54 296 7. Kim Reed (01-05) 112 272	Name Games Steals 1. Starlite Williams (83-87) _ 97 281 2. Michelle Martin (89-93) _ 103 227 3. Sharon Wilson (85-89) _ 102 223 4. Rhonda Hoffman (83-87) _ 102 222 5. Monica Gibbs (05-09) _ 123 207 6. Terrie Davis (04-08) 118 173 7. Tammy Rogers (87-91) 96 165
Name Games 3-pt 1. Amber Gregg (07-11) 118 200 2. Terrie Davis (04-08) 118 195 3. Philicia Ross (90-94) 96 121 4. Jordan Stark (07-09) 53 111 5. Alysse Davis (08-11) 57 102 6. Nicole Dunson (04-06) 54 98 7. Rosie Smith (96-98) 54 94 8. Tammy Rogers (87-91) 96 86 9. Julie Rampley (00-03) 58 78 10. Denise Forestier (90-92) 38 61	Name Games Ast 1. Monica Gibbs (05-09) 123 693 2. Tammy Rogers (87-91) 96 377 3. Rhonda Hoffman (83-87) 102 375 4. Sharon Wilson (85-89) 102 355 5. Joyce Howard (96-98) 53 333 6. Shelley Seale (81-83) 54 296 7. Kim Reed (01-05) 112 272 8. Karen Kroen (83-87) 73 263 9. Kim Maxwell (81-84) 81 259 10. Melinda Hausefluke (90-94)108 242	Name Games Steals 1. Starlite Williams (83-87) _ 97
Name Games 3-pt 1. Amber Gregg (07-11) 118 200 2. Terrie Davis (04-08) 118 195 3. Philicia Ross (90-94) 96 121 4. Jordan Stark (07-09) 53 111 5. Alysse Davis (08-11) 57 102 6. Nicole Dunson (04-06) 54 98 7. Rosie Smith (96-98) 54 94 8. Tammy Rogers (87-91) 96 86 9. Julie Rampley (00-03) 58 78 10. Denise Forestier (90-92) 38 61	Name Games Ast 1. Monica Gibbs (05-09) 123 693 2. Tammy Rogers (87-91) 96 377 3. Rhonda Hoffman (83-87) 102 375 4. Sharon Wilson (85-89) 102 355 5. Joyce Howard (96-98) 53 333 6. Shelley Seale (81-83) 54 296 7. Kim Reed (01-05) 112 272 8. Karen Kroen (83-87) 73 263 9. Kim Maxwell (81-84) 81 259 10. Melinda Hausefluke (90-94)108 242 Games Played	Name Games Steals 1. Starlite Williams (83-87) _ 97 281 2. Michelle Martin (89-93) _ 103 227 3. Sharon Wilson (85-89) _ 102 223 4. Rhonda Hoffman (83-87) _ 102 222 5. Monica Gibbs (05-09) _ 123 207 6. Terrie Davis (04-08) 118 173 7. Tammy Rogers (87-91) _ 96 165 8. Latifa Northern (98-02) _ 109 144 9. Angel Singleton (93-98) _ 105 140 10. Joyce Howard (96-98) _ 53 137
Name Games 3-pt 1. Amber Gregg (07-11) 118 200 2. Terrie Davis (04-08) 118 195 3. Philicia Ross (90-94) 96 121 4. Jordan Stark (07-09) 53 111 5. Alysse Davis (08-11) 57 102 6. Nicole Dunson (04-06) 54 98 7. Rosie Smith (96-98) 54 94 8. Tammy Rogers (87-91) 96 86 9. Julie Rampley (00-03) 58 78 10. Denise Forestier (90-92) 38 61 Blocks Name Blocks Bk	Name Games Ast 1. Monica Gibbs (05-09) 123 693 2. Tammy Rogers (87-91) 96 377 3. Rhonda Hoffman (83-87) 102 375 4. Sharon Wilson (85-89) 102 355 5. Joyce Howard (96-98) 53 333 6. Shelley Seale (81-83) 54 296 7. Kim Reed (01-05) 112 272 8. Karen Kroen (83-87) 73 263 9. Kim Maxwell (81-84) 81 259 10. Melinda Hausefluke (90-94)108 242 Games Played Name Years Games	Name Games Steals
Name Games 3-pt 1. Amber Gregg (07-11) 118 200 2. Terrie Davis (04-08) 118 195 3. Philicia Ross (90-94) 96 121 4. Jordan Stark (07-09) 53 111 5. Alysse Davis (08-11) 57 102 6. Nicole Dunson (04-06) 54 98 7. Rosie Smith (96-98) 54 94 8. Tammy Rogers (87-91) 96 86 9. Julie Rampley (00-03) 58 78 10. Denise Forestier (90-92) 38 61 Blocks Name Games Bk 1. Alysse Davis (08-11) 57 98	Name Games Ast 1. Monica Gibbs (05-09) 123 693 2. Tammy Rogers (87-91) 96 377 3. Rhonda Hoffman (83-87) 102 375 4. Sharon Wilson (85-89) 102 355 5. Joyce Howard (96-98) 53 333 6. Shelley Seale (81-83) 54 296 7. Kim Reed (01-05) 112 272 8. Karen Kroen (83-87) 73 263 9. Kim Maxwell (81-84) 81 259 10. Melinda Hausefluke (90-94)108 242 Games Played Name Years Games 1. Monica Gibbs 2005-09 123	Name Games Steals 1. Starlite Williams (83-87) _ 97 281 2. Michelle Martin (89-93) _ 103 227 3. Sharon Wilson (85-89) _ 102 223 4. Rhonda Hoffman (83-87) _ 102 222 5. Monica Gibbs (05-09) _ 123 207 6. Terrie Davis (04-08) 118 173 7. Tammy Rogers (87-91) _ 96 165 8. Latifa Northern (98-02) _ 109 144 9. Angel Singleton (93-98) _ 105 140 10. Joyce Howard (96-98) _ 53 137 Games Started Name Starts 1. Monica Gibbs 2005-09 113
Name Games 3-pt 1. Amber Gregg (07-11) 118 200 2. Terrie Davis (04-08) 118 195 3. Philicia Ross (90-94) 96 121 4. Jordan Stark (07-09) 53 111 5. Alysse Davis (08-11) 57 102 6. Nicole Dunson (04-06) 54 98 7. Rosie Smith (96-98) 54 94 8. Tammy Rogers (87-91) 96 86 9. Julie Rampley (00-03) 58 78 10. Denise Forestier (90-92) 38 61 Blocks Name Games Bk 1. Alysse Davis (08-11) 57 98 2. Kim Duncan (83-85) 55 93	Name Games Ast	Name Games Steals
Name Games 3-pt 1. Amber Gregg (07-11) 118 200 2. Terrie Davis (04-08) 118 195 3. Philicia Ross (90-94) 96 121 4. Jordan Stark (07-09) 53 111 5. Alysse Davis (08-11) 57 102 6. Nicole Dunson (04-06) 54 98 7. Rosie Smith (96-98) 54 94 8. Tammy Rogers (87-91) 96 86 9. Julie Rampley (00-03) 58 78 10. Denise Forestier (90-92) 38 61 Blocks Name Games Bk 1. Alysse Davis (08-11) 57 98 2. Kim Duncan (83-85) 55 93 3. Starlite Williams (83-87) 97 88	Name Games Ast	Name Games Steals 1. Starlite Williams (83-87) _ 97 281 2. Michelle Martin (89-93) _ 103 227 3. Sharon Wilson (85-89) _ 102 223 4. Rhonda Hoffman (83-87) _ 102 222 5. Monica Gibbs (05-09) _ 123 207 6. Terrie Davis (04-08) 118 173 7. Tammy Rogers (87-91) 96 165 8. Latifa Northern (98-02) _ 109 144 9. Angel Singleton (93-98) 105 140 10. Joyce Howard (96-98) 53 137 Games Started Name
Name Games 3-pt 1. Amber Gregg (07-11) 118 200 2. Terrie Davis (04-08) 118 195 3. Philicia Ross (90-94) 96 121 4. Jordan Stark (07-09) 53 111 5. Alysse Davis (08-11) 57 102 6. Nicole Dunson (04-06) 54 98 7. Rosie Smith (96-98) 54 94 8. Tammy Rogers (87-91) 96 86 9. Julie Rampley (00-03) 58 78 10. Denise Forestier (90-92) 38 61 Blocks Name Games Bk 1. Alysse Davis (08-11) 57 98 2. Kim Duncan (83-85) 55 93 3. Starlite Williams (83-87) 97 88 4. Mantha Emory (93-95) 52 81	Name Games Ast	Name Games Steals 1. Starlite Williams (83-87) _ 97 281 2. Michelle Martin (89-93) _ 103 _ 227 3. Sharon Wilson (85-89) _ 102 _ 223 4. Rhonda Hoffman (83-87) _ 102 _ 222 5. Monica Gibbs (05-09) _ 123 _ 207 6. Terrie Davis (04-08) _ 118 _ 173 7. Tammy Rogers (87-91) _ 96 _ 165 8. Latifa Northern (98-02) _ 109 _ 144 9. Angel Singleton (93-98) _ 105 _ 140 10. Joyce Howard (96-98) _ 53 _ 137 Games Started Name
Name Games 3-pt 1. Amber Gregg (07-11) 118 200 2. Terrie Davis (04-08) 118 195 3. Philicia Ross (90-94) 96 121 4. Jordan Stark (07-09) 53 111 5. Alysse Davis (08-11) 57 102 6. Nicole Dunson (04-06) 54 98 7. Rosie Smith (96-98) 54 94 8. Tammy Rogers (87-91) 96 86 9. Julie Rampley (00-03) 58 78 10. Denise Forestier (90-92) 38 61 Blocks Name Games Bk 1. Alysse Davis (08-11) 57 98 2. Kim Duncan (83-85) 55 93 3. Starlite Williams (83-87) 97 88 4. Mantha Emory (93-95) 52 81 5. Lacy Mingee (01-06) 113 70	Name Games Ast	Name Games Steals 1. Starlite Williams (83-87) _ 97 281 2. Michelle Martin (89-93) _ 103 _ 227 3. Sharon Wilson (85-89) _ 102 _ 223 4. Rhonda Hoffman (83-87) _ 102 _ 222 5. Monica Gibbs (05-09) _ 123 _ 207 6. Terrie Davis (04-08) _ 118 _ 173 7. Tammy Rogers (87-91) _ 96 _ 165 8. Latifa Northern (98-02) _ 109 _ 144 9. Angel Singleton (93-98) _ 105 _ 140 10. Joyce Howard (96-98) _ 53 _ 137 Games Started Name
Name Games 3-pt 1. Amber Gregg (07-11) 118 200 2. Terrie Davis (04-08) 118 195 3. Philicia Ross (90-94) 96 121 4. Jordan Stark (07-09) 53 111 5. Alysse Davis (08-11) 57 102 6. Nicole Dunson (04-06) 54 98 7. Rosie Smith (96-98) 54 94 8. Tammy Rogers (87-91) 96 86 9. Julie Rampley (00-03) 58 78 10. Denise Forestier (90-92) 38 61 Blocks Name Games Bk 1. Alysse Davis (08-11) 57 98 2. Kim Duncan (83-85) 55 93 3. Starlite Williams (83-87) 97 88 4. Mantha Emory (93-95) 52 81 5. Lacy Mingee (01-06) 113 70 6. Monica Gibbs (05-09) 90 69	Name Games Ast	Name Games Steals 1. Starlite Williams (83-87) _ 97 281 2. Michelle Martin (89-93) _ 103 _ 227 3. Sharon Wilson (85-89) _ 102 _ 223 4. Rhonda Hoffman (83-87) _ 102 _ 222 5. Monica Gibbs (05-09) _ 123 _ 207 6. Terrie Davis (04-08) _ 118 _ 173 7. Tammy Rogers (87-91) _ 96 _ 165 8. Latifa Northern (98-02) _ 109 _ 144 9. Angel Singleton (93-98) _ 105 _ 140 10. Joyce Howard (96-98) _ 53 _ 137 Games Started Name
Name Games 3-pt 1. Amber Gregg (07-11) 118 200 2. Terrie Davis (04-08) 118 195 3. Philicia Ross (90-94) 96 121 4. Jordan Stark (07-09) 53 111 5. Alysse Davis (08-11) 57 102 6. Nicole Dunson (04-06) 54 98 7. Rosie Smith (96-98) 54 94 8. Tammy Rogers (87-91) 96 86 9. Julie Rampley (00-03) 58 78 10. Denise Forestier (90-92) 38 61 Blocks Name Games Bk 1. Alysse Davis (08-11) 57 98 2. Kim Duncan (83-85) 55 93 3. Starlite Williams (83-87) 97 88 4. Mantha Emory (93-95) 52 81 5. Lacy Mingee (01-06) 113 70 6. Monica Gibbs (05-09) 90 69 7. Katie Sandefur (02-06) 116 66	Name Games Ast	Name Games Steals 1. Starlite Williams (83-87) _ 97 281 2. Michelle Martin (89-93) _ 103 227 3. Sharon Wilson (85-89) _ 102 223 4. Rhonda Hoffman (83-87) _ 102 222 5. Monica Gibbs (05-09) _ 123 207 6. Terrie Davis (04-08) 118 173 7. Tammy Rogers (87-91) _ 96 165 8. Latifa Northern (98-02) _ 109 144 9. Angel Singleton (93-98) _ 105 140 10. Joyce Howard (96-98) _ 53 137 Games Started Name
Name Games 3-pt 1. Amber Gregg (07-11) 118 200 2. Terrie Davis (04-08) 118 195 3. Philicia Ross (90-94) 96 121 4. Jordan Stark (07-09) 53 111 5. Alysse Davis (08-11) 57 102 6. Nicole Dunson (04-06) 54 98 7. Rosie Smith (96-98) 54 94 8. Tammy Rogers (87-91) 96 86 9. Julie Rampley (00-03) 58 78 10. Denise Forestier (90-92) 38 61 Blocks Name Games Bk 1. Alysse Davis (08-11) 57 98 2. Kim Duncan (83-85) 55 93 3. Starlite Williams (83-87) 97 88 4. Mantha Emory (93-95) 52 81 5. Lacy Mingee (01-06) 113 70 6. Monica Gibbs (05-09) 90 69 7. Katie Sandefur (02-06) 116 66 Ryba Pawlaczyk (07-09) 60 66	Name Games Ast	Name Games Steals
Name Games 3-pt 1. Amber Gregg (07-11) 118 200 2. Terrie Davis (04-08) 118 195 3. Philicia Ross (90-94) 96 121 4. Jordan Stark (07-09) 53 111 5. Alysse Davis (08-11) 57 102 6. Nicole Dunson (04-06) 54 98 7. Rosie Smith (96-98) 54 94 8. Tammy Rogers (87-91) 96 86 9. Julie Rampley (00-03) 58 78 10. Denise Forestier (90-92) 38 61 Blocks Name Games Bk 1. Alysse Davis (08-11) 57 98 2. Kim Duncan (83-85) 55 93 3. Starlite Williams (83-87) 97 88 4. Mantha Emory (93-95) 52 81 5. Lacy Mingee (01-06) 113 70 6. Monica Gibbs (05-09) 90 69 7. Katie Sandefur (02-06) 116 66 Ryba Pawlaczyk (07-09) 60 66 9. Keelah Wilson (98-00) 52 61 <td> Name Games Ast </td> <td> Name Games Steals 1. Starlite Williams (83-87) _ 97 281 2. Michelle Martin (89-93) _ 103 227 3. Sharon Wilson (85-89) _ 102 223 4. Rhonda Hoffman (83-87) _ 102 222 5. Monica Gibbs (05-09) _ 123 207 6. Terrie Davis (04-08) 118 173 7. Tammy Rogers (87-91) 96 165 8. Latifa Northern (98-02) _ 109 144 9. Angel Singleton (93-98) 105 140 10. Joyce Howard (96-98) 53 137 Games Started Name</td>	Name Games Ast	Name Games Steals 1. Starlite Williams (83-87) _ 97 281 2. Michelle Martin (89-93) _ 103 227 3. Sharon Wilson (85-89) _ 102 223 4. Rhonda Hoffman (83-87) _ 102 222 5. Monica Gibbs (05-09) _ 123 207 6. Terrie Davis (04-08) 118 173 7. Tammy Rogers (87-91) 96 165 8. Latifa Northern (98-02) _ 109 144 9. Angel Singleton (93-98) 105 140 10. Joyce Howard (96-98) 53 137 Games Started Name
Name Games 3-pt 1. Amber Gregg (07-11) 118 200 2. Terrie Davis (04-08) 118 195 3. Philicia Ross (90-94) 96 121 4. Jordan Stark (07-09) 53 111 5. Alysse Davis (08-11) 57 102 6. Nicole Dunson (04-06) 54 98 7. Rosie Smith (96-98) 54 94 8. Tammy Rogers (87-91) 96 86 9. Julie Rampley (00-03) 58 78 10. Denise Forestier (90-92) 38 61 Blocks Name Games Bk 1. Alysse Davis (08-11) 57 98 2. Kim Duncan (83-85) 55 93 3. Starlite Williams (83-87) 97 88 4. Mantha Emory (93-95) 52 81 5. Lacy Mingee (01-06) 113 70 6. Monica Gibbs (05-09) 90 69 7. Katie Sandefur (02-06) 116 66 Ryba Pawlaczyk (07-09) 60 66	Name Games Ast	Name Games Steals

Single-Season Top 10 Lists

Points	Scoring Average	Field Goals Made
Name Games Points	Name Games Avg	Name Games FG
1. Tammy Rogers (90-91) 30 583	1. Starlite Williams (86-87) 26 20.7	1. Starlite Williams (86-87) _ 26 229
2. Starlite Williams(86-87)26 538	2. Tammy Rogers (90-91) 30 19.4	2. Starlite Williams (84-85) _ 28 204
3. Monica Gibbs (08-09)33 514	3. Nikki Hendrix (03-04) 23 17.7	3. Valerie Wells (83-84) 27 195
4. Starlite Williams (84-85) _28 493	4. Starlite Williams (84-85) 28 17.6	4. Onika Anderson (08-09) _ 33 192
5. Vivian Ewalefo (06-07)30 480	5. Margaret Martinovich (82-83) 27 17.4	5. Margaret Martinovich (82-83)_ 27 190
6. Margaret Martinovich (82-83)_27 469	6. Starlite Williams (84-85) 16 17.2	6. Kim Maxwell (83-84) 27 188
7. Valerie Wells (83-84)27 452	7. Rosie Smith (98-99) 26 17.0	7. Tisha Boldt (84-85) 28 184
8. Margaret Martinovich (84-85)_28 451	8. Valerie Wells (83-84) 27 16.7	Margaret Martinovich (84-85) 28 184
9. Onika Anderson (08-09) _33 448	9. Margaret Martinovich (84-85) 28 16.1	9. Vivian Ewalefo (06-07) 30 183
		10. Tammy Rogers (90-91) 30 180
10. Rosie Smith (98-99)26443	10. Angel Singleton (96-97)_ 26 16.2	10. Idininy Rogers (90-91) 30 180
Karen Gaskin (89-90)28 443		
Field Goal % (min 200 attempts)	Rebounding	Rebounding Average
Name FG-FGA FG%	Name Games Reb	Name Games Avg
1. Margaret Martinovich (84-85)184-280657	1. Onika Anderson (08-09) _ 33 351	1. Onika Anderson (08-09)33 10.6
2. Starlite Williams (86-87)229-390587	2. Monica Gibbs (08-09) 33 309	1. Cindy Pavell (81-82) 27 10.0
3. Margaret Martinovich (82-83)190-332572	3. Ryba Pawlaczyk (08-09) _ 33 297	3. Monica Gibbs (08-09) 33 9.4
4. Karen Gaskin (88-89) 127-228557	4. Cindy Pavell (81-82)27271	4. Margaret Martinovich (82-83) 27 9.1
5. Cindy Pavell (81-82) 177-324546	5. Ashleigh Franklin (09-10)_30 268	Keelah Wilson (99-00)28 9.1
6. Kim Maxwell (83-84) _ 188-349539	6. Tisha Boldt (87-88) 30 262	6. Ryba Pawlaczyk (08-09)33 9.0
7. Valerie Wells (83-84) _ 195-365534	7. Margaret Martinovich (82-83)_27 247	7. Ashleigh Franklin (09-10)30 8.9
8. Portia Matthews (90-91)108-203532	8. Monica Gibbs (07-08)33 246	8. Onika Anderson (07-08)26 8.8
Onika Anderson (08-09)192-361532	9. Keelah Wilson (99-00) 28 245	9. Tisha Boldt (90-91)30 8.7
10. Margaret Martinovich (83-84)111-211526	10. Ashleigh Franklin (10-11)28 238	10. Ashleigh Franklin (10-11) 28 8.5
3-pt FG Made	Free Throws	Free Throw % (min 25 attempts)
3-pt FG Made Name Games 3-pt	Free Throws Name Games Made	Free Throw % (min 25 attempts) Name FT-FTA FT%
Name Games 3-pt	Name Games Made	Name FT-FTA FT%
Name Games 3-pt 1. Terrie Davis (07-08) 32 82	Name Games Made 1. Tammy Rogers (90-91) 30 167	Name FT-FTA FT% 1. Rhonda Hoffman (83-84)28-31 903
Name Games 3-pt 1. Terrie Davis (07-08) 32 82 2. Amber Gregg (08-09) 29 73	Name Games Made 1. Tammy Rogers (90-91) 30 167 Moncia Gibbs (08-09) 33 167	Name FT-FTA FT% 1. Rhonda Hoffman (83-84)28-31 903 2. Nicole Dunson (04-05) 25-28 893
Name Games 3-pt 1. Terrie Davis (07-08) 32 82 2. Amber Gregg (08-09) 29 73 3. Alysse Davis (10-11) 31 61	Name Games Made 1. Tammy Rogers (90-91) 30 167 Moncia Gibbs (08-09) 33 167 3. Angel Singleton (94-95) 26 149	Name FT-FTA FT% 1. Rhonda Hoffman (83-84)28-31 903 2. Nicole Dunson (04-05) 25-28 893 3. Kim Maxwell (81-82) 22-25 880
Name Games 3-pt 1. Terrie Davis (07-08) 32 82 2. Amber Gregg (08-09) 29 73 3. Alysse Davis (10-11) 31 61 4. Jordan Stark (07-08) 31 56	Name Games Made 1. Tammy Rogers (90-91) 30 167 Moncia Gibbs (08-09) 33 167 3. Angel Singleton (94-95) 26 149 4. Angel Singleton (96-97) 27 145	Name FT-FTA FT% 1. Rhonda Hoffman (83-84)28-31 903 2. Nicole Dunson (04-05) 25-28 893 3. Kim Maxwell (81-82) 22-25 880 4. Rhonda Hoffman (85-86)49-56 875
Name Games 3-pt 1. Terrie Davis (07-08) 32 82 2. Amber Gregg (08-09) 29 73 3. Alysse Davis (10-11) 31 61 4. Jordan Stark (07-08) 31 56 Tammy Rogers (90-91) 30 56	Name Games Made 1. Tammy Rogers (90-91) 30 167 Moncia Gibbs (08-09) 33 167 3. Angel Singleton (94-95) 26 149 4. Angel Singleton (96-97) 27 145 5. Whitney York (09-10) 29 138	Name FT-FTA FT% 1. Rhonda Hoffman (83-84)28-31 903 2. Nicole Dunson (04-05) 25-28 893 3. Kim Maxwell (81-82) 22-25 880 4. Rhonda Hoffman (85-86)49-56 875 5. Rosie Smith (97-98) 65-76 855
Name Games 3-pt 1. Terrie Davis (07-08) 32 82 2. Amber Gregg (08-09) 29 73 3. Alysse Davis (10-11) 31 61 4. Jordan Stark (07-08) 31 56 Tammy Rogers (90-91) 30 56 6. Jordan Stark (08-09) 22 55	Name Games Made 1. Tammy Rogers (90-91) 30 167 Moncia Gibbs (08-09) 33 167 3. Angel Singleton (94-95) 26 149 4. Angel Singleton (96-97) 27 145 5. Whitney York (09-10) 29 138 6. Monica Gibbs (06-07) 29 136	Name FT-FTA FT% 1. Rhonda Hoffman (83-84)28-31 903 2. Nicole Dunson (04-05) 25-28 893 3. Kim Maxwell (81-82) 22-25 880 4. Rhonda Hoffman (85-86)49-56 875 5. Rosie Smith (97-98) 65-76 855 6. Kim Maxwell (82-83) 22-26 846
Name Games 3-pt 1. Terrie Davis (07-08) 32 82 2. Amber Gregg (08-09) 29 73 3. Alysse Davis (10-11) 31 61 4. Jordan Stark (07-08) 31 56 Tammy Rogers (90-91) 30 56 6. Jordan Stark (08-09) 22 55 7. Terrie Davis (06-07) 30 54	Name Games Made 1. Tammy Rogers (90-91) 30 167 Moncia Gibbs (08-09) 33 167 3. Angel Singleton (94-95) 26 149 4. Angel Singleton (96-97) 27 145 5. Whitney York (09-10) 29 138 6. Monica Gibbs (06-07) 29 136 7. Angel Singleton (97-98) 28 131	Name FT-FTA FT% 1. Rhonda Hoffman (83-84)28-31 903 2. Nicole Dunson (04-05) 25-28 893 3. Kim Maxwell (81-82) 22-25 880 4. Rhonda Hoffman (85-86)49-56 875 5. Rosie Smith (97-98) 65-76 855 6. Kim Maxwell (82-83) 22-26 846 7. Terrie Davis (06-07) 65-77 844
Name Games 3-pt 1. Terrie Davis (07-08) 32 82 2. Amber Gregg (08-09) 29 73 3. Alysse Davis (10-11) 31 61 4. Jordan Stark (07-08) 31 56 Tammy Rogers (90-91) 30 56 6. Jordan Stark (08-09) 22 55 7. Terrie Davis (06-07) 30 54 8. Rosie Smith (97-98) 28 53	Name Games Made 1. Tammy Rogers (90-91) 30 167 Moncia Gibbs (08-09) 33 167 3. Angel Singleton (94-95) 26 149 4. Angel Singleton (96-97) 27 145 5. Whitney York (09-10) 29 138 6. Monica Gibbs (06-07) 29 136 7. Angel Singleton (97-98) 28 131 8. Amber Gregg (10-11) 29 125	Name FT-FTA FT% 1. Rhonda Hoffman (83-84)28-31 903 2. Nicole Dunson (04-05) 25-28 893 3. Kim Maxwell (81-82) 22-25 880 4. Rhonda Hoffman (85-86)49-56 875 5. Rosie Smith (97-98) 65-76 855 6. Kim Maxwell (82-83) 22-26 846 7. Terrie Davis (06-07) 65-77 844 Jordan Stark (08-09) 27-32 844
Name Games 3-pt 1. Terrie Davis (07-08) 32 82 2. Amber Gregg (08-09) 29 73 3. Alysse Davis (10-11) 31 61 4. Jordan Stark (07-08) 31 56 Tammy Rogers (90-91) 30 56 6. Jordan Stark (08-09) 22 55 7. Terrie Davis (06-07) 30 54 8. Rosie Smith (97-98) 28 53 9. Nicole Dunson (05-06) 29 52	Name Games Made 1. Tammy Rogers (90-91) 30 167 Moncia Gibbs (08-09) 33 167 3. Angel Singleton (94-95) 26 149 4. Angel Singleton (96-97) 27 145 5. Whitney York (09-10) 29 138 6. Monica Gibbs (06-07) 29 136 7. Angel Singleton (97-98) 28 131 8. Amber Gregg (10-11) 29 125 9. Angel Singleton (95-96) 22 124	Name FT-FTA FT% 1. Rhonda Hoffman (83-84)28-31 .903 2. Nicole Dunson (04-05) 25-28 .893 3. Kim Maxwell (81-82) 22-25 .880 4. Rhonda Hoffman (85-86)49-56 .875 5. Rosie Smith (97-98) 65-76 .855 6. Kim Maxwell (82-83) 22-26 .846 7. Terrie Davis (06-07) 65-77 .844 Jordan Stark (08-09) 27-32 .844 9. Amber Gregg (10-11) 125-149 .839
Name Games 3-pt 1. Terrie Davis (07-08) 32 82 2. Amber Gregg (08-09) 29 73 3. Alysse Davis (10-11) 31 61 4. Jordan Stark (07-08) 31 56 Tammy Rogers (90-91) 30 56 6. Jordan Stark (08-09) 22 55 7. Terrie Davis (06-07) 30 54 8. Rosie Smith (97-98) 28 53	Name Games Made 1. Tammy Rogers (90-91) 30 167 Moncia Gibbs (08-09) 33 167 3. Angel Singleton (94-95) 26 149 4. Angel Singleton (96-97) 27 145 5. Whitney York (09-10) 29 138 6. Monica Gibbs (06-07) 29 136 7. Angel Singleton (97-98) 28 131 8. Amber Gregg (10-11) 29 125	Name FT-FTA FT% 1. Rhonda Hoffman (83-84)28-31 903 2. Nicole Dunson (04-05) 25-28 893 3. Kim Maxwell (81-82) 22-25 880 4. Rhonda Hoffman (85-86)49-56 875 5. Rosie Smith (97-98) 65-76 855 6. Kim Maxwell (82-83) 22-26 846 7. Terrie Davis (06-07) 65-77 844 Jordan Stark (08-09) 27-32 844
Name Games 3-pt 1. Terrie Davis (07-08) 32 82 2. Amber Gregg (08-09) 29 73 3. Alysse Davis (10-11) 31 61 4. Jordan Stark (07-08) 31 56 Tammy Rogers (90-91) 30 56 6. Jordan Stark (08-09) 22 55 7. Terrie Davis (06-07) 30 54 8. Rosie Smith (97-98) 28 53 9. Nicole Dunson (05-06) 29 52	Name Games Made 1. Tammy Rogers (90-91) 30 167 Moncia Gibbs (08-09) 33 167 3. Angel Singleton (94-95) 26 149 4. Angel Singleton (96-97) 27 145 5. Whitney York (09-10) 29 138 6. Monica Gibbs (06-07) 29 136 7. Angel Singleton (97-98) 28 131 8. Amber Gregg (10-11) 29 125 9. Angel Singleton (95-96) 22 124	Name FT-FTA FT% 1. Rhonda Hoffman (83-84)28-31 .903 2. Nicole Dunson (04-05) 25-28 .893 3. Kim Maxwell (81-82) 22-25 .880 4. Rhonda Hoffman (85-86)49-56 .875 5. Rosie Smith (97-98) 65-76 .855 6. Kim Maxwell (82-83) 22-26 .846 7. Terrie Davis (06-07) 65-77 .844 Jordan Stark (08-09) 27-32 .844 9. Amber Gregg (10-11) 125-149 .839
Name Games 3-pt 1. Terrie Davis (07-08) 32 82 2. Amber Gregg (08-09) 29 73 3. Alysse Davis (10-11) 31 61 4. Jordan Stark (07-08) 31 56 Tammy Rogers (90-91) 30 56 6. Jordan Stark (08-09) 22 55 7. Terrie Davis (06-07) 30 54 8. Rosie Smith (97-98) 28 53 9. Nicole Dunson (05-06) 29 52 10. Amber Gregg (09-10) 28 49	Name Games Made 1. Tammy Rogers (90-91) 30 167 Moncia Gibbs (08-09) 33 167 3. Angel Singleton (94-95) 26 149 4. Angel Singleton (96-97) 27 145 5. Whitney York (09-10) 29 138 6. Monica Gibbs (06-07) 29 136 7. Angel Singleton (97-98) 28 131 8. Amber Gregg (10-11) 29 125 9. Angel Singleton (95-96) 22 124 10. Tisha Boldt (90-91) 30 111	Name FT-FTA FT% 1. Rhonda Hoffman (83-84)28-31 .903 2. Nicole Dunson (04-05) 25-28 .893 3. Kim Maxwell (81-82) 22-25 .880 4. Rhonda Hoffman (85-86)49-56 .875 5. Rosie Smith (97-98) 65-76 .855 6. Kim Maxwell (82-83) 22-26 .846 7. Terrie Davis (06-07) 65-77 .844 Jordan Stark (08-09) 27-32 .844 9. Amber Gregg (10-11) 125-149 .839 10. Amber Gregg (08-09) 66-79 .835
Name Games 3-pt 1. Terrie Davis (07-08) 32 82 2. Amber Gregg (08-09) 29 73 3. Alysse Davis (10-11) 31 61 4. Jordan Stark (07-08) 31 56 Tammy Rogers (90-91) 30 56 6. Jordan Stark (08-09) 22 55 7. Terrie Davis (06-07) 30 54 8. Rosie Smith (97-98) 28 53 9. Nicole Dunson (05-06) 29 52 10. Amber Gregg (09-10) 28 49 Assists Name Games Asts	Name Games Made	Name FT-FTA FT% 1. Rhonda Hoffman (83-84)28-31 .903 2. Nicole Dunson (04-05) 25-28 .893 3. Kim Maxwell (81-82) 22-25 .880 4. Rhonda Hoffman (85-86)49-56 .875 5. Rosie Smith (97-98) 65-76 .855 6. Kim Maxwell (82-83) 22-26 .846 7. Terrie Davis (06-07) 65-77 .844 Jordan Stark (08-09) 27-32 .844 9. Amber Gregg (10-11) 125-149 .839 10. Amber Gregg (08-09) 66-79 .835 Steals Name Games Steals
Name Games 3-pt 1. Terrie Davis (07-08) 32 82 2. Amber Gregg (08-09) 29 73 3. Alysse Davis (10-11) 31 61 4. Jordan Stark (07-08) 31 56 Tammy Rogers (90-91) 30 56 6. Jordan Stark (08-09) 22 55 7. Terrie Davis (06-07) 30 54 8. Rosie Smith (97-98) 28 53 9. Nicole Dunson (05-06) 29 52 10. Amber Gregg (09-10) 28 49 Assists Name Games Asts 1. Monica Gibbs (08-09) 33 221	Name Games Made	Name FT-FTA FT% 1. Rhonda Hoffman (83-84)28-31 .903 2. Nicole Dunson (04-05) 25-28 .893 3. Kim Maxwell (81-82) 22-25 .880 4. Rhonda Hoffman (85-86)49-56 .875 5. Rosie Smith (97-98) 65-76 .855 6. Kim Maxwell (82-83) 22-26 .846 7. Terrie Davis (06-07) 65-77 .844 Jordan Stark (08-09) 27-32 .844 9. Amber Gregg (10-11) 125-149 .839 10. Amber Gregg (08-09) 66-79 .835
Name Games 3-pt 1. Terrie Davis (07-08) 32 82 2. Amber Gregg (08-09) 29 73 3. Alysse Davis (10-11) 31 61 4. Jordan Stark (07-08) 31 56 Tammy Rogers (90-91) 30 56 6. Jordan Stark (08-09) 22 55 7. Terrie Davis (06-07) 30 54 8. Rosie Smith (97-98) 28 53 9. Nicole Dunson (05-06) 29 52 10. Amber Gregg (09-10) 28 49 Assists Name Games Asts 1. Monica Gibbs (08-09) 33 221 2. Joyce Howard (97-98) 28 201	Name Games Made	Name FT-FTA FT% 1. Rhonda Hoffman (83-84)28-31 .903 2. Nicole Dunson (04-05) 25-28 .893 3. Kim Maxwell (81-82) 22-25 .880 4. Rhonda Hoffman (85-86)49-56 .875 5. Rosie Smith (97-98) 65-76 .855 6. Kim Maxwell (82-83) 22-26 .846 7. Terrie Davis (06-07) 65-77 .844 Jordan Stark (08-09) 27-32 .844 9. Amber Gregg (10-11) 125-149 .839 10. Amber Gregg (08-09) 66-79 .835 Steals Name Games Steals
Name Games 3-pt 1. Terrie Davis (07-08) 32 82 2. Amber Gregg (08-09) 29 73 3. Alysse Davis (10-11) 31 61 4. Jordan Stark (07-08) 31 56 Tammy Rogers (90-91) 30 56 6. Jordan Stark (08-09) 22 55 7. Terrie Davis (06-07) 30 54 8. Rosie Smith (97-98) 28 53 9. Nicole Dunson (05-06) 29 52 10. Amber Gregg (09-10) 28 49 Assists Name Games Asts 1. Monica Gibbs (08-09) 33 221 2. Joyce Howard (97-98) 28 201 3. Monica Gibbs (07-08) 33 195	Name Games Made	Name FT-FTA FT% 1. Rhonda Hoffman (83-84)28-31 .903 2. Nicole Dunson (04-05) 25-28 .893 3. Kim Maxwell (81-82) 22-25 .880 4. Rhonda Hoffman (85-86)49-56 .875 5. Rosie Smith (97-98) 65-76 .855 6. Kim Maxwell (82-83) 22-26 .846 7. Terrie Davis (06-07) 65-77 .844 Jordan Stark (08-09) 27-32 .844 9. Amber Gregg (10-11) 125-149 .839 10. Amber Gregg (08-09) 66-79 .835 Steals Name Games Steals 1. Starlite Williams (86-87) _26 92
Name Games 3-pt 1. Terrie Davis (07-08) 32 82 2. Amber Gregg (08-09) 29 73 3. Alysse Davis (10-11) 31 61 4. Jordan Stark (07-08) 31 56 Tammy Rogers (90-91) 30 56 6. Jordan Stark (08-09) 22 55 7. Terrie Davis (06-07) 30 54 8. Rosie Smith (97-98) 28 53 9. Nicole Dunson (05-06) 29 52 10. Amber Gregg (09-10) 28 49 Assists Name Games Asts 1. Monica Gibbs (08-09) 3 3 221 2. Joyce Howard (97-98) 28 201 3. Monica Gibbs (07-08) 33 195 4. Tammy Rogers (90-91) 30 188	Name Games Made	Name FT-FTA FT% 1. Rhonda Hoffman (83-84)28-31903 2. Nicole Dunson (04-05) _ 25-28893 3. Kim Maxwell (81-82) 22-25880 4. Rhonda Hoffman (85-86)49-56875 5. Rosie Smith (97-98)65-76855 6. Kim Maxwell (82-83) 22-26846 7. Terrie Davis (06-07)65-77844
Name Games 3-pt 1. Terrie Davis (07-08) 32 82 2. Amber Gregg (08-09) 29 73 3. Alysse Davis (10-11) 31 61 4. Jordan Stark (07-08) 31 56 Tammy Rogers (90-91) 30 56 6. Jordan Stark (08-09) 22 55 7. Terrie Davis (06-07) 30 54 8. Rosie Smith (97-98) 28 53 9. Nicole Dunson (05-06) 29 52 10. Amber Gregg (09-10) 28 49 Assists Name Games Asts 1. Monica Gibbs (08-09) 33 221 2. Joyce Howard (97-98) 28 201 3. Monica Gibbs (07-08) 33 195	Name Games Made	Name FT-FTA FT% 1. Rhonda Hoffman (83-84)28-31 .903 2. Nicole Dunson (04-05) 25-28 .893 3. Kim Maxwell (81-82) 22-25 .880 4. Rhonda Hoffman (85-86)49-56 .875 5. Rosie Smith (97-98) 65-76 .855 6. Kim Maxwell (82-83) 22-26 .846 7. Terrie Davis (06-07) 65-77 .844 Jordan Stark (08-09) 27-32 .844 9. Amber Gregg (10-11) 125-149 .839 10. Amber Gregg (08-09) 66-79 .835 Steals 1. Starlite Williams (86-87) 26 92 2. Joyce Howard (97-98) 28 79 3. Michelle Martin (91-92) 26 76
Name Games 3-pt 1. Terrie Davis (07-08) 32 82 2. Amber Gregg (08-09) 29 73 3. Alysse Davis (10-11) 31 61 4. Jordan Stark (07-08) 31 56 Tammy Rogers (90-91) 30 56 6. Jordan Stark (08-09) 22 55 7. Terrie Davis (06-07) 30 54 8. Rosie Smith (97-98) 28 53 9. Nicole Dunson (05-06) 29 52 10. Amber Gregg (09-10) 28 49 Assists Name Games Asts Asts 1. Monica Gibbs (08-09) 33 221 2. Joyce Howard (97-98) 28 201 3. Monica Gibbs (07-08) 33 195 4. Tammy Rogers (90-91) 30 188 5. Shelley Seale (82-83) 27 173 6. Monica Gibbs (06-07) 29 139	Name Games Made	Name FT-FTA FT% 1. Rhonda Hoffman (83-84)28-31 .903 2. Nicole Dunson (04-05) 25-28 .893 3. Kim Maxwell (81-82) 22-25 .880 4. Rhonda Hoffman (85-86)49-56 .875 5. Rosie Smith (97-98) 65-76 .855 6. Kim Maxwell (82-83) 22-26 .846 7. Terrie Davis (06-07) 65-77 .844 Jordan Stark (08-09) 27-32 .844 9. Amber Gregg (10-11) 125-149 .839 10. Amber Gregg (08-09) 66-79 .835 Steals Name Games Steals 1. Starlite Williams (86-87) 26 92 2. Joyce Howard (97-98) 28 79 3. Michelle Martin (91-92) 26 76 Michelle Martin (92-93) 26 76
Name Games 3-pt 1. Terrie Davis (07-08) 32 82 2. Amber Gregg (08-09) 29 73 3. Alysse Davis (10-11) 31 61 4. Jordan Stark (07-08) 31 56 Tammy Rogers (90-91) 30 56 6. Jordan Stark (08-09) 22 55 7. Terrie Davis (06-07) 30 54 8. Rosie Smith (97-98) 28 53 9. Nicole Dunson (05-06) 29 52 10. Amber Gregg (09-10) 28 49 Assists Name Assists Name Games Asts 1. Monica Gibbs (08-09) 3 3 221 2. Joyce Howard (97-98) 28 201 3. Monica Gibbs (07-08) 33 195 4. Tammy Rogers (90-91) 30 188 5. Shelley Seale (82-83) 27 173	Name Games Made	Name FT-FTA FT% 1. Rhonda Hoffman (83-84)28-31 .903 2. Nicole Dunson (04-05) 25-28 .893 3. Kim Maxwell (81-82) 22-25 .880 4. Rhonda Hoffman (85-86)49-56 .875 5. Rosie Smith (97-98) 65-76 .855 6. Kim Maxwell (82-83) 22-26 .846 7. Terrie Davis (06-07) 65-77 .844 Jordan Stark (08-09) 27-32 .844 9. Amber Gregg (10-11) 125-149 .839 10. Amber Gregg (08-09) 66-79 .835 Steals Name Games Steals 1. Starlite Williams (86-87) 26 92 2. Joyce Howard (97-98) 28 79 3. Michelle Martin (91-92) 26 76 Michelle Martin (92-93) 26 76 5. Tammy Rogers (90-91) 30 74
Name Games 3-pt 1. Terrie Davis (07-08) 32 82 2. Amber Gregg (08-09) 29 73 3. Alysse Davis (10-11) 31 61 4. Jordan Stark (07-08) 31 56 Tammy Rogers (90-91) 30 56 6. Jordan Stark (08-09) 22 55 7. Terrie Davis (06-07) 30 54 8. Rosie Smith (97-98) 28 53 9. Nicole Dunson (05-06) 29 52 10. Amber Gregg (09-10) 28 49 Assists Name Games Asts Asts 1. Monica Gibbs (08-09) 33 221 2. Joyce Howard (97-98) 28 201 3. Monica Gibbs (07-08) 33 195 4. Tammy Rogers (90-91) 30 188 5. Shelley Seale (82-83) 27 173 6. Monica Gibbs (06-07) 29 139	Name Games Made	Name FT-FTA FT% 1. Rhonda Hoffman (83-84)28-31 .903 2. Nicole Dunson (04-05) 25-28 .893 3. Kim Maxwell (81-82) 22-25 .880 4. Rhonda Hoffman (85-86)49-56 .875 5. Rosie Smith (97-98) 65-76 .855 6. Kim Maxwell (82-83) 22-26 .846 7. Terrie Davis (06-07) 65-77 .844 Jordan Stark (08-09) 27-32 .844 9. Amber Gregg (10-11) 125-149 .839 10. Amber Gregg (08-09) 66-79 .835 Steals Name Games Steals 1. Starlite Williams (86-87) 26 92 2. Joyce Howard (97-98) 28 79 3. Michelle Martin (91-92) 26 76 Michelle Martin (92-93) 26 76 5. Tammy Rogers (90-91) 30 74 6. Sharon Wilson (88-89) 26 71
Name Games 3-pt 1. Terrie Davis (07-08) 32 82 2. Amber Gregg (08-09) 29 73 3. Alysse Davis (10-11) 31 61 4. Jordan Stark (07-08) 31 56 Tammy Rogers (90-91) 30 56 6. Jordan Stark (08-09) 22 55 7. Terrie Davis (06-07) 30 54 8. Rosie Smith (97-98) 28 53 9. Nicole Dunson (05-06) 29 52 10. Amber Gregg (09-10) 28 49 Assists Name Games Asts 1. Monica Gibbs (08-09) 33 221 2. Joyce Howard (97-98) 28 201 3. Monica Gibbs (07-08) 33 195 4. Tammy Rogers (90-91) 30 188 5. Shelley Seale (82-83) 27 173 6. Monica Gibbs (06-07) 29 139 7. Monica Gibbs (07-08) 33 138	Name Games Made	Name FT-FTA FT%
Name Games 3-pt 1. Terrie Davis (07-08) 32 82 2. Amber Gregg (08-09) 29 73 3. Alysse Davis (10-11) 31 61 4. Jordan Stark (07-08) 31 56 Tammy Rogers (90-91) 30 56 6. Jordan Stark (08-09) 22 55 7. Terrie Davis (06-07) 30 54 8. Rosie Smith (97-98) 28 53 9. Nicole Dunson (05-06) 29 52 10. Amber Gregg (09-10) 28 49 Assists Name Games Asts Asts 1. Monica Gibbs (08-09) 33 221 2. Joyce Howard (97-98) 28 201 3. Monica Gibbs (07-08) 33 195 4. Tammy Rogers (90-91) 30 188 5. Shelley Seale (82-83) 27 173 6. Monica Gibbs (06-07) 29 139 7. Monica Gibbs (07-08) 33 138 8. Joyce Howard (96-97) 25 132	Name Games Made	Name FT-FTA FT% 1. Rhonda Hoffman (83-84)28-31

1,000-Point Club



Starlite Williams
Years Played: 1983-87
Games: 97
Average: 16.5
Points: 1,607



Angel Singleton Years Played: 1994-98 Games: 105 Average: 14.9 Points: 1,565



Margaret Martinovich Years Played: 1981-85 Games: 108 Average: 13.7 Points: 1,480



Monica Gibbs Years Played: 2005-09 Games: 123 Average: 11.9 Points: 1,460



Tisha Boldt Years Played: 1986-91 Games: 111 Average: 12.4 Points: 1,379



Tammy Rogers
Years Played: 1987-91
Games: 96
Average: 13.9
Points: 1,343



Michelle Martin Years Played: 1989-93 Games: 103 Average: 11.6 Points: 1,192



Years Played: 1985-89 Games: 102 Average: 11.5 Points: 1,173



Amber Gregg Years Played: 2007-11 Games: 118 Average: 9.7 Points: 1,143



Nikki Hendrix Years Played: 2001-04 Games: 78 Average: 14.4

Points: 1,122



Kim Maxwell Years Played: 1981-84 Games: 81 Average: 13.3 Points: 1,081



Terrie Davis
Years Played: 2004-08
Games: 118
Average: 8.9
Points: 1,052

Top 50 Scorers

RK	PLAYER	POINTS	GAMES	YEARS	RK	PLAYER	POINTS	GAMES	YEARS
1.	Starlite Williams	1,607	97	1983-87	26.	Rhonda Hoffman	661	102	1983-87
2.	Angel Singleton	1,565	105	1993-98	27.	Tiffany Williams	623	102	1990-94
3.	Margaret Martinovich	1,480	108	1981-85	28.	Dewella Holliday	589	55	2002-04
4.	Monica Gibbs	1,460	123	2005-09	29.	Philcia Ross	578	96	1990-94
5.	Tisha Boldt	1,379		986-88, 89-91	30.	Keelah Wilson	538	52	1998-00
6.	Tammy Rogers	1,343	96	1987-91	31.	Denise Forestier	537	38	1990-92
7.	Michelle Martin	1,192	103	1989-93	32.	Tina Camacho	535		1-83, 84-86
8.	Sharon Wilson	1,173	101	1985-89	33.	Carmen Brockman	533	79	1989-92
9.	Amber Gregg	1,143	118	2007-11	34.	Julie Rampley	503		0-01, 02-03
10.	Nikki Hendrix	1,122	78	2001-04	35.	Jene Vanderbilt	501	97	1998-02
11.	Kim Maxwell	1,081	81	1981-84	36.	Jordan Stark	497	53	2007-09
12.	Terrie Davis	1,052	118	2004-08	37.	Amy Alkek	490	53	1986-88
13.	Lacy Mingee	898	115	2001-06	38.	Lisa Smith	480	47	1995-97
14.	Rosie Smith	879	54	1997-99	39.	Kim Reed	478	112	2001-05
15.	Debbye Groves	877	101	1984-88	40.	Nicole Dunson	476	54	2004-06
16.	Vivian Ewalefo	846	60	2005-07	41.	Soonja Roberson	455	77	1995-98
1 <i>7</i> .	Valerie Wells	828	54	1982-84	42.	Niki Foster	437	56	2000-02
18.	Onika Anderson	800	59	2007-09		Alysse Davis	437	57 2008	3-09, 10-11
19.	Whitney York	798	70	2007-P	44.	, Mantha Emory	434	52	1993-95
20.	Katie Sandefur	782	116	2002-06	45.	Ankara King ´	420	46	1992-94
21.	Karen Gaskin	764	54	1988-90	46.	Annie Archambault	416	74	1991-94
22.	Renda Churman	738	108	1997-01	47.	Cindy Pavell	415	27	1981-82
23.	Latifa Northern	717	109	1998-02	48.	Sonya Smith	414	49	1985-87
24.	Ashleigh Franklin	682	58	2009-11	49.	Ryba Pawlaczyk	403	60	2007-09
25.	Melinda Hausenfluke	680	108	1990-94	50.	Kim Duncan	402	55	1983-85

Top Single-Game Scoring Performances

- 1. 40 by Starlite Williams vs. St. Mary's (12/16/86)
- 2. 36 by Angel Singleton vs. Northwestern State (2/1/97)
- 3. 34 by Starlite Williams vs. Minnesota (12/31/84)
- 33 by Ashleigh Franklin vs. Sam Houston State (3/8/11) 4.
- 32 by Rosie Smith vs. Stephen F. Austin (1/8/98) 32 by Tammy Rogers at Texas A&M (12/19/90) 32 by Amber Gregg vs. Jacksonville State (11/28/09)
- 8. 31 by Tammy Rogers at UTPA (1/30/91) 31 by Starlite Williams vs. Baylor (12/6/86)
- 30 by Starlite Williams at Houston (12/3/86)
- 10.
 - 30 by Starlite Williams vs. Rice (12/3/85)
 - 30 by Kim Maxwell vs. Oklahoma City (2/27/84)
 - 30 by Rosie Smith vs. Lamar (2/20/99)



Starlite Williams is UTSA's all-time scoring leader with 1,607 points.

500-Rebound Club



Monica Gibbs
Years Played: 2005-09
Games: 123
Average: 8.0
Rebounds: 990



Margaret Martinovich Years Played: 1981-85 Games: 108 Average: 7.2 Rebounds: 778



Angel Singleton Years Played: 1994-98 Games: 105 Average: 6.9 Rebounds: 730



Tisha Boldt Years Played: 1986-91 Games: 111 Average: 6.1 Rebounds: 675



Starlite Williams Years Played: 1983-87 Games: 97 Average: 6.6 Rebounds: 636



Michelle Martin Years Played: 1989-93 Games: 103 Average: 5.7 Rebounds: 590



Onika Anderson Years Played: 2007-09 Games: 59 Average: 9.8 Rebounds: 579



Debbye Groves Years Played: 1984-88 Games: 101 Average: 5.5 Rebounds: 550



Tiffany Williams Years Played: 1990-94 Games: 102 Average: 5.3 Rebounds: 544



Tammy Rogers
Years Played: 1987-91
Games: 96
Average: 5.3
Rebounds: 513



Ashleigh Franklin Years Played: 2009-11 Games: 58 Average: 8.7 Rebounds: 506

500-Rebound Club

RK	PLAYER	REBOUNDS	GAMES	YEARS	RK	PLAYER	REBOUNDS	GAMES	YEARS
1.	Monica Gibbs	990	123	2005-09	26.	Mantha Emory	334	52	1993-95
2.	Margaret Martinovich	778	108	1981-85	27.	Kim Maxwell	333	81	1981-84
3.	Angel Singleton	730	105	1993-98	28.	Annie Archambault	329	74	1991-94
4.	Tisah Boldt	675	111198	6-88, 89-91	29.	Melinda Hausenfluke	326	108	1990-94
5.	Starlite Williams	636	97	1983-87	30.	Denise Fritz	322	54	1981-83
6.	Michelle Martin	590	103	1989-93	31.	Karen Gaskin	311	54	1988-90
7.	Onika Anderson	579	59	2007-09	32.	Soonja Roberson	299	77	1995-98
8.	Debbye Groves	550	101	1984-88	33.	Dewella Holliday	290	55	2002-04
9.	Tiffany Williams	544	102	1990-94	34.	Sonya Smith	289	49	1985-87
10.	Tammy Rogers	513	96	1987-91	35.	Alysse Daivs	283	57 2008	3-09, 10-11
11.	Ashleigh Franklin	506	58	2009-11	36.	Lisa Smith	280	47	1995-97
12.	Katie Sandefur	473	116	2002-06	37.	Jene Vanderbilt	273	97	1998-02
13.	Vivian Ewalefo	454	60	2005-07	38.	Cindy Pavell	271	27	1981-82
14.	Lacy Mingee	447	115	2001-06	39.	Amber Gregg	253	118	2007-11
15.	Nikki Hendrix	435	78	2001-04	40.	Ankara King	251	46	1992-94
16.	Sharon Wilson	411	101	1985-89	41.	Jordan Stark	243	53	2007-09
1 <i>7</i> .	Valerie Wells	401	54	1982-84	42.	Summer Swoboda	241	55	1996-98
18.	Carmen Brockman	390	79	1989-92	43.	Kim Duncan	239	55	1983-85
19.	Kim Reed	389	112	2001-05		Rosie Smith	239	54	1997-99
20.	Terrie Davis	387	118	2004-08	45.	Philicia Ross	226	96	1990-94
21.	Latifa Northern	381	109	1998-02		Portia Matthews	226	30	1990-91
22.	Ryba Pawlaczyk	375	60	2007-09	47.	Rhonda Hoffman	225	102	1983-87
	Renda Churman	375	108	1997-01	48.	Richelle Parks	224	28	2004-05
24.	Keelah Wilson	342	52	1998-00	49.	Whitney York	221	70	2007-P
25.	Julie Rampley	335	58 2000	0-01, 02-03		Tina Camacho	221	89 1981	-83, 84-86

Top Single-Game Rebounding Performances

- 1. 24 by Margaret Martinovich vs. A&M-Kingsville (11/27/81)
- 2. 23 by Onika Anderson vs. Sam Houston State (2/21/09)
- 3. 22 by Ashleigh Franklin vs. Sam Houston State (2/20/10)
- 20 by Cindy Pavell vs. Texas Lutheran (12/1/81) 4.
- 5. 19 by Ashleigh Franklin at Sam Houston State (1/8/11) 19 by Onika Anderson vs. Texas State (1/26/08) 19 by Vivian Ewalefo vs. Lamar (1/6/07)

 - 19 by Keelah Wilson vs. UT Arlington (12/30/99)
- 9. 18 by Ashleigh Franklin vs. Houston (12/7/09) 18 by Tammy Tilghman vs. Iona (12/9/88)
- 11. 17 by Richelle Parks vs. UT-Martin (12/19/05)
 - 17 by Margaret Martinovich vs. Texas Southern (1/6/83)
 - 17 by Angel Singleton vs. North Texas (1/22/96)
 - 17 by Vivian Ewalefo vs. Northwestern St. (3/3/06)
- 16 by Niki Foster vs. Sam Houston St. (2/22/01) 15.
 - 16 by Keelah Wilson vs. Northwestern St. (1/20/00)
 - 16 by Angel Singleton vs. McNeese St. (1/11/96)
 - 16 by Onika Anderson vs. Northwestern St. (1/19/08)
 - 16 by Onika Anderson vs. Texas A&M-CC (2/2/08)
 - 16 by Onika Anderson vs. McNeese St. (1/10/09)
- 21. 15 by Ashleigh Franklin vs. Nicholls (2/19/11)
 - 15 by Angel Singleton vs. Northwestern St. (2/2/95)
 - 15 by Annie Archambault vs. Sam Houston St. (3/16/94)
 - 15 by Mantha Emory vs. ULM (12/30/93)
 - 15 by Michelle Martin vs. Prairie View A&M (2/10/83)



Monica Gibbs is one of six players in school history to record more than 1,000 points and 500 rebounds.

Honor Roll

Southland Conference Postseason Honors

Player of the Year

2009 — Monica Gibbs

Coach of the Year

2001 — Rae Rippetoe-Blair 2003 — Rae Rippetoe-Blair 2009 — Rae Rippetoe-Blair

Freshman of the Year

1998 — Rosie Smith 2005 — Richelle Parks 2006 — Monica Gibbs

Newcomer of the Year

2002 — Nikki Hendrix 2003 — Dwella Holliday 2006 — Vivana Ewalefo 2008 — Onika Anderson

Defensive Player of the Year

2009 — Monica Gibbs

All-Southland Conference First Team

Nikki Hendrix — 2003 Nikki Hendrix — 2004 Vivian Ewalefo — 2006 Vivuab Ewalefo — 2007 Monica Gibbs — 2008 Monica Gibbs — 2009 Onika Anderson — 2009

Second Team

Angel Singleton — 1997
Joyce Howard — 1998
Rosie Smith — 1999
Keelah Wilson — 2000
Rendra Churman — 2001
Julie Rampley —2001
Nikki Hendrix — 2002
Dewella Holliday — 2004
Richelle Parks — 2005
Monica Gibbs — 2007
Onika Anderson — 2008
Whitney York — 2010
Judy Jones — 2010
Amber Gregg — 2010

Third Team

Julie Rampley — 2003 Tanisha Jackson — 2003 Nicole Dunson — 2006 Terrie Davis — 2008 Ashleigh Franklin — 2010 Ashleigh Franklin — 2011

Honorable Mention

Ryba Pawalczyk — 2009

Southland Tournament MVP

Monica Gibbs — 2008 Onika anderson — 2009

All-Southland Tournament

Rosie Smith — 1998 Nikki Hendrix — 2003 Nikki Hendrix — 2004 Vivian Ewalefo — 2006 Monica Gibbs — 2006 Terrie Davis — 2008 Onika Anderson — 2008 Monica Gibbs — 2009 Jordan Starks — 2009 Ashleigh Franklin — 2011

Academic Awards ESPN The Magazine/CoSIDA Acacdemic All-District IV

2008-09 — Ryba Pawlaczyk (Second Team)

Southland Conference Student-Athlete of the Year

2004-05 — Nicole Duson 2008-09 — Ryba Pawlaczyk

Southland Conference All-Academic

First Team Nicole Dunson — 2005 Ryba Pawlaczyk — 2009

Second Team Alysse Davis — 2011

Individual Opponent Records Single Game Points Scored

43, Amanda Jackson, Miami/Ohio (12/29/07)

Points Scored/Conference Game 35, Tammy Terry, Okla. City (2/27/84)

Field Goals

16, Lisa Foss, No. Illinois (2/22/91)

Field Goals/Conference Game 13, Sheronda Bell, NW St. (1/26/06)

Free Throws

17, Tammy Terry, Okla. City (2/27/84)

Free Throws/Conference Game 17, Tammy Terry, Okla. City (2/27/84)

Free Throw Attempts
21, Katrina Price, SFA (3/5/98)

Free Throw Attempts/Conference 21, Katrina Price, SFA (3/5/98)

Three-Point FG

9, Carin Stites, Oklahoma (1/21/91) Angela Branch, ULM (12/30/93)

3-Point FG/Conference Game 9, Angela Branch, ULM (12/30/93)

Rebounds

21, Kris Veatch, New Mexico St., (1/23/88) Yolanda Wilkerson, Texas St. (12/24/96)

Rebounds/Conference Game 21, Yolanda Wilkerson, Texas St. (12/24/96)

Assists

14, Amy Sheiron, Sam Houston (2/18/99)

Turnovers

12, Lakeita Richardson, Sam Houston (2/10/94)

Blocked Shots

7, Shannon Spriggs, UT Arlington (3/2/95)

Steals

11, Leslie Hale, Sam Houston (2/11/95)

Team Records
Single Game
Points Scored

115 by Houston (12/18/89)

Points Scored/Conference Game 102 by Stephen F. Austin (2/3/96)

Points Scored/Single Half66 (1st half) by Houston (12/18/89)
60 (2nd half) by Houston (11/27/90)

Fewest Points in a Game 26 by Prairie View A&M (1/29/83)

Fewest Points/Conference Game 37 by Texas A&M-Corpus Christi (2/17/10)

Fewest Points Scored/Single Half 8 (first half) by Prairie View A&M (12/3/96)

Most Field Goals 47 by Houston (11/27/90)

Opponent Records

Individual Scoring By An Opponent/Single Game

Pt	s. Player	School	Date	Site	Result
	Amanda Jackson		12/29/07	Convocation Center	
	Lisa Foss	No. Illinois	2/22/91	Anchorage, Alaska	L, 73-103
36	Carin Sites	Oklahoma	1/21/91	Norman, Okla.	L, 86-93
	Kris Veatch	NM St.	2/23/88	Las Cruces, N.M.	L, 80-90
35	Peggy Sifford	Hardin-Simmons	2/17/86	Convocation Center	W, 83-67
	Tammy Terry	Okla. City	2/27/84	Convocation Center	W, 113-91
34	Diamond Cosby	NW St.	2/29/05	Convocation Center	L, 68-82
	Terra Wallace	UT Arlington	2/16/05	Convocation Center	W, 68-67 (OT)
33	Vivian Herron	Oral Roberts	1/28/89	Tulsa, Okla.	L, 71-92
32	Shelly Wallace	Arkansas	12/3/88	Nacogdoches	L, 57-75
	Sherry Dailey	Oral Roberts	1/21/84	Tulsa, Okla.	W, 77-72
	Carvie Upshaw	New Orleans	2/2/87	New Orleans, La.	L, 63-77
	Joskeen Garner	NW St.	2/28/94	Convocation Center	L, 56-71
	Tamara Thompson	Texas St.	2/18/06	Convocation Center	L, 71-73 (OT)
31	Terri Butler	ULM	1/5/98	Monroe, La.	L, 70-80 (OT)
	Annette Smith	Texas	12/7/83	Austin	L, 45-90
	Reena Lynch	Texas Tech	12/13/86	Lubbock	L, 62-75
	Uirannah Jackson	Lamar	11/27/89	Beaumont	L, 68-90
	Sheronda Bell	NW St.	1/26/06	Convocation Center	W, 73-65
30	Kalis Loyd	Lamar	2/5/11	Beaumont	L, 67-69
	Shanavia Dowd	ellLouisiana Tech	12/30/09	Convocation Center	L, 82-72
	Katrina Price	SFA	1/8/98	Convocation Center	L, 71-84
	Antoinette Norris	SFA	1/9/88	Nacogdoches	L, 58-81

Fewest Field Goals in a Game 7 by Schreiner (11/15/09)

Fewest Field Goals in a Half 1 by Prairie View A&M (12/3/96) Schreiner (11/15/09)

Fewest Field Goals/Conf. Game 12, Southeastern Louisiana (1/4/01)

Most Field Goal Attempts 90 by Houston (11/27/90)

Highest FG Percentage 61.9 % (26 of 42) by Oral Roberts (2/25/84)

Highest Field Goal Percentage in a Half 72 % by Baylor (12/16/96)

Lowest Field Goal Percentage in a Game 14 % (7-50), by Schreiner (11/15/09)

Most Free Throws Made in a Game 33 by Oral Roberts (2/22/86) Texas Tech (12/17/88)

Fewest Free Throws Made in a Game1 by five opponents, most recent by Texas
St. (1/28/09)

Most 3-Point Field Goals in a Game 13 by Oklahoma (1/21/91)

Most 3-Point FG Made/Conf. Game 11, Sam Houston St., 1/19/06

3-Point FG Attempts 40 by New Mexico St. (12/31/90)

3-Point FG Attempts/Conf. Game 34, Nicholls (2/19/11)

Three-Point FG Percentage 66.7% by three opponents, most recent by Northwestern St. (8-of-12), 1/22/05

Most Rebounds in a Game 64 by Prairie View A&M (2/8/90) Louisiana-Monroe (12/30/93)

Most Rebounds/Conf. Game 64 by Louisiana-Monroe (12/30/93)

Most Assists in a Game 38 by Northwestern St. (2/20/93)

Most Assists/Conference Game 38 by Northwestern St. (2/20/93)

Most Turnovers in a Game 43 by A&M-Commerce (1/12/87)

Most Fouls in a Game 36 by Angelo St. (1/11/82)

Most Fouls/Conference Game 27, Northwestern St. (1/30/99) Lamar (2/3/05)

Fewest Fouls in a Game 7 by McNeese St. (2/19/94)

Most Blocks in a Game 12 by Northwestern St. (1/8/05)

Most Steals in a Game 31 by Houston (11/27/90)

1981-82

Points - Cindy Pavell (15.4) Rebounds - Cindy Pavell (10.0) Assists - Shelley Seale (4.6)

1982-83

Points - Margaret Martinovich (17.4) Rebounds - Margaret Martinovich (9.1) Assists - Shelley Seale (6.4)

1983-84

Points - Valerie Wells (16.7) Rebounds - Valerie Wells (7.8) Assists - Rhonda Hoffman (3.9)

1984-85

Points - Starlite Williams (17.6) Rebounds - Starlite Williams (7.9) Assists - Karen Kroen (3.3)

1985-86

Points - Starlite Williams (17.1) Rebounds - Debbye Groves (7.1) Assists - Rhonda Hoffman (4.0)

1986-87

Points - Starlite Williams (20.6) Rebounds - Starlite Williams (7.0) Assists - Rhonda Hoffman (3.4)

1987-88

Points - Tisha Boldt (15.1) Rebounds - Debbye Groves (6.5) Assists - Sharon Wilson (4.1)

1988-89

Points - Sharon Wilson (15.2) Rebounds - Tammy Rogers (6.1) Assists - Sharon Wilson (4.8)

1989-90

Points - Karen Gaskin (15.8) Rebounds - Karen Gaskin (6.7) Assists - Tammy Rogers (3.9)

1990-91

Points - Tammy Rogers (19.4) Rebounds - Tisha Boldt (8.7) Assists - Tammy Rogers (7.2)

1991-92

Points - Denise Forestier (13.7) **Rebounds -** Michelle Martin & Carmen Brockman (7.5)

Assists - Melinda Hausenfluke (2.9)

Annual Leaders

1992-93

Points - Tina Martin (14.0) Rebounds - Tiffany Williams (6.2) Assists - Michelle Carlucci (3.2)

1993-94

Points - Ankara King (11.1) Rebounds - Tiffany Williams (6.8) Assists - Melinda Hausenfluke (2.8)

1994-95

Points - Angel Singleton (14.8) Rebounds - Angel Singleton (7.2) Assists - Tracey Pepper (4.3)

1995-96

Points - Angel Singleton (14.2) Rebounds - Angel Singleton (7.5) Assists - Sherika Nelson (3.1)

1996-97

Points - Angel Singleton (16.0) Rebounds - Angel Singleton (6.9) Assists - Joyce Howard (5.3)

1997-98

Points - Rosie Smith (15.6) Rebounds - Angel Singleton (6.5) Assists - Joyce Howard (7.2)

1998-99

Points - Rosie Smith (17.0) Rebounds - Donelle Jones (6.4) Assists - Amber Follis (4.9)

1999-2000

Points - Keelah Wilson (14.8) Rebounds - Keelah Wilson (9.1) Assists - Jene Vanderbilt (2.5)

2000-01

Points - Renda Chruman (11.4) Rebounds - Julie Rampley (6.4) Assists - Julie Rampley (3.6)

2001-02

Points - Niki Foster (13.0) Rebounds - Kate Fitzgerald (6.0) Assists - Kate Fitzgerald (2.3)

2002-03

Points - Nikki Hendrix (13.9) Rebounds - Tanisha Jackson (6.5) Assists - Julie Rampley (3.9)

2003-04

Points - Nikki Hendrix (17.7) Rebounds - Nikki Hendrix (7.0) Assists - Kim Reed (3.0)

2004-05

Points - Richelle Parks (13.9) Rebounds - Richelle Parks (8.0) Assists - Kim Reed (3.5)

2005-06

Points - Vivian Ewalefo (12.2) Rebounds - Vivian Ewalefo (7.6) Assists - Monica Gibbs (4.9)

2006-07

Points - Vivian Ewalefo (16.0) Rebounds - Monica Gibbs (8.1) Assists - Monica Gibbs (4.8)

2007-08

Points - Onika Anderson (13.5) Rebounds - Onika Anderson (8.8) Assists - Monica Gibbs (5.9)

2008-09

Points - Monica Gibbs (15.6) Rebounds - Onika Anderson (10.6) Assists - Monica Gibbs (6.7)

2009-10

Points - Whitney York (15.0) Rebounds - Ashleigh Franklin (8.9) Assists - Whitney York (3.0)

2010-11

Points - Amber Gregg (13.7) Rebounds - Ashleigh Franklin (8.5) Assists - Amber Gregg (3.2)



Ginny DeHaven 1981-84 54-27 (.666) three seasons

1981-82 (16-11) Ginny DeHaven __ 89-69 N 23 @ Texas St. N 25 Houston_ __ 44-59 __ 82-69 N 27 A&M-Kingsville # __72-62 N 28 UTEP #_ N 29 UT-Pan American # _ W _ 71-40 D 1 _ Texas Lutheran ____ W___ 80-62 D 3 _ @ Texas A&M__ D 5 _ @ Baylor ____ W___ 67-57 L ___ 65-69 L ___ 69-70 D 11 Baylor _____ J 4 __ UT Arlington _ W___ 56-55 W __ 53-51 Lamar J 9 Lamar J 11 Angelo St. J 14 @ Lamar J 19 @ Texas Lutheran J 21 Texas A&M J 23 Texas Woman's J 25 A&M-Kingsville J 29 W. Texas A&M ^ ___73-50 __ 59-71 __ 72-62 __ 51-60 __*7*1-51 W___ 68-48 __ 61-67 __ 58-53 J 30 Southwestern ^ __ 75-62 J 30 A&M-Kingsville ^ F 4__ @ Texas Ŭoman's W 60-48 F 5 _ @ North Texas % _ 67-77 F 6 Texas Woman's % 56-40 F 8 __ @ UT Arlington_ F 16 @ SMU ____ 50-75 57-76 F 19 @ Texas A&M 48-53 F 22 @ Houston 58-75 # A&M-Kingsville Tournament

1982-83

^ Angelo St. Tournament% North Texas Tournament

(1 <i>7</i> -10) Ginny DeHaven		
N 22 @ Southwestern	W	67-56
N 24 Sam Houston	_ W	_ 67-52
N 29 @ Texas A&M	_ L	64-84
D 2 _ Texas Lutheran	W	92-57
D 6 _ Southwestern	W	62-43
D 10 Texas St.	L	53-55
D 11 Hardin-Simmons	W	74-58
J 4 UT Arlington	_ W	_ 56-30
J 6 @ Texas Southern	L	_ 55-65
J 8 North Texas	_ W _	_ 78-60
J 10_ Rice	_ W	_ 68-53
J 12_ @ Sam Houston	_ W	_ 59-29
J 17_ @ Huston-Tillotson	_ W	_ 89-51
J 19_ @ Texas Lutheran	_ W	_ 70-54
J 25 _ Houston (OT)	L	_ 80-90
J 27_ @ Prairie View A&M _	_ W	_ 72-26
J 29 _ Huston-Tillotson	_ W	_ 92-56
F 2 SMU (OT)	_ W _	_ 67-66
F 5 @ Lamar	L	_ 56-66
F 8 Texas	L	_ 54-74

Year-by-Year Results

F 10	Prairie View A&M	W	96-29
F 14	@ Hardin-Simmons		81-66
F 15 F 19	@ Texas Tech	L	74 24
F 19	Texas Southern	L	/3-80
F 22	@ Rice	W	<i>75-</i> 65
F 23	@ Houston	L	67-75
F 22 F 23 F 26	Lamar	_ L	65-66
			_
1983			
(21-6,	7-1 OCAC) Ginny De	Have	n 0
N 22	@ Sam Houston	_ W	_ 79-55
N 28	Southwestern	_ W	100-46
D 1 _	@ Texas St	_ W	_ 69-66
D 3 _	lexas lech	L	_ 64-/2
D 5	Houston	L	66-68
D7_	@ Texas @ Baylor	_ L	45-90
D 12	@ Baylor	_ W	_ 67-66
レ31	Missouri St.		_ 82-/9
J 3	Texas St	_ W _	_ 99-73
J 5	Texas St. Texas A&M	L	66-70
J 9	@ St. Marv's	W	<i>75-</i> 58
J 17_	@ Rice	W	76-55
J 18_	@ Houston	_ L	/3-80
J 21_	@ Oral Roberts * @ Okla. City * Sam Houston	W	77-72
J 23 _	@ Okla. City *	W	85.78
J 27	Sam Houston	W	_ 88-47 _ 71 //
F 2 F 4	@ Southwestern	VV	/ 1-00
F 4	W. Texas A&M *	V V	72-69
F6	@ Hardin-Simmons *	W	88-71
F 1 1	UTEP *	W	92-79
F 14	UTEP *St Mary's	W	79-49
F 18	@ W. Iexas A&M ^	_ L	54-69
F 20	Hardin-Simmons	W	90-41
F 25	Oral Roberts *	W	75-64
F 27	Okla. Citv *	W	113-91
F 29	Rice	W	73-72
M 3	Rice	W	72-68
* Oil	Country Athletic Confe	rence	game

1984-89 75-60 (.555) five seasons

1984-85

(18-10,	9-1 OCAC) Bill Mac	Leay	
	Λissouri ^	_ L ´	70-86
N 23 N	Ainnesota ^	_ L	57-60
N 24 N	Aississippi St. ^	W	56-54
N 29 T	exas St.	W	66-59
D1_T	exas Southern	W	84-57
D3_@	② Rice	W	77-67
D4 [@	Houston	_ L	59-80
D8_S	Southwestern	W	84-54
D 14 le	daho #	_ L	67-68
D 15 L	a Tech #	_ L	39-80
D 31 N	Ainnesota\$	_ L	72-86
J4 l	JL-Monroe %	_ L	56-77
J 5 F	Hardin-Simmons %	W	83-64
J 8 @	Texas A&M	W	61-51

J 15 _ St. Mary's	_ W	72-64
J 19 Oral Roberts *	W	80-56
J 21 _ Okla. City *	_ W	_ 76-67
J 24_ @ Texas Śt	L(OT)	_ 69-71
F 2 @ W. Texas A&M *	` L	_ 67-83
F 4 @ Hardin-Simmons *	_ W	88-68
F 9 @ UTEP *	W	79-69
F 12 @ St. Mary's	_ W	_ 68-47
F 16 W. Texas Á&M*	_ W	73-54
F 18 Hardin-Simmons *	W	78-61
F 23 @ Oral Roberts *	W	68-57
F 25 @ Okla. City *	_ W	66-65
M 2 _ UTEP *	W	78-52
M 9 _ W. Texas A&M **	L	64-79
^ Queen's Classic (Plainviev	v)	_
# Hilton Inn Classic (Dallas)	_	
\$ Kangaroo Classic (San Di		
*Oil Country Athletic Confe		jame
**OCAC Championship (A	bilene)	

1985-86

(18-9) Bill MacLeay		
N 26 @ Texas Southern	W	69-68
N 30 Texas St.	_ W	72-58
D 3 _ Rice	_ W	81-67
D 3 _ Rice D 5 _ Houston	L	_ 52-63
D 9 Baylor	_ W	_ 62-58
D 16 @ A&M-Kingsville	_ W	_ 71-38
D 18 Creighton J 4 Texas Southern	_ W	_ 71-69
J 4 Texas Southern	_ W	_ 68-54
J 6 Texas A&M	_ W	_ 57-54
J 10_ UT-Pan American ^	_ W	_ 75-36
J 11_ Sam Houston	_ W	_ 58-57
J 13_ St. Mary's	_ W	_ 74-55
J 18_ Oral Roberts	L	_ 54-60
J 22_ @ Prairie View A&M _	L	_ 54-71
J 25_ Southwestern	_ W	_ 86-53
J 28_ UT-Pan American	_ W	_ 69-58
F 1 @ W. Texas A&M	L	_ 43-85
F 3 @ Hardin-Simmons	_ W	_ 61-58
F 6 @ St. Mary's	_ W	_ 73-67
F 8 @ UTEP	_ W	_ 65-58
F 11 @ Texas St	L	_ 66-69
F 13 Prairie View A&M	L	_ 61-64
F 15 W. Texas A&M	L	_ 56-59
F 17 Hardin-Simmons	_ W	_ 83-67
F 22 @ Oral Roberts	L	_ 61-97
F 25 @ UT-Pan American	L	_ 48-64
M 1 _ UTEP	_ W	_ 99-65
^ at Huntsville		

1986-87

(18-8) Bill MacLeay		
N 28 Oklahoma ^	L	_ 62-67
N 29 Nevada ^	W	78-67
D 3 _ @Houston	L	74-75
D 5 _ Alabama #	L	72-77
D 6 _ Baylor #	W	75-67
D 8 _ Texas St	W	77-66
D 10 @ SMU	L	61-66
D 13 @ Texas Tech	L	62-75
D 16 St. Mary's	W	83-72

2011-12 UTSA Women	's Bas	SKETBALL
D 20 SFA J 8 UT Arlington J 10 _ Sam Houston J 12 _ A&M-Commerce J 15 _ North Texas J 17 _ A&M-Kingsville J 21 _ @ UT-Pan American J 26 _ St. Mary's J 31 _ @ Tulane F 2 _ @ New Orleans F 5 UTEP F 7 _ @ Sam Houston F 10 @ Creighton F 10 @ Creighton F 10 @ Texas St. F 21 UT-Pan American F 25 @ Baylor F 28 @ UTEP ^ L'eggs Tournament (Las Cr # Ladyjack Dial Classic (Na	W	- 67-43 - 66-38 - 93-48 - 82-62 - 79-43 - 66-41 - 75-52 - 69-66 - 63-77 - 72-53 - 58-59 - 65-73 - 81-75 - 72-36 - 63-57 - 78-52 - 81-75 - 78-52 - 81-75 - 78-52 - 81-75 - 8
1987-88 (12-16) Bill MacLeay N 28 @ Oklahoma St. ^ N 29 Prairie View A&M ^ D 1 _ Houston D 4 _ Texas A&M # D 5 _ Ul-Lafayette # D 8 _ Texas Tech D 12 @ Arkansas D 15 Baylor D 19 St. Mary's	_ W	_ 46-91 _ 85-52 _ 65-69 _ 58-69 _ 72-66 _ 50-67 _ 73-84 _ 50-46

JIZ_ @ YYYOHIIIG		0, -,
J 14 _ @ Colorado St	_ L _	<i>57-7</i>
J 19 New Mexico St	W	58-5
J 21 Southeastern La.	_ L _	59-7
J 24 St. Mary's	_W_	100-6
J 28 _ @ Oral Roberts	_ L	71-9
J 30 _ @ North Texas	_ L _	59-8
F 2 Nicholls	_W_	59-5
F 4 UMKC	L	 57-6
F 8 UTEP	_W_	 64-6
F 18 @ Southeastern La.	_ L	63-7
F 20 @ Nicholls	_W_	72-6
F 27 @ Texas St	_ W	 79-7
M 2 Creighton	_ W	82-8
^ Sam HoustonTourney (Hun	tsville	<u> </u>
# SFA Dial Classic (Nacogdo		
% Mid-America Classic (Col		
,		, ,
Mary Ann	McIa	wahlir
Mary Alli	TTICE	.~3

D 17 @ Texas Tech

D 19 SFA

J 2 __ Houston_

J 6 __ @ UTEP _

J 9 __ Arkansas __

J 12_@ Wyoming



nn McLaughlin 1989-94 50-87 (.364) five seasons

53-92

59-66

63-71

63-76

67-70

*57-7*1 58-57 59-70 100-62 71-92 59-80 59-54 57-61 64-60 63-71 72-64 79-78

82-80

77-97

D 19 St. Mary's_ D 31 Pepperdine *57-5* 1 J 7 _ @ A&M-Commerce _ J 9 _ @ SFA _ J 1 1 _ @ North Texas ____ __ 64-50 58-81 59-74 __ 76-71 J 14_ UALR J 16_ New Orleans 55-83 J 20_ Colorado St. % 64-55 J 24_ @ UW-Green Bay ___ W___ 62-57 J 25_ @ Creighton _____ L ___ 62-82 __ 62-84 F 1 _ @ Texas St. _____ F 3 _ @ SMU ___ _ 58-81 F 6 _ UTEP ____ F 9 _ @ UALR __ F 10 @ UMKC _ 76-55 L 69-75 _ 62-79 F 15 @ UT Arlington _ 67-75 F 21 @ UTEP __ 59-58 L ___ 65-91 F 23 @ New Mexico St. ___ 78-92 F 27 Oral Roberts____ M 1 Texas St. W 81-67 ^ OSU Cowgirl Classic (Stillwater, Okla.) # Converse-Hampton Inn Lady Aggie Classic (College Station, Texas) % Played at HemisFair Arena

1988-89		
(9-17) Bill MacLeay		
N 25 Lamar ^	L	76-78
N 26 Prairie View A&M ^	_ W	62-44
D 2 _ South Alabama #	L	55-77
D 3 _ Arkansas #	L	57-75
D 5 _ Texas St	L	_ 64-78
D 9 _ lona %	W	88-58
D 10 @ Missouri %	_ L	68-89

1989-90	alin	
(12-16) Mary Ann McLaugh	W	83-60
N 25 Schreiner	- 'Ľ'-	_ 63-00 68-90
N 27 @ Lamar D 2 Angelo St.	^_	00-90 77-74
D 3 _ @ Baylor	_ \/_	
D 11 Texas Lutheran	_ W_	_ 88-54
D 16 Lamar	<u>-</u>	63-79
D 18 @ Houston	<u> </u>	_66-115
D 20 Texas Tech	Ļ	_ 65-82
D 29 @ Pepperdine^	, <u>L</u>	_ 61-82
D 30 San Diego St.^	_ W	_ 67-65
J 3 @ Texas St	Ļ	_ 64-66
J 8 @ UTEP	L	
J 10_ @ New Mexico St		55-89
J 13 Wyoming J 17 Prairie View A&M	L	59-68
J 17_ Prairie View A&M	W	<i>75-</i> 59
J 20 Nicholls J 22 St. Mary's %	_ W_	82-51
J 22 _ St. Mary's %	_ W	68-62
J 29_ UMKC	_ W_	_ 54-47
F 1 Texas St.	_ L _	64-66
F 1 Texas St F 3 @ Southeastern La	L	<i>75-</i> 84
F 5 @ Nicholls	L	52-70
F 8 @ Prairie View A&M		64-71
F 12 @ UMKC	L	48-69
F 17 UTEP	L	64-69
F 22 Southeastern La.	W	86-84
F 24 UT-Pan American	_ · ·	
F 28 @UT-Pan American		
M 3 _ North Texas		82-81
^ Pepperdine Tournament (N	Aalibu	Calif I
% Played at HemisFair Arer	ianbo, ia	Cam.,
•		

1990-91		
(18-12) Mary Ann McLaughl	in	
N 24 Schreiner	$W_{}$	113-89
N 27 @ Houston	_ L _	55-111
N 30 Wayland Baptist	_ L _	64-73
D 4 _ @ UTEP	_ L _	76-78
D / Duke^	_ L _	68-71
D 8 _ Baylor^	_ L _	76-91
D 17 @ Baylor	_ L _	80-87
D 19 @ Texas A&M	_ L _	69-84
D 31 New Mexico St	W_	98-84
J 3 UT Arlington	W	83-69
J 5 Prairie View A&M	$W_{}$	86-46
J 8 @ North Texas	W_	84-75
J 10_ Lamar	_ L _	71-96
J 12_ Nicholls	W_	83-73
J 14_ @ Sam Houston	W_	76-63
J 21 _ @ Oklahoma	_ L _	86-93
J 26 _ Texas Southern	W_	80-68
J 29 Sam Houston	W_	96-78
J 30 _ @ UT-Pan American	W_	88-72
F 4 @ UT Arlington	W_	69-63
F 7 @ Texas Southern	W	
F 9 SMU	W_	
F 12 UTEP	W_	
F 16 @ Tulane (OT)	W	98-93
F 18 @ Nicholls	W_	69-58
F 22 No. Illinois#	_ Ļ _	_73-103
F 23 @ Alaska Anchorage#		89-97
F 24 No. Arizona#		79-75
F 28 UT-Pan American	W_	
M 2 _ Texas St ^ SWT Jowers Jamboree (Sai	_	58-73
" SVVI Jowers Jamboree (Sai	n <i>I</i> M	arcos)
# Great Alaska Shootout (Anchoro	age,	Alaska)

1991-92 (4-23) Mary Ann McLauahlin

(4-23) Mary Ann McLaughiin		
N 22 Baylor	L	68-85
N 22 Baylor N 25 @ Oklahoma	_ L	70-102
N 30 @ UT-Pan American	_ L	57-80
D 6 SMU	_ L	56-59
D 6 _ SMU	w	75-59
D 16 UT-Pan American	Ϊ	57-61
D 20 Pacific ^	- ī	57-75
D 20 Pacific ^	- ī	60-68
J 2 @ UT Arlington	- i	71.76
J 4 _ @ North Texas	- i	67.75
10 McNoss St	- ㅏ	66.76
J 9 McNeese St J 11 _ Nicholls	-_/	72.63
JII_ INICHORS	YV	0104
J 16_ @ UL-Monroe J 18_ @ Northwestern St	- <u>-</u>	40.01
J 18 _ @ Northwestern St	٠Ĺ,	07-01
J 23 Schreiner	W	84-63
J 25 _ @ Texas St	- ŀ	54-56
J 30_ SFA	_ L	50-//
F 1 Sam Houston	_	52-55
F 6 @ Nicholls F 8 @ McNeese St	_ L	62-67
F 8 @ McNeese St	_ L	66-93
F 10 UT Arlington	_ L	59-65
F 10 UT Arlington F 13 Northwestern St	L	60-64
F 15 UL-Monroe	_ L	<i>75-</i> 81
F 22 Texas St.	_ L	45-61
F 22 Texas St F 27 @ Sam Houston	_ L	45-58
F 29 @ SFA	- Ī	54-78
F 29 @ SFA M 2 _ North Texas ^ Santa Clara Classic (Santa C	W	65-62
^ Santa Clara Classic (Santa C	lara (alif I
Julia Ciara Ciassic (Julia C	iuiu, (Juii.j

1992	2-93		
	5, 6-12 SLC) Mary Anr	n McLo	aughlin
Ď1	@ UT-Pan American		5 4-51
D 5	A&M-Kingsville	W	73-46
D 9	UT-Pan American	W	_ 50-47
D 12	@ Texas Southern	_ L	62-78
D 15	Texas Southern	_W	76-63
	@ UTEP	_ L	47-75
J 2	@ McNeese St. *	_ L	_ 61-72
J 4	@ Nicholls *	_ L	60-78
J7	SFA *	_ L	63-96
J 9	Sam Houston*	_W	_ 66-64
J 11_	UTEP	_ L	_ 32-54
J 16_		_ L	_ 48-78
J 21_	@Northwestern St. *	_ L	_ 52-80
	@UL-Monroe *	_ L	_ 58-65
J 28_		_ W	_ 70-63
J 30_	North Texas *	_ W	_ 65-64
F 2	Schreiner	_ W	_ 60-49
	@Sam Houston*	_ W	_ 70-54
	@ SFA *	_ L	_ 60-76
	McNeese St. *	_ W	_ 63-59
	@ Texas St. *	_ L	_ 43-96
F 18		_ L	_ 50-74
F 20		_ L	_ 65-93
	@ North Texas *	_ L	_ 63-66
F 27	@ UT Arlington *	_ L	_ 44-53
M 1_		_ W	_ 58-42
* Sou	thland Conference		

1993-94

1993-94	
(5-21, 2-16 SLC) Mary Ann McLau	ıghlin
N 27 Angelo St L	_ 60-66
D 3 Kent St. ^ L	69-98
D 4 _ Eastern Illinois ^ L	51-59
	105-38
D 11 A&M-KingsvilleL	44-63
D 15 Tarleton StW_	_ 65-51
D 28 @ Northwestern St. *L(OT) _	
D 30 @ UL-Monroe *L	47-84
J 5 @ No. Arizona L	_ 47-70
J 8 Texas St. * L	
J 14 SFA * L	57-72
J 16 Sam Houston* L	61-66
J 20 @ McNeese St. * L	_ 55-57
J 22 @ Nicholls * W	64-48
J 27_ UT Arlington * L	52-70
J 29 North Texas * L	65-74
F 0 - 0 .	
F 3 Schreiner W F 5 @ Texas St. * L	43-78
F 10 @Sam Houston*L	63-78
F 12 @ SFA * L	49-77
F 17 Nicholls * W	92-52
F 19 McNeese St. * L	68-72
F 24 @ North Texas * L	53-66
F 26 @ UT Arlington * L	69-76
F 28 Northwestern St. * L	_ 56-71
M 2 _ UL-Monroe * L	67-78
^ Rice Classic (Houston)	_
* Southland Conference	



Jeff Spivey 1994-96 15-37 (.288) two seasons

1994-95

(7-19, 2-16 SLC) Jeff Spivey		
N 26 Midwestern St.	L	54-76
N 30 @UT-Pan American	W	67-60
D 3 _ A&M-Kingsville	W	60-53
D 6 _ Schreiner	W	85-72
D 10 Baylor	[55-71
D 17 Tarleton St. ^	W	59-56
D 22 @ Oral Roberts	L	52-62
J 2 Texas Southern	W	62-52
J 5 @ McNeese St. *	L	47-83
J 7 @ Nicholls *	_ L	66-72
J 12 Sam Houston*	_ L	72-88
11/ CEV *	_ L	42-80
J 17 _ North Texas *	_ L	79-82
J 21 Texas St. *	_ L	51-68
J 26 _ @ Northwestern St. *	_	67-87
J 28 @ UL-Monroe *	_ L	65-83
F 2 Nicholls *	W	79-63
F 4 McNeese St. *	L	63-75
F 9 @ SFA *	_ L	50-89
F 1 1 @ Sam Houston*	_ L	50-73
F 13 UT Arlington *	W	64-62
F 16 @ Texas St. *	L	44-72
F 23 UL-Monroe *	_ L	61-77
F 25 Northwestern St. *	_ L	57-76
M 2 _ @ UT Arlington *	_ L	61-86
M 4 @ North Texas *	_ L	58-76
^ Game played at Trinity Uni	versity	
* Southland Conference	,	

1995-96

1773	70		
	4-14 SLC) Jeff Spivey		
N 25	A&M-Kingsville	W_	59-56
N 28	Prairie View A&M	W_	66-34
D1_	lowa St. ^	_ L _	54-82
D 2 _	Air Force ^	_ L _	69-71
D 5 _	@ TCU	_ L _	58-78
D9_		_ L _	70-72
D 20	Texas Southern	W_	65-60
D 30	UL-Lafayette	W_	67-53
J 4	@ SFA *	_ L _	58-89
J6	@ Sam Houston*	_ L _	49-79
J11_	McNeese St. *	_ L _	55-57
J 13_		W_	71-62
J 18_		_ L _	73-81
J 20_	@UL-Monroe *	_ L _	65-82
J 22_	North Texas *	_ L _	77-84
J 27_	Texas St.*	_ L _	57-78
	SFA *	_ L _	_63-102
F 8	@ Nicholls *	W_	71-66
F 10	@ McNeese St. *	W_	78-66
F 12	Sam Houston*	_ L _	65-90
F 15	UL-Monroe *	W_	72-68
F 27	Northwestern St. *	_ L _	74-93
F 19	UT Arlington *	_ L _	54-66
F 24	@ Texas St	_ L _	52-67

F 29	@ UT Arlington	*	L	56-70
M 2_	@ North Texas	*	L	67-87

^ New Mexico Tournament (Albuquerque)

^{*} Southland Conference



Terry Gray 1996-99 38-43 (.469) three seasons

1996-97

(14-13, 7-10 SLC) Terry Gr	ay	
N 22 Schreiner	´ W	82-43
N 23 UT-Pan American		_ 53-39
N 26 @ UL-Lafayette	W	_ 63-38
D 3 _ Prairie View A&M		67-31
D 5 _ Texas Southern	W	91-30
D 7 _ Howard Payne		87-69
D 16 @ Baylor	L	_ 50-77
D 19 @ Air Force	L(OT)	47-51
D 30 Tulsa J 2 Nicholls *	L	_ 68-81
J 2 Nicholls *	W	_ 52-43
J 4 McNeese St. *	L	_ 60-62
J 9 @ Northwestern St. *		_ 66-64
J 11_ @ UL-Monroe *		_ 60-51
J 16_ Sam Houston*	L	_ 47-51
J 18_ SFA *	L	_ 63-88
J 21 _ @ UT Arlington *	L	_ 43-59
J 25 _ Texas St. *	L	_ 55-64
J 27 _ @ UT-Pan American	W	_ 62-44
J 30_ UL-Monroe *	W	_ 64-57
F 1 Northwestern St. *	W	_74-64
F 6 @ McNeese St. *	L	_ 45-61
F 8 @ Nicholls *	L	_ 43-52
F 15 @ Texas St. *	L	_ 50-57
F 17 @ SFA *		_ 63-64
F 22 UT Arlington *	W	51-43
F 25 @Sam Houston*		_ 66-57
M 5 _ UT Arlington **	L	_41-70
* Southland Conference		
** Southland Tournament		

1997-98

(18-10, 9-2	7 SLC) Terry Gro	ıy	
N 15 UT-F	an American	W	69-46
N 22 Texa	as Tech ^	L	44-57
N 23 Okl	ahoma ^	L	53-66
N 28 Har	din-Simmons	W	85-56
D 2 _ @ U	T-Pan American _	W	72-40
D 4 _ Sch	reiner	W	75-46
D6_Sou	theastern La. *_	W	50-45
D 16 Texa	as Southern	W	80-37
D 19 Air	Force #	W	70-47
D 20 UC	Irvine #	W	54-48
J3@N	orthwestern St. *	W	88-76
J 5 @ U	IL-Monroe *	L(OT)	70-80

W 73-50 _ W___ 68-50 W 71-54 _ W___ 90-53 W___ 80-59

2011-12 UTSA Women's Basketball		
	N30 Houston Baptist W 66-56	F19 _ @ Texas St. *
J 8 _ SFA * _ L _ 71-84 J 10 _ UT Arlington * _ L _ 51-58 J 17 _ @ Nicholls * _ L _ 36-44	D3@ Texas A&ML L 48-78 D7@ UT-Pan AmericanW S-8-48 D11SchreinerW	F22 _ @ Sam Housto
J 17 @ Nicholls * L 36-44	D7 @ LIT-Pan American W 58-48	F24 _ @ Lamar *
J 19_ @ McNeese St. * L 44-49	D11 Schreiner W 76-50	M3 _ Southeastern L
1.2.4 Sam Houston* W 67-40	D19 Arizona St 1 35-70	M6 _ Lamar %
J 29 @ Texas St. * W 64-48 F 2 _ @ Sam Houston* W 67-40 F 5 _ Southeastern La. * W 75-52 F 7 _ McNeese St. * W 68-55	D28 @ Sam Houston* 1/OT) 67-69	M8 SFA %
F 2 @ Sam Houston* W 67-40	D30 @ LIT Arlington * 1 47-54	^ UTSA Classic
F 5 Southeastern La. * W 75-52	D30_ @ UT Arlington * L 47-54 J6 Southeastern La. * W 83-60	* Southland Confere
F 7 McNeese St. * W 68-55	18 @ SFA* 1 54-89	% CenturyTel Southla
F 12 @ SFA * L 69-83	J8 @ SFA* L 54-89 J13 _ McNeese St. * L 53-70	, , , , , , , , , , , , , , , , , , , ,
F 12 @ SFA * L 69-83 F 14 @ UT Arlington * W 74-63	J15 _ Lamar * W 51-49	2001-02
F 19 Northwestern St. * L 51-54	J20 _ @ Northwestern St. * L 46-62	(16-12, 15-5 SLC) Rd
F 21 UL-Monroe *W72-70	100 @ 111 M * 1 40 41	N18 @ Houston
F 21 UL-Monroe * W 72-70 F 26 Texas St. * W 71-58	127 SFA * 1 47-82	N 23 North Texas^
M 4_ Sam Houston** W(OT)_ 73-72	129 Texas St * W 66-65	N 24 Butler^
M 5_ SFA** L 81-88	F3 UT Arlington * 1 42-60	D 2 _ @ Wichita St.
^ UTSA Classic	F5 Sam Houston* 1 55-62	D 5 Sam Houston*
# UTSA Holiday Tournament	F10 @ Nicholls * I 57-77	D 8 New Mexico
* Southland Conference	F12 @ Southeastern Ia * 1 47-61	D 20 @ UT Arlingto
** Southland Tournament	F17 III-Monroe * I 56-70	D 22 @ SFA*
	J22 _ @ OL-Monroe L _ 49-61 J27 _ SFA * L _ 47-82 J29 _ Texas St. * W _ 66-65 F3 _ UT Arlington * _ L _ 42-60 F5 _ Sam Houston* _ L _ 55-62 F10 _ @ Nicholls * _ L _ 57-77 F12 _ @ Southeastern La. * _ L _ 47-61 F17 _ UL-Monroe * _ L _ 56-70 F19 _ Northwestern St. * _ L _ 61-64 F26 _ @ McNlesse St. * _ L _ 79.82	D 28 San Diego &_
1998-99	F26 _ @ McNeese St. * L 79-82	D 30 #19 Auburn 8
(6-20, 3-15 SLC) Terry Gray	M4 _ @ Texas St. * L 61-84	
N 14 UT-Pan American L 71-77	* Southland Conference	J 3 Lamar* J 5 Nicholls*
N 18 UNLVL60-65 N 21 @ Tulsa W69-63	Communa Comprehe	J 7 _ Southeastern L
N 21 @ Tulsa W 69-63		J 14_ McNeese St.
N 23 @ Oklahoma L 40-80	Pag Pinnotos Plair	J 19 _ @ Northwesterr
D 2 @Texas Tech 1 39-96	Rae Rippetoe-Blair	J 21 _ @ UL-Monroe*
D18 Denver W 58-52 D 19 Belmont W 73-60	2000-Р	J 26_ SFA *
D 19 Belmont W73-60	192-138 (.582)	J 28 UT Arlington*
D 28 Fordham L 48-49	11 seasons	F 2 _ @ Sam Housto
D 30 UL-Monroe * L 41-63	1	F 4 @ Lamar *
D 28 Fordham L 48-49 D 30 UL-Monroe * L 41-63 J 2 @ Lamar * W 65-54		F 9 Northwestern
J 4 @ McNeese St. * L 45-4/	2000-01	F 11 UL-Monroe *_
J 7 UT Arlington * L 47-61	(16-13, 13-7 SLC) Rae Rippetoe-Blair	F 14 @ McNeese S
J 9 SFA *L 54-68	N18 @ Arizona St L 40-57	F 18 Texas St.*
J 14_ @ Nicholls * L 56-70	N20 @ UNLV L 41-57	F 21 @ Southeastern I
J 16_ @ Southeastern La. * L 58-55	N24 UTEP ^ W 58-54	F 23 @ Nicholls* _
J 23_ @ Texas St.* L 49-59	N25 Idaho St. ^ W 61-60	M 2 _ @ Texas St.* _
J 28 _ McNeese St. * L 67-75	N29 Houston L 57-71	M 5 _ Southeastern L
J 30_ Northwestern St. * L 51-65	D1 @ Texas A&M L 54-67	^ UTSA Classic
F 4 @ UL-Monroe * L 64-80	D7 UT Arlington * W 66-49	\$ Southland Tournam
F 6 @ Northwestern St. * L 65-86	D9 SFA * L 53-67	& Surf N' Slam Tournan
F 11 Southeastern La. * W 60-52	D19_ @ Texas Southern L 39-47	* Southland Confere
F 13 Nicholls * L 54-67	D28 @ McNeese St.* W 69-61	
F 18 @ Sam Houston* L 58-70	J4 @ Southeastern La. * W 56-41	2002-03
F 20 Lamar* L 65-70	J4 @ Sournedstern Ld VV 50-41	/18-11 17-3 SIC) Pa

__ L ___ 65-70

___ L ___ 52-53

W___73-64

L(OT) _ 67-69

* Southland Conference * CenturyTel Southland Tournament 2001-02 (16-12, 15-5 SLC) Rae Rippetoe-Blair N18 @ Houston	M8 _ SFA %	_ L	32-49
2001-02 (16-12, 15-5 SLC) Rae Rippetoe-Blair N18 @ Houston L			_
2001-02 (16-12, 15-5 SLC) Rae Rippetoe-Blair N18 @ Houston L	* Southland Conference	_	
2001-02 (16-12, 15-5 SLC) Rae Rippetoe-Blair N18	% CenturyTel Southland Tourn	namen	t
16-12, 15-5 SLC Rae Rippetoe-Blair	,		
N18 @ Houston L 45-62 N 23 North Texas^ L 57-64 N 24 Butler^ W 67-48 D 2 @ Wichita St L 46-69 D 5 Sam Houston* W 58-45 D 8 New Mexico L 38-55 D 20 @ UT Arlington* W 43-41 D 22 @ SFA* L 44-58 D 28 San Diego & L 42-91 D 30 #19 Auburn & L 50-73 J 3 Lamar* W 59-43 J 5 Nicholls* W	2001-02		
N18 @ Houston L 45-62 N 23 North Texas^ L 57-64 N 24 Butler^ W 67-48 D 2 @ Wichita St L 46-69 D 5 Sam Houston* W 58-45 D 8 New Mexico L 38-55 D 20 @ UT Arlington* W 43-41 D 22 @ SFA* L 44-58 D 28 San Diego & L 42-91 D 30 #19 Auburn & L 50-73 J 3 Lamar* W 59-43 J 5 Nicholls* W	(16-12, 15-5 SLC) Rae Rippe	toe-Blo	air
N 23 North Texas^ L 57-64 N 24 Butler^			
N 24 Butler^	N 23 North Texas^	- ī	57-64
D 2 _ @ Wichita St L 46-69 D 5 _ Sam Houston* W 58-45 D 8 _ New Mexico L 38-55 D 20 @ UT Arlington* W 43-41 D 22 @ SFA* L 44-58 D 28 San Diego & L 42-91 D 30 #19 Auburn & L 50-73 J 3 Lamar* W 59-43 J 5 Nicholls* W 59-43 J 5 Nicholls* W 59-43 J 7 Southeastern La.* W 60-46 J 14 McNeese St. * W 69-56 J 19 @ Northwestern St.* L 44-56 J 21 @ UL-Monroe* W 46-39 J 26 SFA * L 47-62 J 28 UT Arlington* W 51-48 F 2 @ Sam Houston* W 42-40 F 4 @ Lamar * L 39-52 F 9 Northwestern St. * L 51-57 F 11 UL-Monroe * W 63-37 F 14 @ McNeese St. * W 56-46 F 21 @ Southeastern La.* W 64-57 F 23 @ Nicholls* W 56-46 F 21 @ Southeastern La.* W 64-57 F 23 @ Nicholls* W			
D 5 _ Sam Houston* W 58-45 D 8 _ New Mexico L 38-55 D 20 @ UT Arlington* W 43-41 D 22 @ SFA* L 44-58 D 28 San Diego & L 42-91 D 30 #19 Auburn & L 50-73 J 3 _ Lamar* W 59-43 J 5 _ Nicholls* W 59-43 J 5 _ Nicholls* W 59-43 J 7 _ Southeastern La.* W 60-46 J 14 _ McNeese St. * W 69-56 J 19 _ @ Northwestern St.* L 44-56 J 21 _ @ UL-Monroe* W 46-39 J 26 _ SFA * L 47-62 J 28 _ UT Arlington* W			
D 8 New Mexico	D 5 Sam Houston*	- \Λ/ - \Λ/	_
D 20 @ UT Arlington*			
D 22 @ SFA*	D 20 @ LIT Arlington*		_
D 28 San Diego & L 42-91 D 30 #19 Auburn & L 50-73 J 3 Lamar* W 59-43 J 5 Nicholls* W 53-40 J 7 Southeastern La.* W 60-46 J 14 McNeese St. * W 69-56 J 19 @ Northwestern St.* L 44-56 J 21 @ UL-Monroe* W 46-39 J 26 SFA * L 47-62 J 28 UT Arlington* W 51-48 F 2 @ Sam Houston* W 42-40 F 4 @ Lamar * L 39-52 F 9 Northwestern St. * L 51-57 F 11 UL-Monroe * W 63-37 F 14 @ McNeese St. * W 54-51 F 18 Texas St.* W 56-46 F 21 @ Southeastern La.* W 64-57 F 23 @ Nicholls* W 48-34 M 2 @ Texas St.* W 56-41 M 5 Southland Tournament & Surf N' Slam Tournament (San Diego, Calif.) * Southland Conference 2002-03 (18-11, 17-3 SLC) Rae Rippetoe-Blair N22 @ North Texas L 66-82 N25 A&M-Corpus Christi L 59-67 N29 Alabama^ L 55-61 N30 Wichita St.^ L 54-63 D8 @ New Mexico L 49-66 D15 Oral Roberts& L 43-47			_
D 30 #19 Auburn & L 50-73 J 3 Lamar* W 59-43 J 5 Nicholls* W 53-40 J 7 Southeastern La.* W 60-46 J 14 McNeese St. * W 69-56 J 19 @ Northwestern St.* L 44-56 J 21 @ UL-Monroe* W 46-39 J 26 SFA * L 47-62 J 28 UT Arlington* W 51-48 F 2 @ Sam Houston* W 42-40 F 4 @ Lamar * L 39-52 F 9 Northwestern St. * L 51-57 F 11 UL-Monroe * W 54-51 F 18 Texas St.* W 54-51 F 18 Texas St.* W 56-46 F 21 @ Southeastern La.* W 64-57 F 23 @ Nicholls* W 48-34 M 2 @ Texas St.* W 56-41 M 5 Southland Tournament & Surf N' Slam Tournament & Surf N' Slam Tournament & Surf N' Slam Tournament Surf N			
J 3 Lamar*			
J 5 Nicholls* W 53-40 J 7 Southeastern La.* W 60-46 J 14 McNeese St. * W 69-56 J 19 @ Northwestern St.* L 44-56 J 21 @ UL-Monroe* W 46-39 J 26 SFA * L 47-62 J 28 UT Arlington* W 51-48 F 2 @ Sam Houston* W 42-40 F 4 @ Lamar * L 39-52 F 9 Northwestern St. * L 51-57 F 11 UL-Monroe * W 63-37 F 14 @ McNeese St. * W 54-51 F 18 Texas St.* W 56-46 F 21 @ Southeastern La.* W 64-57 F 23 @ Nicholls* W 48-34 M 2 @ Texas St.* W 56-41 M 5 Southland Tournament & Surf N' Slam Tournament & Surf N' Slam Tournament (San Diego, Calif.) * Southland Conference 2002-03 (18-11, 17-3 SLC) Rae Rippetoe-Blair N22 @ North Texas L 66-82 N25 A&M-Corpus Christi L 59-67 N29 Alabama^ L 55-61 N30 Wichita St.^ L 54-63 D8 @ New Mexico L 49-66 D15 Oral Roberts& L 43-47			
J 7 Southeastern La.* W 60-46 J 14 _ McNeese St. * W 69-56 J 19 _@ Northwestern St.* L 44-56 J 21 _@ UL-Monroe* W 46-39 J 26 _ SFA * L 47-62 J 28 _ UT Arlington* W 51-48 F 2 @ Sam Houston* W 42-40 F 4 @ Lamar * L 39-52 F 9 Northwestern St. * L 51-57 F 11 UL-Monroe * W 63-37 F 14 @ McNeese St. * W 54-51 F 18 Texas St. * W 54-51 F 18 Texas St. * W 54-51 F 21 @ Southeastern La.* W 64-57 F 23 @ Nicholls * W 64-57 F 23 @ Nicholls * W 56-41 M 5 Southeastern La.\$ L 63-66 ^ UTSA Classic \$ Southland Tournament & Surf N' Slam Tournament & Surf N' Slam Tournament (San Diego, Calif.) * Southland Conference 2002-03 (18-11, 17-3 SLC) Rae Rippetoe-Blair N22 @ North Texas L 66-82 N25		· · · —	_
J 14 McNeese St. * W 69-56 J 19 @ Northwestern St.* L 44-56 J 21 @ UL-Monroe* W 46-39 J 26 SFA * L 47-62 J 28 UT Arlington* W 51-48 F 2 @ Sam Houston* W 42-40 F 4 @ Lamar * L 39-52 F 9 Northwestern St. * L 51-57 F 11 UL-Monroe * W 63-37 F 14 @ McNeese St. * W 54-51 F 18 Texas St.* W 56-46 F 21 @ Southeastern La.* W 64-57 F 23 @ Nicholls* W 48-34 M 2 @ Texas St.* W 56-41 M 5 Southland Tournament & Surf N' Slam Tournament (San Diego, Calif.) * Southland Conference 2002-03 (18-11, 17-3 SLC) Rae Rippetoe-Blair N22 @ North Texas L 66-82 N25 A&M-Corpus Christi L 59-67 N29 Alabama^ L 55-61 N30 Wichita St.^ L 54-63 D8 @ New Mexico L 49-66 D15 Oral Roberts& L 43-47			_
J 19 @ Northwestern St.* L 44-56 J 21 @ UL-Monroe* W 46-39 J 26 SFA * L 47-62 J 28 UT Arlington* W 51-48 F 2 @ Sam Houston* W 42-40 F 4 @ Lamar * L 39-52 F 9 Northwestern St. * L 51-57 F 11 UL-Monroe * W 63-37 F 14 @ McNeese St. * W 54-51 F 18 Texas St.* W 56-46 F 21 @ Southeastern La.* W 64-57 F 23 @ Nicholls* W 48-34 M 2 @ Texas St.* W 56-41 M 5 _ Southland Tournament & Surf N' Slam Tournament (San Diego, Calif.) * Southland Conference 2002-03 (18-11, 17-3 SLC) Rae Rippetoe-Blair N22 @ North Texas L 66-82 N25 A&M-Corpus Christi L 59-67 N29 Alabama^ L 55-61 N30 Wichita St.^ L 54-63 D8 _ @ New Mexico L 49-66 D15 Oral Roberts& L 43-47			_
J 21 _ @ UL-Monroe* W 46-39 J 26 _ SFA * L 47-62 J 28 _ UT Arlington* W 51-48 F 2 _ @ Sam Houston* W 42-40 F 4 _ @ Lamar * L 39-52 F 9 Northwestern St. * _ L 51-57 F 11 _ UL-Monroe * W 63-37 F 14 _ @ McNeese St. * W 54-51 F 18 _ Texas St. * W 56-46 F 21 _ @ Southeastern La. * W 64-57 F 23 _ @ Nicholls * W 56-41 M 2 _ @ Texas St. * W 56-41 M 5 _ Southeastern La. \$ L 63-66 ^ UTSA Classic \$ Southland Tournament & Surf N' Slam Tournament & Surf N' Slam Tournament (San Diego, Calif.) * Southland Conference 2002-03 (18-11, 17-3 SLC) Rae Rippetoe-Blair N22 _ @ North Texas L 66-82 N25 _ A&M-Corpus Christi L 59-67 N29 _ Alabama^	<u> </u>		_
J 26 SFA * L 47-62 J 28 UT Arlington* W 51-48 F 2 @ Sam Houston* W 42-40 F 4 @ Lamar * L 39-52 F 9 Northwestern St. * L 51-57 F 11 UL-Monroe * W 63-37 F 14 @ McNeese St. * W 54-51 F 18 Texas St. * W 56-46 F 21 @ Southeastern La. * W 64-57 F 23 @ Nicholls* W 48-34 M 2 @ Texas St. * W 56-41 M 5 Southeastern La. \$ L 63-66 ^ UTSA Classic \$ Southland Tournament & Surf N' Slam Tournament (San Diego, Calif.) * Southland Conference 2002-03 (18-11, 17-3 SLC) Rae Rippetoe-Blair N22 @ North Texas L 66-82 N25 A&M-Corpus Christi L 59-67 N29 Alabama^ L 55-61 N30 Wichita St.^ L 54-63 D8 @ New Mexico L 49-66 D15 Oral Roberts& L 43-47			_
J 28 _ UT Arlington* W 51-48 F 2@ Sam Houston* W 42-40 F 4@ Lamar * L 39-52 F 9 Northwestern St. * L 51-57 F 11 UL-Monroe * W 63-37 F 14 @ McNeese St. * W 54-51 F 18 Texas St. * W 54-51 F 18 Texas St. * W 64-57 F 21 @ Southeastern La. * W 64-57 F 23 @ Nicholls * W 48-34 M 2@ Texas St. * W 56-41 M 5 Southeastern La. \$ L 63-66 ^ UTSA Classic \$ Southland Tournament & Surf N' Slam Tournament (San Diego, Calif.) * Southland Conference 2002-03 (18-11, 17-3 SLC) Rae Rippetoe-Blair N22 @ North Texas L 66-82 N25 A&M-Corpus Christi L 59-67 N29 Alabama^ L 55-61 N30 Wichita St.^ L 54-63 D8@ New Mexico L 49-66 D15 Oral Roberts& L 43-47			_ 46-39
J 28 _ UT Arlington* W 51-48 F 2 _ @ Sam Houston* W 42-40 F 4 _ @ Lamar * L 39-52 F 9 _ Northwestern St. * _ L 51-57 F 11 UL-Monroe * W 63-37 F 14 @ McNeese St. * W 56-46 F 21 @ Southeastern La.* W 56-46 F 21 @ Southeastern La.* W 64-57 F 23 @ Nicholls* W 48-34 M 2 _ @ Texas St. * W 56-41 M 5 _ Southeastern La.\$ L 63-66 ^ UTSA Classic \$ Southland Tournament & Surf N' Slam Tournament (San Diego, Calif.) * Southland Conference 2002-03 (18-11, 17-3 SLC) Rae Rippetoe-Blair N22 @ North Texas L 66-82 N25		_ L	47-62
F 2_ @ Sam Houston* W 42-40 F 4_ @ Lamar * L 39-52 F 9 Northwestern St. * L 51-57 F 11 UL-Monroe * W 63-37 F 14 @ McNeese St. * W 54-51 F 18 Texas St. * W 56-46 F 21 @ Southeastern La. * W 64-57 F 23 @ Nicholls * W 48-34 M 2_ @ Texas St. * W 56-41 M 5_ Southeastern La. \$ L 63-66 ^ UTSA Classic \$ Southland Tournament & Surf N' Slam Tournament (San Diego, Calif.) * Southland Conference 2002-03 (18-11, 17-3 SLC) Rae Rippetoe-Blair N22 @ North Texas L 66-82 N25 A&M-Corpus Christi L 59-67 N29 Alabama^	J 28 UT Arlington*		51-48
F 4_ @ Lamar * L 39-52 F 9 Northwestern St. * _ L 51-57 F 11 UL-Monroe * W 63-37 F 14 @ McNeese St. * W 54-51 F 18 Texas St. * W 56-46 F 21 @ Southeastern La. * W 64-57 F 23 @ Nicholls * W 56-41 M 2_ @ Texas St. * W 56-41 M 5_ Southeastern La. \$ L 63-66 ^ UTSA Classic \$ Southland Tournament & Surf N' Slam Tournament (San Diego, Calif.) * Southland Conference 2002-03 [18-11, 17-3 SLC] Rae Rippetoe-Blair N22 @ North Texas L 66-82 N25 A&M-Corpus Christi L 59-67 N29 Alabama^	F 2 @ Sam Houston*	W	42-40
F 11 UL-Monroe * W 63-37 F 14 @ McNeese St. * W 54-51 F 18 Texas St. * W 56-46 F 21 @ Southeastern La. * W 64-57 F 23 @ Nicholls * W 48-34 M 2 @ Texas St. * W 56-41 M 5 _ Southeastern La. \$ L 63-66 ^ UTSA Classic _ \$ Southland Tournament & Surf N' Slam Tournament (San Diego, Calif.) * Southland Conference 2002-03 [18-11, 17-3 SLC] Rae Rippetoe-Blair N22 @ North Texas L 66-82 N25 A&M-Corpus Christi L 59-67 N29 Alabama^		L	39-52
F 11 UL-Monroe * W 63-37 F 14 @ McNeese St. * W 54-51 F 18 Texas St. * W 56-46 F 21 @ Southeastern La. * W 64-57 F 23 @ Nicholls * W 48-34 M 2 @ Texas St. * W 56-41 M 5 _ Southeastern La. \$ L 63-66 ^ UTSA Classic _ \$ Southland Tournament & Surf N' Slam Tournament (San Diego, Calif.) * Southland Conference 2002-03 [18-11, 17-3 SLC] Rae Rippetoe-Blair N22 @ North Texas L 66-82 N25 A&M-Corpus Christi L 59-67 N29 Alabama^	F 9 Northwestern St. *	_ L	51-57
F 14 @ McNeese St. * W 54-51 F 18 Texas St. * W 56-46 F 21 @ Southeastern La. * W 64-57 F 23 @ Nicholls * W 48-34 M 2 @ Texas St. * W 56-41 M 5 _ Southeastern La. \$ L 63-66 ^ UTSA Classic _ \$ Southland Tournament & Surf N' Slam Tournament (San Diego, Calif.) * Southland Conference 2002-03 (18-11, 17-3 SLC) Rae Rippetoe-Blair N22 @ North Texas L 66-82 N25 A&M-Corpus Christi L 59-67 N29 Alabama^			_
F 18 Texas St.*			_
F 21 @ Southeastern La.* W 64-57 F 23 @ Nicholls* W 48-34 M 2 @ Texas St.* W 56-41 M 5 Southeastern La.\$ L 63-66 ^ UTSA Classic Southland Tournament & Surf N' Slam Tournament (San Diego, Calif.) * Southland Conference 2002-03 (18-11, 17-3 SLC) Rae Rippetoe-Blair N22 @ North Texas L 66-82 N25 A&M-Corpus Christi L 59-67 N29 Alabama^ L 55-61 N30 Wichita St.^ L 54-63 D8 @ New Mexico L 49-66 D15 Oral Roberts& L 43-47			_
F 23 @ Nicholls* W 48-34 M 2 _ @ Texas St.* W 56-41 M 5 _ Southeastern La.\$ L 63-66 ^ UTSA Classic \$ \$ Southland Tournament & Surf N' Slam Tournament (San Diego, Calif.) * Southland Conference 2002-03 [18-11, 17-3 SLC] Rae Rippetoe-Blair N22 @ North Texas L 66-82 N25 A&M-Corpus Christi L 59-67 N29 Alabama^ L 55-61 N30 Wichita St.^ L 54-63 D8 @ New Mexico L 49-66 D15 Oral Roberts& L 43-47			_
M 2 _ @ Texas St.* W 56-41 M 5 _ Southeastern La.\$ L 63-66 ^ UTSA Classic \$ Southland Tournament & Surf N' Slam Tournament (San Diego, Calif.) * Southland Conference 2002-03 (18-11, 17-3 SLC) Rae Rippetoe-Blair N22 @ North Texas L 66-82 N25 A&M-Corpus Christi L 59-67 N29 Alabama^ L 55-61 N30 Wichita St.^ L 54-63 D8 _ @ New Mexico L 49-66 D15 Oral Roberts& L 43-47			-
M 5 _ Southeastern La.\$ L 63-66 ^ UTSA Classic \$ Southland Tournament & Surf N' Slam Tournament (San Diego, Calif.) * Southland Conference 2002-03 (18-11, 17-3 SLC) Rae Rippetoe-Blair N22 @ North Texas L 66-82 N25 A&M-Corpus Christi L 59-67 N29 Alabama^ L 55-61 N30 Wichita St.^ L 54-63 D8 @ New Mexico L 49-66 D15 Oral Roberts& L 43-47			_
^ UTSA Classic			
\$ Southland Tournament & Surf N' Slam Tournament (San Diego, Calif.) * Southland Conference 2002-03 (18-11, 17-3 SLC) Rae Rippetoe-Blair N22 @ North Texas L 66-82 N25 A&M-Corpus Christi L 59-67 N29 Alabama^ L 55-61 N30 Wichita St.^ L 54-63 D8@ New Mexico L 49-66 D15 Oral Roberts& L 43-47		_	_03-00
& Surf N' Slam Tournament (San Diego, Calif.) * Southland Conference 2002-03 (18-11, 17-3 SLC) Rae Rippetoe-Blair N22 @ North Texas L 66-82 N25 A&M-Corpus Christi L 59-67 N29 Alabama^ L 55-61 N30 Wichita St.^ L 54-63 D8 @ New Mexico L 49-66 D15 Oral Roberts& L 43-47		_	
* Southland Conference 2002-03 (18-11, 17-3 SLC) Rae Rippetoe-Blair N22 @ North Texas L 66-82 N25 A&M-Corpus Christi L 59-67 N29 Alabama^ L 55-61 N30 Wichita St.^ L 54-63 D8 @ New Mexico L 49-66 D15 Oral Roberts& L 43-47		D.	C I:()
2002-03 (18-11, 17-3 SLC) Rae Rippetoe-Blair N22 @ North Texas L 66-82 N25 A&M-Corpus Christi L 59-67 N29 Alabama^ L 55-61 N30 Wichita St.^ L 54-63 D8 @ New Mexico L 49-66 D15 Oral Roberts& L 43-47		Diego,	Calif.)
(18-11, 17-3 SLC) Rae Rippetoe-Blair N22 @ North Texas L 66-82 N25 A&M-Corpus Christi L 59-67 N29 Alabama^ L 55-61 N30 Wichita St.^ L 54-63 D8 @ New Mexico L 49-66 D15 Oral Roberts& L 43-47	^ Southland Conterence		
(18-11, 17-3 SLC) Rae Rippetoe-Blair N22 @ North Texas L 66-82 N25 A&M-Corpus Christi L 59-67 N29 Alabama^ L 55-61 N30 Wichita St.^ L 54-63 D8 @ New Mexico L 49-66 D15 Oral Roberts& L 43-47	2002 02		
N22 @ North Texas L 66-82 N25 A&M-Corpus Christi L 59-67 N29 Alabama^ L 55-61 N30 Wichita St.^ L 54-63 D8 @ New Mexico L 49-66 D15 Oral Roberts& L 43-47		Dl.	•
N29 Alabama^ L 55-61 N30 Wichita St.^ L 54-63 D8@ New Mexico L 49-66 D15 Oral Roberts& L 43-47	(16-11, 17-3 SLC) kde kippe	ioe-dic	וו
N29 Alabama^ L 55-61 N30 Wichita St.^ L 54-63 D8@ New Mexico L 49-66 D15 Oral Roberts& L 43-47	N22 @ North lexas	- ŀ	_00-82
D8 @ New Mexico L 49-66 D15 Oral Roberts& L 43-47	N25 A&M-Corpus Christi	_ ŀ	_ 59-6/
D8 @ New Mexico L 49-66 D15 Oral Roberts& L 43-47	N29 Alabama^	_ <u> </u>	_55-61
D15 Oral Roberts& L 43-47	N30 Wichita St.^	_	_ 54-63
D15_ Oral Roberts& L 43-47 D16_ Oklahoma St.& L 47-53 D30_ @ UT Arlington* L 47-56 J2 @ Northwestern St.* W 69-60 J4 @ UL-Monroe* L 53-62			
D16_ Oklahoma St.& L 47-53 D30_ @ UT Arlington* L 47-56 J2 @ Northwestern St.* W 69-60 J4 @ UL-Monroe* L 53-62	D15_ Oral Roberts&	_ L	_ 43-47
D30_@ UT Arlington* L 47-56 J2 @ Northwestern St.* W 69-60 J4 @ UL-Monroe* L 53-62	D16_ Oklahoma St.&	_ L	_ 47-53
J2 @ Northwestern St.* W 69-60 J4 @ UL-Monroe* L 53-62	D30_ @ UT Arlington*	_ L	_ 47-56
J4 @ UL-Monroe* L 53-62	J2 @ Northwestern St.*	W	69-60
	J4 @ UL-Monroe*	_ L	53-62

F15 Northwestern St. * __ L __ 61-63

J6___ @ Nicholls * _____ W___ 57-45

J11 _ Lamar * ____ L __ 42-57 J13 _ Sam Houston* ___ W __ 72-47

J18 _ @ UL-Monroe * _____ L ___ 52-57 J20 _ @ Northwestern St. * _ L _ 43-45 J27 _ Texas St. * _ _ W _ 69-51

F3 __ McNeese St. * _

F10 _ @ UT Arlington * ____

F17 _ UL-Monroe *_____

F8 __ @ SFA * _

W___72-47

__ W___ 86-62

_ W___ 64-42

L ___ 49-58

1999-2000

F 25 @ UT Arlington *

*Southland Conference

(7-20, 3-15 SLC) Jeff Dow

N20 Harvard

N19 Texas Southern W 68-62

N24 UT-Pan American ____ L ___ 61-68

N26 @ UC Irvine _____ L ___ 44-92

F 28 Texas St. * _____

W	57-42		
W	65-53		
W	65-54		
W	64-50		
W_	67-56		
_ W	63-46		
_ W	_ 68-50		
_ W	_ 68-54		
_ W	69-59		
_ W	_ 56-50		
_ W	_ 59-48		
_ W	45-41		
W	63-56		
_ L	42-54		
W	55-39		
_ W	49-38		
_ W	73-39		
_ W	_ 60-56		
_ L	_ 56-68		
^ Hampton Inn Six Flags UTSA Classic			
	W		

& Fun in the Sun Shootout (Cancun, Mexico)

\$ Southland Tournament

2003	3-04		
(15-14	4, 10-6 SLC) Rae Ripp	etoe-Blo	ıir
N 14	@ Texas Tech^	L	48-76
N 21	@ A&M-Corpus Christi	L	48-57
N 23	@ Texas Southern	_ W	57-55
N 28	UTEP \$	_ W	52-49
N 29	Denver \$	L	55-58
D 5 _	@ Alabama	L	63-76
D 16	@ Southern Utah	L	73-82
D 19	@ UNIV	L	44-76
D 30	Alcorn St. #	W	74-50
D 31	Kansas St. #	L	45-75
J 4	Santa Clara @ UT Arlington*	_ W	59-47
J 10_	@ UT Arlington*	L	47-55
J 15	@ Southeastern La.*	W	52-51
J 17_	@ Nicholls*	_ W	56-42
J 21_	Texas St.*	L	
J 24_	Northwestern St.*	L	64-71
J 29_	@ Lamar*	_ W	61-46
J31_	Nicholls*	W	79-60
F 5	@ SFA* McNeese St.*	L	59-64
F 7	McNeese St.*	W(OT)_	64-56
F 12	UL-Monroe*	L	62-69
F 14	@ Sam Houston*	_ W	54-38
F 18	UT Arlington*	_ W	55-43
F 25	@ Texas St.*	_ W	71-46
	@ Northwestern St.* _		56-62
M 4_		_ W	67-44
M 5_	Southeastern La.*	W	60-41
M9_	McNeese St.\	_ W	61-42
M 11	@ Northwestern St.\	L	71-82
	eason WNIT		
\$ UTS	A Thanksgiving Class	sic	

Wells Fargo/UTSA New Year's Classic
* Southland Conference
∖ Southland Tournament

2004-05

(16-14	4, 10-6 SLC) Rae Ripp	etoe-Blo	air	
N19	A&M-Corpus Christi	L	44-66	
N22	@Tulsa	L	62-80	
N26	Prairie View A&M#	W	88-44	
N27	Seton Hall#	L	59-60	
N30	@Texas A&M	L	48-74	
D4	@UTEP	W	54-50	
D12_	Texas Southern	W	41-33	
D18_	SMU%	L	46-66	
D19_	UT-Martin%_	W	75-59	
D30_	Samford\$	W	52-48	
D31_	Quinnipiac\$	W	73-55	
J6	@UL-Monroe*	L	72-75	
J8	@Northwestern St.*	L	49-54	
J14	Nicholls*	W	58-53	
J20 _	@McNeese St.*	W	67-49	
J22 _	Northwestern St.*	L	68-82	
J29 _	Southeastern La.*	W	75-64	
F3	Sam Houston*	W(OT)	73-65	
F5	@Lamar*	_ W	69-59	
F10_	@UT Arlington*	L	43-57	
F12_	Texas St.*	_ W	71-69	
F17_	@Southeastern La.*	_W	60-40	
F19_	@Nicholls*	L	54-58	
F23 _	Lamar*	_ W	82-55	
F26_	UT Arlington*	_ W	48-46	
M1 _	SFA*	_ W	56-44	
M3 _	@Texas St.*	L(OT) _	58-61	
M7 _	@Northwestern St.^	L	48-51	
#Hampton Inn/UTSA Thanksgiving Classic				
%Denver Pioneer Classic (Denver, Colo.)				
\$Well	s Fargo/UTSA New Yo	ear's Cl	assic	
	hland Conference			
^Sout	^Southland Tournament			

2002-03

	. 00			
(18-11, 17-3 SLC) Rae Rippetoe-Blair				
N22	@ North Texas	_ L _	66-82	
N25	A&M-Corpus Christi	_ L _	59-67	
N29	Alabama^	_ L _	55-61	
N30	Wichita St.^	_ L _	54-63	
D8	@ New Mexico	_ L _	49-66	
D15_	Oral Roberts&	_ L _	43-47	
D16_	Oklahoma St.&	_ L _	47-53	
D30_	@ UT Arlington*	_ L _	47-56	
J2	@ Northwestern St.*	W_	69-60	
J4	@ UL-Monroe*	_ L _	53-62	
J9	Lamar*	W_	57-42	
J11 _	Sam Houston*	W_	65-53	
J18 _	McNeese St.*	W_	65-54	
J22 _	SFA*	W	64-50	
J25 _	@ Texas St.*	W_	67-56	

J30 @ Southeastern La.*	W	63-46
F1 _ @ Nicholls*	W	68-50
F6 Northwestern St.*	W	68-54
F8 UL-Monroe*	W	69-59
F13 _ @ Lamar*	W	56-50
F15 _ @ Sam Houston*	W	59-48
F20 _ @ McNeese St.*	W	45-41
F22 _ Texas St.*	W	63-56
F27 _ @ SFA*	_ L	42-54
M1 _ UT Arlington*	W	55-39
M5 _ Southeastern La.*	W	49-38
M7 _ Nicholls*	W	73-39
M13 UL-Monroe\$	W	60-56
M15 Texas St.\$	_ L	56-68
^ Hampton Inn Six Flags UTS	SA Cla	ssic
*Southland Conference		
& Fun in the Sun Shootout (Can	icun, M	exico)
\$ Southland Tournament		

2003-04	Dl	•
(15-14, 10-6 SLC) Rae Rippeto	r De-Ria	
N 14 @ Texas Tech^	<u> </u>	48-76
N 21 @ A&M-Corpus Christi		48-57
	W	57-55
	₩	52-49
N 29 Denver \$		55-58
D 5 _ @ Alabama	L	63-76
D 16 @ Southern Utah	L	73-82
D 19 @ UNLV	L	44-76
D 30 Alcorn St. # \	W	74-50
D 31 Kansas St. #	L	45-75
J 4 Santa Clara \	W	59-47
J 10_ @ UT Arlington*	L	47-55
	W	52-51
	W	56-42
	L	43-44
J 24 Northwestern St.*	L	64-71
	w	61-46
		79-60
_ ::	L	59-64
	(OT)_	
F 12 UL-Monroe*	L .,_	62-69
	w	54-38
F 18 UT Arlington*	L	55-43
		71-46
F 28 @ Northwestern St.*	Ĺ	56-62
	~	67-44
	· ·	60-41
		61-42
M 11 @ Northwestern St.!		71-82
^ Preseason WNIT		7 1-02
\$ UTSA Thanksgiving Classic		
# Wells Fargo/UTSA New Yea	ar's C	lassic
* Southland Conference	JI 3 C	iussic
! Southland Tournament		
: Journand Tournament		

2011-12 UTSA WOME	n's Ba	SKETBAL
2004-05		
(15-14, 10-6 SLC) Rae Ripp	etoe-Blo	air
N19 A&M-Corpus Christi	L	44-66
N22 @Tulsa		
N26 Prairie View A&M#_	W	88-44
N27 Seton Hall#		
N30 @Texas A&M	L	48-74
D4 @UTEP		54-50
D12_ Texas Southern		41-33
D18_ SMU%	L	46-66
D19_ UT Martin%	_ W	75-59
D30_ Samford\$		52-48
D31 Quinnipiac\$	_ W	73-55
	L	72-75
J8 @Northwestern St.* _		49-54
J14 _ Nicholls*	_ W	_58-53
J20 _ @McNeese St.*	_ W	67-49
J22 _ Northwestern St.*	L	68-82
J29 _ Southeastern La.*	_ W	_75-64
F3 Sam Houston*	W(OT)	73-65
F5 @Lamar*	_ W	69-59
F10 _ @UT Arlington*	L	43-57
F12 _ Texas St.*	_ W	71-69
F17 _ @Southeastern La.*	W	60-40
F19 _ @Nicholls*	L	_54-58
F23 _ Lamar*	_ W	82-55
F23 _ Lamar* F26 _ UT Arlington*	_ W	48-46
M1 _ SFA*	_ W	_56-44
M1 _ SFA* M3 _ @Texas St.*	L(OT)	_ 58-61
M7 _ @Northwestern St.^ _	L	48-51
#Hampton Inn/UTSA Thanks	giving C	Classic
%Denver Pioneer Classic (D		
\$Wells Fargo/UTSA New \	ear's C	lassic
*Southland Conference		
^Southland Tournament		

2005-06

2003)- UU		
(18-12, 11-5 SLC) Rae Rippetoe-Blair			
N18	vs. West Virginia #	_ W	57-54
N19	vs. Florida A&M #	_ W	71-61
N22	Tulsa	L	41-63
N25	UALR !	_ W	52-44
	New Mexico St. !		61-38
N29	A&M-Corpus Christi	L	44-56
D2	vs. La Tech ^	L	67-75
D3	vs. Davidson ^	_ W	75-69
D19_	@ Arizona St	L	64-78
D30_	Buffalo \$	L	62-73
D31_	Colorado St. \$	L	59-63
J5	Southeastern La. *	_ W	75-56
J7	McNeese St. *	_ W	70-58
J14 _	@ UL-Monroe *	L	61-62
J19 _	@ Sam Houston*	W (OT)	<i>75-7</i> 1
J21 _	SFA *	_ W	66-48
J26 _	Northwestern St. *	_ W	73-65
J28 _	UL-Monroe *	_ W	71-70
F2	@ Nicholls *	_ W	67-57

F4 @ SE. La. *	L	63-66
F9 @ McNeese St. *_	L	57-62
F11 _ @ Lamar *	W	53-50
F16 _ UT Arlington *	W (OT)	68-67
F18 _ Texas St. *	_L (OT) _	71-73
F23 _ @ SFA *	Ĺ	68-77
F25 _ Sam Houston*	W	72-52
M3 _ @ Northwestern St. *_	W	69-58
M6 _ Southeastern La. % _	W	61-46
M8 _ @ UT Arlington %	W (OT)	76-75
M11 @ SFA %	L	48-56
# Golden Knight Classic (Orlando,	Fla.)
! UTSA Thanksgiving Clas	sic	
^ Rice Invitational (Housto	n)	
\$ Wells Fargo/UTSA New	/ Year's C	lassic
* Southland Conference		
% Southland Tournament		
2006-07		

2006-07

(14-1	6, 9-7 SLC) Rae Rippeto	oe-Blair	
N10	@ Texas Tech	_ L	58-66
N12	@ SMU	_ L	49-78
N17	@ UTEP	_ L	47-80
N19	@ New Mexico St		63-69
N24	E. Washington !	W	77-67
N25	Tulsa!	_ L	57-61
D2_	@ UALR	_ L	48-65
D8	Cal St. Bakersfield	_ L	66-77
D20_	vs. #13 Purdue &	_ L	50-75
D21_	@ UNLV &	W	70-62
D29_	Memphis %	W	85-73
D30_	Kent St. %	W	69-62
J6	@ Lamar *	_ L	46-60
J11 _	Central Ark. *	W	66-59
J13 _	Northwestern St. *	W	55-38
J20 _	Texas St.*	_ L	64-76
J23 _	@ UT Arlington *	_ L	38-67
J27 _	@ A&M-Corpus Christi *	_ L	69-71
F1	Sam Houston *	W	75-60
F3	@ SFA *	W	61-55
F8	@ Southeastern La. *L	(OT) _	64-73

2007	-08		
(23-10), 12-4 SLC) Rae Rippe	toe-Bla	ir
N9	Huston-Tillotson	W	89-50
N11	Belmont	W	77-65
	Wichita St.	W	68-60
N23	New Orleans !	W	60-46
N24	Georgia Southern!	W	72-52
N29	@ Missouri St.	W	63-59
D1	@ Tulsa	_ L	56-78
D14_	@ Fla. International	_ L	57-68
D20_	vs. Virginia Tech &	_ L	59-84
D21_	@ Tulane &	_ L	42-76
D29_	Miami (Ohio) % W	(2OT)	90-89
D30_	Weber St. %	W	73-45
J2	SMU	_ L	72-74

	ITIEDIA	HLMANA
J12 _ Lamar *	L	74-75
J17 _ @ Central Ark. * _	W	76-49
J19 _ Northwestern St. *	W	68-62
J24 _ UT Arlington*	W	<i>7</i> 6-53
J26 _ @ Texas St. *	W	81-68
F2 A&M-Corpus Christi *	W	65-56
F7 @ Sam Houston *_	W	72-48
F9 SFA *	W	75-62
F14 _ @ Southeastern La. *_	W_	 71-59
F16 Nicholls *	W	 82-41
F21 _ @ UT Arlington * _	W	 63-46
F23 Texas St. *	L	 79-85
F28 _ @ McNeese St. *_	L	49-52
M1 @ A&M-Corpus Christi*	W	60-47
M6 Sam Houston *	W	<i>7</i> 6-51
M8 _ @ SFA *	L	54-57
M12 vs. Northwestern St. ^	W	80-56
M14 vs. UT Arlington ^	W	
M15 vs. Lamar ^	W	 65-56
M22 vs. Texas A&M #	L	 52-91
! UTSA Thanksgiving Clas	ssic	
& DoubleTree Tulane Classi		Orleans)
% Wells Fargo New's Yea		
* Southland Conference		
^ Southland Tournament	name (K	atvl
# NCAA Tournament (Bat		
" 1 10/ V 1 100/ Hamelli (Dai	J.1 1.006	10, [0.]

2008-09

(24-9,	14-2 SLC) Rae Rippeto	e-Blair	
N14	A&M International		
N16	@ TCU	_ L	60-73
N21	@ Wichita St	_ L	51-54
N23	@ Kansas St	_ L	51-80
N28		_ L	61-65
N29	Arkansas St. ^	_ L	59-73
D6	Huston-Tillotson	W	93-55
D19_	vs. Oakland #	_L	57-70
D20_	vs. Oral Roberts #	W	74-62
D29_	Colorado St. %	W	67-58
D30_	High Point %	W	65-59
J3	Rice	W	81-50
J5	Tulsa	W	63-54
J10 _	@ McNeese St. *	W	61-50
J14 _	Nicholls*	W	86-33
J17 _	@ UT Arlington*	_ L	59-76
J24 _	A&M-Corpus Christi *	W	69-63
J28 _	@ Texas St.*	W	56-52
J31 _	Lamar*	W	69-68
F4	@ Sam Houston*	W	67-62
F7	Southeastern La. *	W	58-57
F11_	@ Central Ark. * W	/ (OT)	97-89
F14_	UT Arlington *	_L	60-69
F18_	@ A&M-Corpus Christi* _	W	72-54
F21_	Sam Houston *	W	85-54
F25_	Northwestern St. *	W	74-69
F28 _	@ Lamar *	W	77-45
M4 _	Texas St.*	W	80-70

	-	-	
M7 _ @ SFA *	W	65-51	
M11 vs. McNeese St. +	W	71-52	
M13 vs. Northwestern St. +	W	58-47	
M14 vs. UT Arlington +	W	74-63	
M22 vs. Baylor &L	. (OT) _	82-87	
^ Star Shuttle Thanksgiving C	Classic		
# Cozumel Cup (Cozumel, A	Nexico)		
% Wells Fargo New's Year C	Classic		
* Southland Conference			
+ Southland Tournament (Katy)			
& NCAA Tournament (Lubbo	ck)		

2009-10		
(16-14, 10-6 SLC) Rae Rippe	etoe-Blo	air
N13 @ Texas		
N15 Schreiner		86-32
N20 vs. Charleston Southern^		_75-73
N21 vs. C. of Charleston^	L	45-62
N27 Navy!	_ W	69-57
N28 Jacksonville St.!	_ W	81-69
		_53-74
D19_ vs. Florida St.\$	_ L	_50-65
D20_ vs. Arkansas\$	_ W	71-55
D21_ vs. Kansas St.\$		_ 55-59
D29_ Maine%	W	_79-71
D30_ Louisiana Tech%	_ L	_72-82
J4 @ Rice		_ 56-70
J9 McNeese St.*		_ 68-61
J13 _ @ Nicholls*		_ 58-49
J16 _ UT Arlington*		_ 69-51
J23 _ @A&M-Corpus Christi*		_ 48-52
J27 _ Texas St.*		_70-59
J30 _ @ Lamar*		_60-69
F3 vs. Sam Houston*		_74-55
F6 @ Southeastern La.*		_61-49
F10 _ Central Arkansas*		_71-66
F13 _ @ UT Arlington*		_71-78
F17 _ A&M-Corpus Christi*		_58-3 <i>7</i>
		_72-73
F24 _ @ Northwestern St.*		_50-48
F27 _ Lamar*	_ L	_ 63-66
		_58-55
M6 _ Stephen F. Austin*	_	_61-77
M9 _ vs. UT Arlington+	L	_ 63-68
^ Lowcountry Classic (Charle		S.C.)
! UTSA Thanksgiving Classic	;	
# at the Alamodome		
\$ Duel in the Desert (Las Veg	jas)	
% UTSA New Year's Classic		

* Southland Conference

+ Southland Tournament Game (Katy)

2010-11		
(16-15, 11-5 SLC) Rae Rippet		
N12 Our Lady of the Lake		
N14 Huston-Tillotson	W	87-47
N19 TCU	_L	59-83
N21 SMU	_L	47-69
N26 Tulsa ^	W	87-67
N27 Davidson ^		
D1 @ Texas Tech		43-83
D7 @ Houston		59-71
D16 @ LSU	L	41-74
D20 Kansas St. !	W	72-55
D21_ St. Bonaventure!		
D28_ at San Diego St. #	 Լ	52-72
D30 vs. Drexel #		37-64
J8 @ Sam Houston*	- <u>-</u>	53-62
	.г М	69-44
J12 _ A&M-Corpus Christi*	· · · —	-
J15 _ @ Stephen F. Austin*		66-56
J19 _ Northwestern St.*	W	
J22 _ @ Texas St.*	W	-
J29 _ Sam Houston*		75-66
	_L	="
F5 @ Lamar*	_L	67-69
F9 Southeastern La.*	W	71-58
F12 _ Stephen F. Austin*	W	65-61
F16 _ @ McNeese St.*	_L	43-72
F19 _ Nicholls*W	(2OT)	73-63
F23 _ @ A&M-Corpus Christi*	W	93-62
F26 _ Texas St.*	W	81-64
M2 _ @ Central Arkansas*	_ L	59-81
M5 UT Arlington*	W	77-53
M8 vs. Sam Houston+		
M9 vs. McNeese St.+		
^ UTSA Thanksgiving Classic		_
! UTSA Holiday Classic		
# Surf N' Slam at San Diego	State	
* Southland Conference gam		
+ Southland Tournament (Katy		
+ Southland Tournament (Rai)	71	

	Air Force	
	(1-2)	
	H: 1-0, A: 0-1, N: 0-1	
12-2-95	nL	_ 69-/ I
	aL	
12-19-9/	hW	_ / 0-4/
	Alabama	
	(0-2)	
	H: 0-0, A: 0-1, N: 0-1	
12-5-86	nL	72-77
12-5-03	aL	_ 63-76
	Alaska Anchorage	
	(0-1) H: 0-0, A: 0-1, N: 0-0	
2-23-01	aL	80-07
2-20-71	ut	_ 0 /- / /
	Alcorn State	
	(1-0)	
	H: 1-0, A: 0-0, N: 0-0	
12-30-03	hW	_ 74-50
	America Contra	
	Angelo State	
	(2-1) H: 2-1, A: 0-0, N: 0-0	
1 11 82	h: 2-1, A: 0-0, N: 0-0	73.50
12-2-89	hW	_ 7 3-3 0 _ 77-7 1
	hL	
112,70	···	_ 00 00
	Arizona State	
	(0-3)	
	H: 0-1, A: 0-2, N: 0-0	
12-19-99	hL	_ 35-70
11-18-00	aL	_ 40-57
12-19-05	aL	_ 64-78
	A.d	
	Arkansas (1-3)	
	(1-3) H: 0-1, A: 0-1, N: 1-1	
12-12-87	al	73-87
12-12-07	nL	57-75
	hL	
	nW	
	Arkansas State	
	(0-1)	
	H: 0-1, A: 0-0, N: 0-0	
11-29-09	hL	_ 59-/3
	Auburn	
	(0-1)	
	H: 0-0, A: 0-0, N: 0-1	
12-30-01	nL	_ 50-73
	Baylor	
	(6-6)	
10.50	H: 2-1, A: 3-3, N: 1-1	, , , ,
	aL	
	hL	
12-12-83	aW	_ 0/-06
12-Y-83 12 A QA	hW nW	_ 02-38 _ 75.67
12-0-00	IIVV	_ / J-0/

ΔII-T	ime Series Res	ults
<i>-</i> ~	inio Jonios Ros	0115
	aW	
12-1 <i>5-</i> 8 <i>7</i>	hW	50-46
12-3-89	aW	<i>75</i> -66
12-8-90	nL	<i>7</i> 6-91
	aL	
	aL	
	nL	
	Belmont	
	(2-0)	
	H: 2-0, A: 0-0, N: 0-0	
12-19-98	hW	<i>7</i> 3-60
1-11-07	hW	<i>77-</i> 65
	Buffalo	
	(0-1)	
	H: 0-1, A: 0-0, N: 0-0	
12-30-05	hL	62-73
	Butler	
	(1-0)	
	H: 1-0, A: 0-0, N: 0-0	
11-24-01	hW	67-48
112-01		0, 40
	Cal State Bakersfield	
	(0-1)	
	H: 0-1, A: 0-0, N: 0-0	
12-8-06	hL	66-77
. 2 0 00		
	Central Arkansas	
	(4-1)	
	H: 2-0, A: 2-1, N: 0-0	
1-11-07	hW	66-59
	aW	
	aW 97-	
2-10-10	hW	71-66
	aL	
· - · ·		
Cl	harleston Southern (1-0)	
	H: 0-0, A: 1-0, N: 0-0	
11-20-09	aW	75-73
Co	ollege of Charleston (0-1)	
	H: 0-0, A: 0-1, N: 0-0	
11-21-09	aL	45-62
	Colorado State	
	(1-2)	
	H: 2-1, A: 0-1, N: 0-0	
1-20-88	hW	64-55
	aL	
	hL	
	hW	
	Creighton	

	Dartmouth (0-1) H: 0-0, A: 0-0, N: 0-1	
12-21-91	nL	60-68
	Davidson (1-1)	
120205	H: 0-1, A: 0-0, N: 1-0	75.40
	nW hL	
11-29-03	Denver (0-1) H: 0-1, A: 0-0, N: 0-0	₋ 55-58
12-30-10	Drexel (0-1) H: 0-0, A: 0-0, N: 0-1	37-64
	Duke	
12-7-90_	(0-1) H: 0-0, A: 0-0, N: 0-1	68-71
12-4-93	Eastern Illinois (0-1) H: 0-0, A: 0-0, N: 0-1	_ 51-59
11-24-06	Eastern Washington (1-0) H: 1-0, A: 0-0, N: 0-0	₋ 77-67
11-19-05	Florida A&M (1-0) H: 0-0, A: 0-0, N: 1-0	₋ 71-61
12-19-09	Florida State (0-1) H: 0-0, A: 0-0, N: 0-1	50-65
12-14-07	FIU (0-1) H: 0-0, A: 0-1, N: 0-0	₋ 57-68
12-28-98	Fordham (0-1) H: 0-1, A: 0-0, N: 0-0	48-49
11-24-07	Georgia Southern (1-0) H:1-0, A: 0-0, N: 0-0	72-52

(2-2) H: 2-0, A: 0-2, N: 0-0

Hardin-Simmo	ns		Idaho State		2-28-09		
(10-0)			(1-0)		1-30-10	aL	60-69
H: 5-0, A: 5-0, N	: 0-0	H: 1	-0, A: 0-0, N: 0-0		2-27-10	hL	63-66
12-11-82hW	74-58		hW		2-5-11		
2-14-83aW							
2-6-84aW			lona		Lou	isiana-Lafaye	ette
2-20-84aW			(1-0)			(3-1)	
1-5-85 hW		н. ()-0, A: 0-0, N: 1-0			-0, A: 1-0, N:	0-1
2-4-85 aW			nW		12-5-87		
2-18-85hW		12-7-00		00-50	12-30-95	IIL	47.52
			I				
	61-58		lowa State		11-26-96		
2-17-86hW			(0-1)		12-6-97	hVV	50-45
11-28-97hW	85-56)-0, A: 0-0, N: 0-1		_		
		12-1-95	nL	54-82	Lou	uisiana-Monro	e
High Point		_				(10-20)	
(1-0)			icksonville State			8, A: 2-12, N:	
H: 1-0, A: 0-0, N			(1-0)		1-4-85	hL	56-77
12-30-08hW	65-59		-0, A: 0-0, N: 0-0		1-16-92		
		11-28-09	hW	81-69	2-15-92	hL	<i>75</i> -81
Houston					1-23-93		
(O-1 <i>7</i>)			Kansas State		218-93		
H: 0-8, A: 0-8, N	: 0-1		(1-3)		12-30-93		
11-25-81 hL		H: 1	-1, A: 0-1, N: 0-1		3-2-94		
2-22-82aL	58-75		hL		1-28-95		
1-25-83hL			aL		2-23-95		
2-23-83 aL			nL		1-20-96		
12-5-83hL			hW		2-15-96		
1-18-84aL		122010		/ 2 33	1-11-97		
12-4-84 aL			Kent State		1-30-97		
12-5-85 hL			(1-1)		1-5-98		
12-3-86 aL			(1-1) -0, A: 0-0, N: 0-1		2-21-98		
12-1-87hL		12-3-93	nL	69-98	12-30-98		
1-2-89hL		12-30-06	hW	69-62	2-4-99		
12-18-89 aL			_		1-22-00		
11-27-90 hL	55-111		Lamar		2-17-00		
11-29-00 hL			(1 <i>7</i> -14)		1-18-01	aL	52-57
11-18-01 aL			3-6, A: 7-7, N: 2-1		2-17-01		
12-7-09 nL		1-9-82	hW	53-51	1-21-02		
12-7-10 aL	59-71		aL		2-11-02		
			aL		1-4-03		
Houston Bapti	st	2-26-83	hL	65-66	2-8-03		
(1-0)		11-25-88	nL	76-78	3-13-03	hW	60-56
H: 1-0, A: 0-0, N	: 0-0	11-27-89	aL	68-90	2-12-04	hL	62-69
11-30-99hW	66-56	12-16-89	hL	63-79	1-6-05	aL	72-75
			hL		1-14-06	aL	61-62
Howard Payn	ie		aW		1-28-06		
(1-0)		2-20-99	hL	 70-65			
H: 1-0, A: 0-0, N	: 0-0		hW			LSU	
12-7-96hW			hL			(0-1)	
			aW		H: O	-0, A: 0-1, N:	0-0
Huston-Tillotso	n .		nW		12-16-10		
(5-0)	···		hW		12-10-10	ut	41-/4
• •						ouisiana Tech	
H: 5-0, A: 0-0, N			aL		_ _		
1-17-83hW			hW		11. 4	(0-3)	0.0
1-29-83hW			aW			-1, A: 0-0, N:	
11-4-07hW			aW		12-15-84		
12-06-08hW			hW		12-2-05		
11-14-10hW	8/-4/		aW		12-30-09	hL	/2-82
			hW				
Idaho			aW			Maine	
(0-1)			aL			(1-0)	
H: 0-0, A: 0-0, N			hL			-0, A: 0-0, N:	
101404	67-68		nW		12-29-09	hW	79-71
12-14-84 nL							
12-14-84 nL		1-31-09	hW	69-68			

	McNeese State			Missouri			hW	
	(1 <i>7</i> -19)			(0-2)			aL	
Н	l: 10-7, A: 6-11, N: 1-1	ı		H: 0-0, A: 0-1, N: 0-1		1-1 <i>7-</i> 98_	aL	36-44
1-9-92	hL	66-76	11-22-84	nL	70-86	1-14-99	aL	56-70
2-8-92	aL	66-93	12-10-88	aL	68-89	2-13-99_	hL	54-67
1-2-93	aL	61-72				2-10-00_	aL	57-77
2-8-93	hW	63-59		Missouri State			aW	
1-20-94_	aL	55-57		(2-0)		3-1-01	hL	63-69
	 hL			H: 1-0, A: 1-0, N: 0-0		1-5-02	hW	53-40
1-5-95	aL	4 <i>7</i> -83	12-31-83	hW	82-79	2-23-02	aW	48-34
2-4-95	hL	63-75		aW			aW	
	hL					3-7-03		73-39
	aW			Navy		1-17-04		56-42
	hL			(1 -0)			hW	
	aL			H: 1-0, A: 0-0, N: 0-0			hW	
	aL		11-27-09	hW	69-57		aL	
	hW						aW_	
	aL			Nevada				66-60
	hL			(1-0)		2-16-08	hW	82-41
	hL			H: 0-0, A: 0-0, N: 1-0		1-14-09		86-33
	aL		11-20 84	nW			aW	
	aW		11-27-00	11 V V	_ / 0-0/		avv hW	
	hW			New Mexico		2-17-11		_/ 3-03 (201
1-14-02		69-56		(0-2)			North Texas	
	aW	07-30 5 / / 1		H: 0-1, A: 0-1, N: 0-0			(6-14)	
	hW		12001	hL			H: 5-5, A: 1-9, N: (0-0
	nvv aW			nt aL			al	
	avv hW		12-0-02	aL	49-00		at hW	
				Name Adamina State			hW	
	hW			New Mexico State			nvv aL	
1-20-05	aW hW			(3-3) H: 3-0, A: 0-3, N: 0-0				
	nvv aL		0.00.00				aL hW	
				aL				
	hW			hW			aW aL	
	aL			aL				
	aW		12-31-90	hW	— ⁹⁸⁻⁸⁴		hW	
3-11-09	nW	/1-52	11-20-03	hW	61-38			65-64
	hW		11-19-06	aL	63-69		aL	
	aL						hL	
3-10-11	nL	50-66		New Orleans			aL	
				(1-2)			hL	
	Memphis			H: 1-1, A: 0-1, N: 0-0			aL	
	(1-0)		2-2-87	aL	63-77	1-22-96	hL	77-84
	H: 1-0, A: 0-0, N: 0-0			hL		3-2-96	aL	67-87
12-29-06	hW	85-73	11-23-07	hW	60-46		hL	
						11-22-02	aL	66-82
	Midwestern State			Nicholls		11-28-08	hL	61-65
	(0-1)			(27-11)				
	H: 0-1, A: 0-0, N: 0-0			վ ։ 16-2, A։ 11-9, N։ 0-0			Northern Arizon	a
11-26-94	hL	54-76		hW			(1-1)	
				aW			H: 0-0, A: 0-1, N:	
	Minnesota			hW		2-24-91_	nW	79-75
	(0-2)		2-5-90	aL	52-70	1-5-94	aL	47-70
	H: 0-0, A: 0-0, N: 0-2			hW				
11-23-84	nL	57-60	2-18-91_	aW	69-58		Northern Illinois	;
100104	nL	72-86	1-11-92	hW	72-63		(0-1)	
12-31-84				aL			H: 0-0, A: 0-0, N:	0-1
12-31-84								72 102
12-31-84	Mississippi State			aL	60-78	2-22-91	nL	/ 3-103
12-31-84	Mississippi State (1-0)		1-4-93	aL hW		2-22-91_	nl	/3-103
			1-4-93 3-1-93	hW	58-42	2-22-91_	Northwestern Sta	
	(1-0) H: 0-0, A: 0-0, N: 1-0		1-4-93 3-1-93 1-22-94	hW aW	58-42 64-48	2-22-91_	Northwestern Sta	
	(1-0)		1-4-93 3-1-93 1-22-94 2-17-94	hWaWhW	58-42 64-48 92-52		Northwestern Sta (14-25)	te
	(1-0) H: 0-0, A: 0-0, N: 1-0		1-4-93 3-1-93 1-22-94 2-17-94 1-7-95	hWaWhWaL	58-42 64-48 92-52 66-72	ı	Northwestern Sta (14-25) H: 6-12, A: 6-13, N:	te : 2-0
	(1-0) H: 0-0, A: 0-0, N: 1-0		1-4-93 3-1-93 1-22-94 2-17-94 1-7-95 2-2-95	hWaWhW	58-42 64-48 92-52 66-72 79-63	! 1-18-92	Northwestern Sta (14-25)	t e : 2-0 69-81

2-20-93	hL	65-93		Oral Roberts		2-29-84	hW	73-7
	aL			(5-6)		12-3-84		
	hL			H: 1-2, A: 3-3, N: 1-1		12-3-85		
	aL		1-21-84	aW		1-3-09		
	hL			aW		1-4-10		
	aL		1-19-85			1-4-10	ut	50-7
			_			c.	D	_
	hL		2-23-85_	aW	68-5/	51	. Bonaventur	е
	aW		1-18-86_	hL	54-60		(0-1)	
	hW			aL			·1, A: 0-0, N:	
	aW			hL		12-21-10	hL	37-4
	hL		1-28-89_	aL	<i>7</i> 1-92			
2-6-99	aL	65-86	12-22-94	aL	52-62		St. Edward's	
1-30-99	hL	51-65		nL			(1-0)	
	aL			nW		H: 1	-0, A: 0-0, N:	0-0
	hL					11-8-08		
	aL			Our Lady of the Lake				··
	hL			(1-0)			St. Mary's	
	aL			H: 1-0, A: 0-0, N: 0-0			(11-0)	
						ц. 7	·0, A: 3-0, N:	1.0
	hL		11-12-10	hW	/9-00			
	aW					1-9-84		
	hW			Pacific		2-14-84		
	hL			(0-1)		1-15-85	hW	72-6
	aL			H: 0-0, A: 0-0, N: 0-1		2-12-85		
	aL		12-20-91	nL	57-75	1-13-86		
1-8-05	aL	49-54				2-6-86	aW	73-6
	hL			Pepperdine		12-16-86	hW	83-7
	aL			(1-1)		1-26-87		
	hW			H: 1-0, A: 0-1, N: 0-0		12-19-87		
	aW			hW		1-24-89		
	hW		12-31-07	aL	61.82	1-22-90		
	aW		12-27-07	dL	01-02	1-22-90		00-0
				D			C C I	
	nW			Prairie View A&M			Samford	
	hW			(10-3)			(1-0)	
	nW			H: 6-1, A: 2-2, N: 2-0			-0, A: 0-0, N:	
	aW		1-2 <i>7</i> -83_	aW	72-26	12-30-04	hW	52-4
1-19-11	hW	80-68	2-10-83_	aW	96-29			
				aL		Sar	n Houston Sto	ıte
	Oakland		2-13-86_	hL	61-64		(33-15)	
	(0-1)			nW		H: 18	-6, A: 14-9, N	l: 1-O
ŀ	H: 0-0, A: 0-0, N: 0-	1	11-26-88	nW	62-44	11-24-82	hW	67-5
12-19-08	nL	<i>57-7</i> 0	1-1 <i>7-</i> 90	hW	<i>75</i> -59	1-12-83	aW	59-2
_				aL		11-22-83		
	Oklahoma		1-5-91	hW	86-46	1-27-84		
	(0-5)		12-7-93	hW	105-38	1-11-86	hW	58-4
	H: 0-1, A: 0-3, N: 0-	1		hW		1-10-87		
	nL			hW		2-7-87		
1 21 01 1 21 01	nt al	02-07		hW		1-14-91		
1-21-71 110501	aL	00-93	11-∠0-∪4	nvv	00-44			
11-25-91 _	aL	/0-102		- '		1-29-91		
	hL			Purdue		2-1-92		
11-23-98 _	aL	40-80		(0-1)		2-27-92		
				H: 0-0, A: 0-0, N: 0-1		1-9-93		
	Oklahoma City		12-20-06	nL	50-75	2-4-93		
	(4-0)					1-16-94	hL	61-6
ŀ	H: 2-0, A: 2-0, N: 0-	0		Quinnipiac		2-10-94	aL	63-7
	aW			(1-0)		1-12-95	hL	72-8
2-27-84	hW	113-91		H: 1-0, A: 0-0, N: 0-0		2-11-95		
	hW		12-31-04	hW		1-6-96		
	aW		12-01-04		/ 5-55	2-12-96		
۷-۲۵-0۵	uvv	00-05		n:				
	allel as a			Rice		1-16-97		
	Oklahoma State			(7-1)		2-25-97	aW	66-5
	(0-2)	_		H: 4-0, A: 3-1, N: 0-0		1-24-98		
ŀ	H: 0-0, A: 0-1, N: 0-			hW	68-53	2-2-98		
11-28-87 _	aL nL			aW aW		3-4-98 2-18-99		

	aL hL			aL aL		St	ephen F. Austin (10-31)	
	hW		2000	hW	03 77	н. 7.	14, A: 3-16, N: 0-	.1
	aW		12601	aL	75-77 56 50		hW	
12-5-01	hW	58-45		nL			aL	
	aW			aL			aL	
	hW		1-2-08	hL	7 /-70	1-30-92	hL	50.77
	aW		11-21-10	hL	/ 4 -/2		aL	
	aW		11-21-10		4/-0/		hL	
	hW			South Alabama			aL	
	aW			(0-1)			hL	
	hW		н.	0-0, A: 0-0, N: 0-1			aL	
	hW			nL	55-77			
	aW		12-2-00	Southern Utah	55-77		aL	
	aW			(0-1)			aL	
	hW			0-0, A: 0-0, N: 0-0			hL	
2-4-09	aW	67-62		aL		1-18-97	hL	63-88
	hW		12 10 00	ut	/ 0 02	2-17-97	aL	63-64
	hW		Sour	theastern Louisiana				
2-20-10	aL	72-73 (2OT)		(21-8)			aL	
1-8-11	aL	53-62		4-2, A: 6-6, N: 1-0			hL	
1-29-11	hW	55-62 75-66		hL		1-9-99	hL	51-66 51-68
3-8-11	nW	69-61		aL			aL	
J J I I				aL				
	San Diego			hW			hL	
	(0-1)			hW			aL	
н. (0-0, A: 0-1, N:	0-0		aL			nL	
	aL		2-11-00	hW	50-50 60-52	12-22-01	aL	11.58
12-20-01	GL	42-71		hW		1 26 02	hL	47.62
	San Diego State	•		aL		1 22 03	hW	6/50
•	(1-1)	•		aW			aL	
н. (0-0, A: 0-1, N:	1-0		hW			aL	
	nW			hW			hW	
	aL			aW			hW	
12-20-10	GL	52-7 2	3-5-02	hL	63-66		aL	
	Santa Clara		1-30-03				aL	
	(1-0)		3-5-03	hW			aW	
H: 1	1-0, A: 0-0, N:	0-0		aW			hW	
	hW		3-5-04	hW			hW	
1 - 0 -			1-29-05	hW	75-64	3-8-08	aL	54-57
	Schreiner			aW	60-40		aW	
	(10-0)			hW			hL	
Н:9	P-0, A: 0-0, N:	0-0		aL			aW	
	hW			hW			hW	
	hW			aL(OT)		21211		00 01
	hW			nW			Tarleton State	
2-2-93	hW	60-49	2-14-08	hW	71-59		(2-0)	
2-3-94	hW	74-49		hW		H: 1	-0, A: 0-0, N: 1-0)
	hW			aW			hW	
	hW		2-9-11	hW	 71-58		nW	
	hW		- · · ·			, , -,		0,00
	hW			Southwestern			TCU	
	hW			(7-0)			(0-3)	
			н.	4-0, A: 2-0, N: 1-0		H: O	-1, A: 0-2, N: 0-0)
	Seton Hall			nW	58-53		aL	
	(0-1)			aW			aL	
Н: С	0-1, A: 0-0, N:	0-0	12-6-82	hW	62-43		hL	
	hL			hW				0.00
	'''	0,00		aW			UT Martin	
	SMU			hW			(1-0)	
	(2-8)			hW		Н: О	-0, A: 0-0, N: 1-0)
H: 2	2-1, A: 0-6, N:	0-1					nW	
	aL					, , , , ,		
	hW (OT)							
	(0./	0. 00						

11-29-05 _____ aL ____ 44-56

	Texas			aL			aL	
	(0-3)		2-24-07	hW	61-43		hW	
	H: 0-1, A: 0-2, N: 0-0		2-2-08	hW	65-56	2-11-86	aL	66-69
2-8-83	hL	54-74		aW		12-8-86	hW	77-60
12-7-83	aL	45-90		hW			aW	
11-13-09 _	aL	60-71	2-18-09	aW	72-54	2-1-88	aL	62-84
			1-23-10	aL	48-52	3-1-88	hW	81-67
	Texas-Pan American		2-17-10	hW	58-37		hL	
	(16-6)		1-12-11	hW	69-44	2-27-89	aW	79-78
ı	H: 9-4, A: 7-2, N: 0-0		2-23-11	hW	93-62		aL	
11-29-82 _	hW	71-40				2-1-90	hL	64-60
1-10-86	hW	75-36	Texo	as A&M-Kingsvill	е	3-2-91	hL	58-73
1-28-86	hW	69-58		(7 -1)		1-25-92	aL	54-5
2-25-86	aL	48-64	H: 4	-1, A: 1-0, N: 2-	0	2-22-92	hL	45-6
I-21-87	aW	66-41	11-27-81	nW	82-69	1-16-93	hL	48-7
2-21-87	hW	72-36	1-30-82	nW	75-62	2-13-93	aL	43-9
2-24-90	hW	86-70	12-16-85	aW	<i>7</i> 1-38	1-8-94	hL	48-7
	aW			hW		2-5-94	aL	43-7
	aW	88-72	12-5-92	hW	73-46		hL	
	hW			hL		2-16-95	aL	44-7
	aL			hW			hL	
	hL		11-25-95	hW	59-56		aL	
	hW					1-25-97	hL	55-6
1-30-95	aW	 67-60	Texas	A&M Internation	nal		aL	
2-9-96	hL	 70-72		(1-0)			aW	
	hW		H: 1	-0, A: 0-0, N: 0-	0		aL	
	aW		11-14-08	hW	85-53		hW	
	hW						hW	
	aW		Т	exas Lutheran			aL	
1-14-99	hL	71-77		(4-1)			aW	
	hL		Н: 3	3-0, A: 1-1, N: 0-	0		hW	
	aW			hW			hW	
				aL			aW	
	Texas A&M			hW			aW	
	(4-9)			aW			hW	
	H: 2-4, A: 2-5, N: 0-0			hW			hL	
2-3-83	aW	67-57					hL	
-21-82	hL	51-60	Т	exas Southern		2-25-04	aW	71-4
	aL			(11-3)		2-12-05	hW	 71-6
	aL		H: 9)-1, A: 2-2, N: 0-	0	3-4-05	aL	58-61 (O
-5-84	hL	66-70	2-19-83	hL	73-80	2-18-06	hL	
-8-85	aW	 61-51	12-1-85	hW	84-57		hL	
-6-86	hW	 57-54	11-26-86	aW	 69-68		aL	
	hL		1-4-86	hW	 68-54	1-26-08	aW	81-6
	hL			hW			hL	
	hW			aW			aW	
	aL			aL		3-4-09	hW	80-7
2-1-01	aL	54-67	12-17-93	hW	76-63	1-27-10	hW	70-5
1-30-04	aL	48-74	1-2-95	hW	62-52		aW	
	nL		12-20-96	hW	65-60		aW	
				hW			hW	
Т	exas A&M-Commerce			hW				
	(2-0)		12-19-01	aL	39-47		Texas Tech	
	H: 1-0, A: 1-0, N: 0-0		11-23-04	aW	57-55		(0-11)	
	hW		12-12-05	hW	41-33	H:	0-3, A: 0-8, N	: 0-0
	aW						aL	
				Texas State			hL	
Tex	kas A&M-Corpus Chris	ti		(27-29)			aL	
- 3-2	(8-6)		H: 14-	15, A: 13-14, N:		12-8-87	aL	50-6
ı	H: 5-2, A: 3-4, N: 0-0			aW		12-17-88	aL	53-9
	hL	59-67	12-10-82	hL	53-55	12-20-89	hL	65-8
	aL			aW			hL	
	hL			hW			aL	
				hW			al	

11-29-84 _____hW _____ 66-59

11-14-03 _____ aL ____ 48-76

1-11-00									
12-11-0	11-10-06	aL	58-66	1-8-87	hW	67-43	2-8-89	hW	64-60
13-91				215-88	aL	67-75			64-66
Toxas Women's			_						
1-10, 04, 1-00, 10-10 1-10		Texas Woman's							
Ha 1-O, A: O-O, Ni 1-O 12893 hW 70-34 1135 ht 32-54 12892 hW 70-34 1135 ht 32-54 12893 hW 70-34 1135 ht 32-54 12893 hW 70-34 1135 ht 32-54 12893 hW 32-54 12803 hW 38-54 12804 12805 ht 32-55 ht							2-12-91		
12822 hW							12-17-92		
Tulane 1294 1294 1297	1 22 22								_
Tulone									
Tulene (2-1) At 1970 At 21, Nt 0-0 At 22, Nt 0-0 At	2-0-02	nvv	_ 36-40						
(2-1)									
H. D.O., At 2-J., Nr. D-O 13.187									
1-3187		• •					11-17-06	aL	_ 4/-80
21-09									
1221-07								_	
Tulsa (3-5) H. (3-1) H. (• •	
Tulsa	12-21-07	aL	_ 76-42						
1-2-9- H-2-3, As 1-2, Ns 0-0							12-20-07	nL	_ 59-84
H: 2-3, A: 1-2, N: 0-0		Tulsa							
123099		(3-5)		1-10-98	hL	51-58		Wayland Baptist	
112198		H: 2-3, A: 1-2, N: 0-0		2-14-98	aW	74-63		(0-1)	
11-21-98	12-30-96								
11-22.05	11-21-98	aW	69-63				11-30-90		64-73
11-22-05									
11-25.06								Weber State	
12-107	11-25-06	hL	57-61						
12-26-10									
128-02									73-45
123-02							11-25-07		_ / 0-43
Mark	12-20-10		_ 0/-0/					Wost Towns A P M	
1-10.04		HAID							
Hi 2-0, Ai 0-2, Ni 0-0								• •	
11488							1.00.00		/1/7
29.88	1 1 4 0 0								
11-25-05									
12-206									
1.23.07									
UC Irvine (1-1) 3-907	12-2-06	aL	_ 48-65						
1-1									
H: 1-0, A: 0-1, N: 0-0		UC Irvine							
12-20-97		(1-1)					2-15-86	hL	_ 56-59
12-20-97		H: 1-0, A: 0-1, N: 0-0				73-56			
11-26-99				2-21-08	aW	73-46		West Virginia	
11-26-99	12-20-97	hW	_ 54-48	3-14-08	nW	77-67		(1-0)	
UMKC				1-17-09	aL	59-76		H: 0-0, A: 0-0, N: 0-0	
UMKC (1-3) 3.14.09 nW 74.63 Wichita State (1-3) H: 1-1, A: 0-2, N: 0-0 2.13.10 at 71.78 (0-3) 2-10.88 at 62.79 3.9.10 nt 63.68 H: 0-1, A: 0-2, N: 0-0 1.29.90 hW 54.47 3.5.11 hW 77.53 11.30.03 ht 54.63 1.29.90 at 48.69 UTEP (16-7) H: 9-2, A: 6-5 N: 1-0 11.21.09 at 51.54 UNLV (1-3) H: 9-2, A: 6-5 N: 1-0 H: 9-2, A: 6-5 N: 1-0 H: 0-1, A: 1-2, N: 0-0 H: 0-1, A: 1-2, N: 0-0 11.28.81 nW 72.62 12.21.09 at 51.54 UNLV (1-3) H: 0-1, A: 1-2, N: 0-0 11.28.81 nW 72.62 12.24.88 aW 65.54 11-18.98 hL 65.60 211.84 hW 92.79 12.24.88 aW 62.57 12-21.06 aW 70.62 32.85 hW 78.52 H: 0-1, A: 0-1, N: 0-0 H: 0-1, A: 0-1, N: 0-0 UNIV (2-28) 28.86 aW 65.58 H: 0-1, A: 0-1, N: 0							11-18-05	n₩	57-54
1-16-10		UMKC							_
H: 1-1, A: 0-2, N: 0-0		(1-3)						Wichita State	
2-10-88		• •							
2-489	2-10-88							• •	
1-29-90	2-4-89	bl	57-61	2-2-11	al	55-56	12-2-02		
UNLV							11 30 03	dt	_ 5163
UNLV (1-3) H: 9-2, A: 6-5 N: 1-0 H: 0-1, A: 1-2, N: 0-0 11-18-98				0-0-11		77-55			
UNLV (1-3) H: 9-2, A: 6-5 N: 1-0 H: 0-1, A: 1-2, N: 0-0 11-18-98	2-12-70	dt	_ 40-07		LITED		11-21-07	ut	_ 31-34
H: 9-2, A: 6-5 N: 1-0 (1-0) H: 0-1, A: 1-2, N: 0-0 11-28-81		HAUN			_			Wissensin Creen Barr	
H: 0-1, A: 1-2, N: 0-0 11-18-98					, ,			•	
11-18-98									
11-20-00	11 10 00						10400		,,, ,,,,,,,,,,,,,,,,,,,,,,,,,,,,,,,,,
12-19-03 al 44-76 2-9-85 aW 79-69 Wyoming 12-21-06 aW 70-62 aW 70-62							1-24-88	avv	_ 62-5/
12-21-06									
2-8-86 aW 65-58 H: 0-1, A: 0-1, N: 0-0 UT Arlington (24-28) H: 16-9, A: 6-17, N: 2-2 1-4-82 hW 56-55 2-8-82 al 50-75 2-8-82 al 50-75									
UT Arlington 3-1-86 hW 99-65 1-12-89 aL 67-70 (24-28) 2-5-87 hW 72-53 1-13-90 hL 59-68 H: 16-9, A: 6-17, N: 2-2 2-28-87 aW 58-52 1-4-82 hW 76-55 76-55 2-8-82 al 50-75 2-21-88 aW 59-58	12-21-06	aW	_ 70-62					• •	
(24-28) 2-5-87 hW 72-53 1-13-90 hL 59-68 H: 16-9, A: 6-17, N: 2-2 2-28-87 aW 58-52 1-4-82 hW 56-55 2-6-88 hW 76-55 2-8-82 aL 50-75 2-21-88 aW 59-58									
H: 16-9, A: 6-17, N: 2-2 2-28-87 aW 58-52 1-4-82 hW 56-55 2-6-88 hW 76-55 2-8-82 aL 50-75 2-21-88 aW 59-58							1-12-89	aL	_ 67-70
1-4-82hW 56-55		· ·					1-13-90	hL	_ 59-68
2-8-82aL50-75									
1-4-83hW 56-30 1-6-89 aL 63-76									
	1-4-83	hW	_ 56-30	1-6-89	aL	63-76			





Monica Gibbs

On Nov. 21, 2010, Monica Gibbs became the first UTSA women's basketball player to have her jersey retired. The Stillwater, Okla., native helped guide the Roadrunners to a pair of 20-win seasons, including a school-record 24 wins in her senior campaign of 2008-09. She helped UTSA produce back-to-back Southland Conference Tournament Championships and NCAA Tournament appearances for the first time. In 2009, the Roadrunners became the first No. 15-seed in the history of the NCAA Women's Division I Tournament to push a No. 2-seed to overtime, eventually falling to Baylor 87-82.

She owns UTSA career records for assists (693), rebounds (990), games played (123) and games started (113) and the single-season record for assists (221/2008-09).

Gibbs is one of just six players in program history with 1,000 points and 500 rebounds and the only player to top 1,400 points and 900 rebounds.

In addition to her impact on the UTSA record books, Gibbs earned several Southland accolades. In 2006 she became the third player in program history to be named the league's Freshman of the Year after averaging 7.3 points, 7.1 rebounds and 4.9 assists per contest.

Gibbs was named second-team all-conference as a sophomore before finishing her career as a first teamer in 2008 and 2009. In addition, after leading UTSA to its first Southland Tournament crown in 2008, she was named the event's Most Valuable Player. Gibbs became the first player in league history to be named both the Player of the Year and Defensive Player of the Year in 2009 and helped lead the Roadrunners to their second straight tournament title.



All-Time Letterwinners

_1		All lille Lellel			
Player	Yrs	Garcia, Andrea	2005-09	Pavell, Cindy	1981-82
Aalbers, Kristel	1997-98	Garcia, Genny	1999-01	Pawlaczyk, Ryba	2007-09
Aguirre, Denise	1982-86	Gardner, Ashley	2010-P	Pepper, Tracey	1993-95
Alexander, Dawn	1994-95	Garza, Alma	1991-92	Prior, Victoria	2004-05
Allbright, Karen	1989-90	Gaskin, Karen	1988-90	Prose, Amber	2000-02
Alkek, Amy	1986-88	Geppert, Kirsten	1998-99	Rampley, Julie	2000-03
Altwein, Stephanie	1989-91	Gibbs, Monica	2005-09	Ramsey, Derrilene	1988-89
Anderson, Onika	2007-09	Gray, Robyn	1994-95	Ransom, Nicole	1988-90
Ansley, Kelsey	2009-11	Greer, Lyndsey	2001-05	Ray, Tanya	1994-95
Archambault, Annie	1991-94	Gregg, Amber	2007-11	Reed, Kim	2001-05
Baldwin, Lora	2001-02	Gregg, Jenn	1981-82	Rhodes, Stesha	1998-99
Bartlesmeyer, Amy	1995-96	Griffin, Vernitta	1986-87	Rhyner, Wendy	1989-90
Baurels, Trisha	1996-97	Groves, Debbye	1984-88	Riedel, Robin	1992-93
Blau, Lacy	2004-05	Guerra, Jessica	1992-93	Risien, J.J.	2003-05
Beene, Tiffany	1987-88	Haglund, Melissa	1987-88	Roberson, Soonja	1995-98
Bloom, Delores	2005-06	Hall, Rikki	2001-02	Roberts, Tameka	1997-98
Bogan, Tia	2004-08	Harsh, Kristen	1996-97	Robbins, Sherelia	1991-92
Boldt, Tisha	1986-91	Hausenfluke, Melinda	1990-94	Rogers, Tammy	1987-91
Boyland, Melissa	1988-89	Hegedus, Kristina	1995-96	Romagosa, Amy	1994-95
Brock, Sarah	1999-01	Hendrix, Nikki	2001-04	Ross, Philicia	1990-94
Brockman, Carmen	1989-92	Hoffman, Rhonda	1983-8 <i>7</i>	Rossi, Zeena	1988-89
Brown, Destiny	2005-06	Holliday, Dewella	2002-04	Salinas, Annie	2001-02
Brown, Kalinda	1990-91	Hollins, Ruby	1983-84	Sandefur, Katie	2002-06
Burks, Regan	2006-08	Holt, Marsha	1981-83	Schaffer, Stephanie	1995-97
Camacho, Tina	1981-86	Howard, Joyce	1996-98	Schmitt, Cheryl	1981-82
Cannon, Alice	1983-85	Hurd, Shadana	2000-01	Schlosser, Rachel	2008-09
Carlucci, Michelle	1992-94	Jackson, Tanisha	2002-03	Seale, Shelley	1981-83
Charlier, Nanette	1983-86	Johnson, Breezy	1995-97	Siler, Marci	1999-00
Churman, Renda	1997-01	Johnson, Danielle	1999-00	Singleton, Angel	1993-98
Coleman, Tiffany	2002-03	Johnson, Kameisha	2009-11	Smith, Erica	1988-90
Collins, Tijwana	2002-04	Jones, Donelle	1998-99	Smith, Lisa	1995-97
Cooper, Cori	2008-P	Jones, Judy	2009-P	Smith, Rosie	1997-99
Costanza, Lynn	1985-86	Jones, Stephanie	1992-94	Smith, Sonya	1985-87
Cottom, Valencia	2008-10	Kendrick, Sarah	2000-01	Smith, Tamara	1994-96
Coulter, Jody	1994-95	King, Ankara	1992-94	Spencer, Sabirah	1997-99
Crafts, Krystal	1992-93	King, Deanna	1987-89	Stark, Jordan	2007-09
Craddock, Latonia	1999-00	King, Denise	1990-91	Stimson, Sara	1990-91
Culpepper, Donna	1988-89	King, Keisha	1999-00	Stone, Theresa	1983-84
Dancy, Kisha	1994-96	Knighton, Maggie	1997-98	Swoboda, Summer	1996-98
Daniel, Ginger	1993-94	Kroen, Karen	1983-87	Swords, Stephanie	2003-05
Davis, Alysse	2008-11	Laing, Courtney	2006-08	Thomas, Kristen	1984-86
Davis, Terrie	2004-08	Layton, Beth	2002-03	Thompson, Felicia	1981-85
DeMarte, Chelsea	2000-01	Lewis, Sharon	1987-88	Thorman, Lyndi	2010-P
Dewey, Carla	1995-96	Lloyd, Kelly	1989-90	Tilghman, Tammie	1988-89
Dorsey, Katrina	1999-02	Luke, Joyce	1992-95	Tucker, Katina	1993-94
Dube, Becky	1982-83	Lum, Allison	1985-87	Van Auken, Celeste	1984-87
Duncan, Kim	1983-85	Maddox, Jacque	2000-03	Vanderbilt, Jene	1998-02
Dunmyer, Brooke	1994-95	Malone, Jermini	2009-P	Vaughn, Candice	1997-98
Dunson, Nicole	2004-06	Martin, Cierra	2008-10	Vogts, Karen	1982-83
Eitner, Stacey	1982-83	Martin, Michelle	1989-93	Walker, Chekesha	1999-00
Elsasser, Erin	1995-96	Martinovich, Margaret	1981-85	Watkins, Latoyia	1996-97
Emory, Mantha	1993-95	Matthews, Portia	1990-91	Watson, D'Ann	1991-92
Evenello, Suzette	1986-88	Maxwell, Kim	1981-84	Waturuocha, Ijeoma	2010-P
Ewalefo, Vivian	2005-07	McCrory, Marlees	1999-01	Wells, Valerie	1982-84
Ferguson, Lisa	1989-90	McKay, Kara	2005-08	Westfall, Toni	1996-97
Fitzgerald, Kate	2000-02	McReynolds, Linda	1981-83	Williams, LaQuitta	1992-93
Follis, Amber	1996-99	Mingee, Lacy	2001-06	Williams, Starlite	1983-87
Forcier, Corrie	2009-11	Nance, Laura	1991-92	Williams, Tiffany	1990-94
Forestier, Denise	1990-92	Nelson, Sherika	1995-97	Wilson, Keelah	1998-00
Foster, Amanda	2007-08	Nickel, Shelly	1996-97	Wilson, Sharon	1985-89
Foster, Niki	2000-02	Northern, Latifa	1998-02	Wright, Whitney	2009-P
Fox, Farren	2005-06	Nwanguma, Shantel	2008-10	Yarborough, Lynette	1985-86
Franklin, Ashleigh	2009-11	Owens, Carol	1987-88	York, Whitney	2007-P
Freeman, Lynsey	2006-07	Oliveira, Ana	2003-07	Ziegler, Holly	2001-05
Frisce, Katherine	1990-91	Park, Nichelle	2005-06	39.5., ,	_00.00
Fritz, Denise	1983-85	Parks, Richelle	2004-05		
· · · · · · · · · · · · · · · · · · ·	0000	OOOO OOOO C		I .	

2011-12 Schedule

DATE	OPPONENT	LOCATION	Тіме
Nov. 5	McMurry!	San Antonio	2 p.m.
Nov. 11	Missouri	San Antonio	6 p.m.
Nov. 14	at TCU	Ft. Worth, Texas	6 p.m.
Nov. 18	FIU	San Antonio	7 p.m.
Nov. 22	at UNLV	Las Vegas, Nev.	7 p.m.
Nov. 25	Detroit vs. Utah \$	San Antonio	5 p.m.
Nov. 25	South Alabama \$	San Antonio	7 p.m. ^
Nov. 26	South Alabama vs. Utah \$	San Antonio	3 p.m.
Nov. 26	Detroit \$	San Antonio	5 p.m. ^
Nov. 30	at Southern Cal	Los Angeles, Calif.	9 p.m.
Dec. 4	Houston	San Antonio	2 p.m.
Dec. 9	Wichita State	San Antonio	7 p.m.
Dec. 20	Texas-Pan American vs. Colorado %	San Antonio	5 p.m.
Dec. 20	Creighton %	San Antonio	7 p.m. ^
Dec. 21	Creighton vs. Colorado %	San Antonio	5 p.m.
Dec. 21	Texas-Pan American %	San Antonio	7 p.m. ^
Dec. 28	at SMU	Dallas, Texas	7 p.m.
Dec. 30	Rice	San Antonio	7 p.m.
Jan. 7	Sam Houston State *	San Antonio	2 p.m.
Jan. 11	at Texas A&M-Corpus Christi *	Corpus Christi, Texas	7 p.m.
Jan. 14	Stephen F. Austin *	San Antonio	2 p.m.
Jan. 18	at Northwestern State *	Natichitoches, La.	7 p.m.
Jan. 21	Texas State *	San Antonio	2 p.m.
Jan. 28	at Sam Houston State *	Huntsville, Texas	2 p.m.
Feb. 1	at UT Arlington *	Arlington, Texas	6 p.m.
Feb. 4	Lamar *	San Antonio	2 p.m.
Feb. 8	at Southeastern La. *	Hammond, La.	7 p.m.
Feb. 11	at Stephen F. Austin *	Nacogdoches, Texas	6 p.m.
Feb. 15	McNeese State *	San Antonio	7 p.m.
Feb. 18	at Nicholls *	Thibodaux, La.	3:30 p.m.
Feb. 22	Texas A&M-Corpus Christi *	San Antonio	7 p.m.
Feb. 25	at Texas State *	San Marcos, Texas	2 p.m.
Feb. 29	Central Arkansas *	San Antonio	7 p.m.
March 3	UT Arlington *	San Antonio	4 p.m.
March 6-9	Southland Conference Tournament	Katy, Texas	TBA
	Nov. 5 Nov. 11 Nov. 14 Nov. 18 Nov. 22 Nov. 25 Nov. 26 Nov. 26 Nov. 30 Dec. 4 Dec. 9 Dec. 20 Dec. 21 Dec. 21 Dec. 21 Dec. 21 Dec. 21 Dec. 30 Jan. 7 Jan. 11 Jan. 14 Jan. 18 Jan. 18 Jan. 21 Jan. 28 Feb. 1 Feb. 4 Feb. 8 Feb. 1 Feb. 15 Feb. 18 Feb. 25 Feb. 25 Feb. 29 March 3	Nov. 11 Missouri Nov. 14 at TCU Nov. 18 FIU Nov. 22 at UNIV Nov. 25 Detroit vs. Utah \$ Nov. 25 South Alabama \$ Nov. 26 Detroit \$ Nov. 30 at Southern Cal Dec. 4 Houston Dec. 9 Wichita State Dec. 20 Creighton % Dec. 21 Creighton vs. Colorado % Dec. 21 Texas-Pan American % Dec. 28 at SMU Dec. 30 Rice Jan. 7 Sam Houston State * Jan. 11 at Texas A&M-Corpus Christi * Jan. 18 at Northwestern State * Jan. 28 at Sam Houston State * Feb. 1 at UT Arlington * Feb. 4 Lamar * Feb. 1 at Stephen F. Austin * Feb. 15 McNeese State * Feb. 16 At Noresee State * Feb. 20 Texas A&M-Corpus Christi * Feb. 20 Texas State * Feb. 21 Texas State * Feb. 22 Texas A&M-Corpus Christi * Feb. 25 at Texas State * Feb. 26 Texas A&M-Corpus Christi * Feb. 27 Texas State * Feb. 28 Texas A&M-Corpus Christi * Feb. 19 Texas State * Feb. 10 Texas State * Feb. 11 Texas State * Feb. 12 Texas State * Feb. 13 Texas State * Feb. 14 Texas State * Feb. 15 Texas State * Feb. 16 Texas State * Feb. 17 Texas State * Feb. 18 Texas State * Feb. 29 Central Arkansas * Feb. 29 Central Arkansas *	Nov. 5 McMurry ! San Antonio Nov. 14 at TCU Ft. Worth, Texas Nov. 18 FIU San Antonio Nov. 22 at UNIV Las Vegas, Nev. Nov. 25 Detroit vs. Utah \$ San Antonio Nov. 25 South Alabama \$ San Antonio Nov. 26 Detroit \$ San Antonio Nov. 30 at Southern Cal Los Angeles, Calif. Dec. 4 Houston San Antonio Dec. 9 Wichita State San Antonio Dec. 1 Texas-Pan American vs. Colorado % San Antonio Dec. 21 Creighton vs. Colorado % San Antonio Dec. 21 Texas-Pan American % San Antonio Dec. 23 Rice San Antonio Dec. 30 Rice

All times Central and subject to change • Home games in **bold** played at UTSA Convocation Center

^ Will tip 30 minutes following conclusion of preceding game
! exhibition game • \$ UTSA Thanksgiving Classic • % UTSA Holiday Classic

* Southland Conference game

