# 2012 UTSA FOOTBALL



MEDIA SUPPLEMENT

# TABLE OF CONTENTS

MEDIA INFORMATION	
Quick Facts	2
Schedule	2
Timeline	3
Future Schedules	
Athletics Communications Staff	
Media Policy	4-5
Alamodome Directions/Parking	
Local Media Directory	7
Roadrunners Sports Network	
Opponents Quick Facts	
Season Outlook	
Starters Breakdown	12
Pronunciation Guide	
Depth Chart	
Numerical Roster	
Alphabetical Roster	
Western Athletic Conference	
STAFF	
Larry Coker	20-22

Larry Coker	20-22
Kevin Brown	23
Perry Eliano	
Polo Gutierrez	
Tony Jeffery	26
Nathaniel Jones	
Jim Marshall	
Neal Neathery	
Charlie Reeve	
Eric Roark	
Jeff Bowen	
Matthew Kraft	32
Benny Morrison	32



33 33
33 33
33
34
34
34
34
35
35
35
36
36
36
37
38
40-61

Player Bios	 40-61
Roster Breakdown	 62

# **2011 SEASON REVIEW**

Schedule/Results	64
Team Statistics	64
Record Breakdown	64
UTSA Game-by-Game Statistics	65
Opponent Game-by-Game Statistics	
Individual Statistics	67-68
Starters Summary	68
Defensive Statistics	69
Team Captains	69
Game Capsules	70-74

# RECORD BOOK

Team Single-Season Records	76
Individual Season-Season/Career Records	 77
Team Single-Game Records	 78
Individual Single-Game Records	79
Opponent Single-Game Records	80
Alamodome Single-Game Records	81
Miscellaneous Records	82
NCAA Records	83
All-Time Letterwinners	83

# **CREDITS**

The 2012 UTSA Football Media Supplement is a production of the UTSA Athletics Communications Office. The supplement was designed, written and edited by Assistant AD/Athletics Communications Kyle Stephens and Associate Athletics Communications Director Brian Hernandez with assistance from Assistant Athletics Communications Directors Tony Baldwin and Jordan Korphage. Photos provided by Alamodome, Jeff Huehn, Mark McClendon, Steve Moakley and the University of Miami.



# 2012 UTSA QUICK FACTS

General Information
Name The University of Texas at San Antonio
Nickname Roadrunners
Colors Navy Blue (289), Orange (1665) and White
Founded 1969 Enrollment 30,968 (26,268 undergraduate)
President Dr. Ricardo Romo (Texas '67)
Athletic Director Lynn Hickey (Ouachita Baptist '73)
Athletics Department Phone(210) 458-4161
Ticket Office Phone(210) 458-8872
Affiliation NCAA Division I - FBS (transition)
Conference Western Athletic
Stadium (Capacity) Alamodome (65,000)
Playing Surface Field Turf
Press Box Phone(210) 704-6200
Couching Staff
Coaching Staff  Hand Coach
Head CoachLarry Coker (Northeastern State '70)
Career Record (Years)64-21/.753 (7)
Record at UTSA (Years)4-6/.400 (1)
Assistant Coaches
Kevin Brown (offensive coordinator/quarterbacks)
Perry Eliano (special teams coordinator/safeties)
Polo Gutierrez (running backs)
Tony Jeffery (receivers)
Nathaniel Jones (cornerbacks)
Jim Marshall (offensive linemen)
Neal Neathery (detensive coordinator/linebackers)
Neal Neathery (defensive coordinator/linebackers)  Charlie Reeve (tight ends)
Charlie Reeve (tight ends)
Charlie Reeve (tight ends) Eric Roark (defensive linemen)
Charlie Reeve (tight ends) Eric Roark (defensive linemen) Graduate Assistant Coaches Jeff Bowen (offense)
Charlie Reeve (tight ends) Eric Roark (defensive linemen) Graduate Assistant Coaches Jeff Bowen (offense) Matthew Kraft (defense), Benny Morrison (defense)
Charlie Reeve (tight ends)  Eric Roark (defensive linemen)  Graduate Assistant Coaches Jeff Bowen (offense)  Matthew Kraft (defense), Benny Morrison (defense)  Strength & Conditioning Coach Charlie Dudley
Charlie Reeve (tight ends)  Eric Roark (defensive linemen)  Graduate Assistant Coaches Jeff Bowen (offense)  Matthew Kraft (defense), Benny Morrison (defense)  Strength & Conditioning Coach Charlie Dudley  Director of Operations Shane Elder
Charlie Reeve (tight ends)  Eric Roark (defensive linemen)  Graduate Assistant Coaches Jeff Bowen (offense)  Matthew Kraft (defense), Benny Morrison (defense)  Strength & Conditioning Coach Charlie Dudley  Director of Operations Shane Elder  Operations Coordinator Adam Cain
Charlie Reeve (tight ends)  Eric Roark (defensive linemen)  Graduate Assistant Coaches Jeff Bowen (offense)  Matthew Kraft (defense), Benny Morrison (defense)  Strength & Conditioning Coach Charlie Dudley  Director of Operations Shane Elder  Operations Coordinator Adam Cain  Video Coordinator Brad Sternberg
Charlie Reeve (tight ends)  Eric Roark (defensive linemen)  Graduate Assistant Coaches Jeff Bowen (offense)  Matthew Kraft (defense), Benny Morrison (defense)  Strength & Conditioning Coach Charlie Dudley  Director of Operations Shane Elder  Operations Coordinator Adam Cain  Video Coordinator Brad Sternberg  Equipment Manager Mike Villa
Charlie Reeve (tight ends)  Eric Roark (defensive linemen)  Graduate Assistant Coaches Jeff Bowen (offense)  Matthew Kraft (defense), Benny Morrison (defense)  Strength & Conditioning Coach Charlie Dudley  Director of Operations Shane Elder  Operations Coordinator Adam Cain  Video Coordinator Brad Sternberg  Equipment Manager Mike Villa  Associate AD/Athletic Medicine Jerry Greeson
Charlie Reeve (tight ends)  Eric Roark (defensive linemen)  Graduate Assistant Coaches Jeff Bowen (offense)  Matthew Kraft (defense), Benny Morrison (defense)  Strength & Conditioning Coach Charlie Dudley  Director of Operations Shane Elder  Operations Coordinator Adam Cain  Video Coordinator Brad Sternberg  Equipment Manager Mike Villa  Associate AD/Athletic Medicine Jerry Greeson  Administrative Associate Lara Goldmann
Charlie Reeve (tight ends)  Eric Roark (defensive linemen)  Graduate Assistant Coaches Jeff Bowen (offense)  Matthew Kraft (defense), Benny Morrison (defense)  Strength & Conditioning Coach Charlie Dudley  Director of Operations Shane Elder  Operations Coordinator Adam Cain  Video Coordinator Brad Sternberg  Equipment Manager Mike Villa  Associate AD/Athletic Medicine Jerry Greeson
Charlie Reeve (tight ends)  Eric Roark (defensive linemen)  Graduate Assistant Coaches Jeff Bowen (offense)  Matthew Kraft (defense), Benny Morrison (defense)  Strength & Conditioning Coach Charlie Dudley  Director of Operations Shane Elder  Operations Coordinator Adam Cain  Video Coordinator Brad Sternberg  Equipment Manager Mike Villa  Associate AD/Athletic Medicine Jerry Greeson  Administrative Associate Lara Goldmann  Football Office Phone (210) 458-5011
Charlie Reeve (tight ends)  Eric Roark (defensive linemen)  Graduate Assistant Coaches Jeff Bowen (offense)  Matthew Kraft (defense), Benny Morrison (defense)  Strength & Conditioning Coach Charlie Dudley  Director of Operations Shane Elder  Operations Coordinator Adam Cain  Video Coordinator Brad Sternberg  Equipment Manager Mike Villa  Associate AD/Athletic Medicine Jerry Greeson  Administrative Associate Lara Goldmann  Football Office Phone (210) 458-5011  Team Information
Charlie Reeve (tight ends)  Eric Roark (defensive linemen)  Graduate Assistant Coaches Jeff Bowen (offense)  Matthew Kraft (defense), Benny Morrison (defense)  Strength & Conditioning Coach Charlie Dudley  Director of Operations Shane Elder  Operations Coordinator Adam Cain  Video Coordinator Brad Sternberg  Equipment Manager Mike Villa  Associate AD/Athletic Medicine Jerry Greeson  Administrative Associate Lara Goldmann  Football Office Phone (210) 458-5011  Team Information  2011 Record 4-6/.400
Charlie Reeve (tight ends)  Eric Roark (defensive linemen)  Graduate Assistant Coaches Jeff Bowen (offense)  Matthew Kraft (defense), Benny Morrison (defense)  Strength & Conditioning Coach Charlie Dudley  Director of Operations Shane Elder  Operations Coordinator Adam Cain  Video Coordinator Brad Sternberg  Equipment Manager Mike Villa  Associate AD/Athletic Medicine Jerry Greeson  Administrative Associate Lara Goldmann  Football Office Phone (210) 458-5011  Team Information  2011 Record 4-6/.400  2011 Conference Record n/a (played as an FCS Independent)
Charlie Reeve (tight ends) Eric Roark (defensive linemen) Graduate Assistant Coaches Jeff Bowen (offense) Matthew Kraft (defense), Benny Morrison (defense) Strength & Conditioning Coach Charlie Dudley Director of Operations Shane Elder Operations Coordinator Adam Cain Video Coordinator Brad Sternberg Equipment Manager Mike Villa Associate AD/Athletic Medicine Jerry Greeson Administrative Associate Lara Goldmann Football Office Phone (210) 458-5011  Team Information 2011 Record 4-6/.400 2011 Conference Record n/a (played as an FCS Independent) Letterwinners Returning/Lost 46/16
Charlie Reeve (tight ends)  Eric Roark (defensive linemen)  Graduate Assistant Coaches Jeff Bowen (offense)  Matthew Kraft (defense), Benny Morrison (defense)  Strength & Conditioning Coach Charlie Dudley  Director of Operations Shane Elder  Operations Coordinator Adam Cain  Video Coordinator Brad Sternberg  Equipment Manager Mike Villa  Associate AD/Athletic Medicine Jerry Greeson  Administrative Associate Lara Goldmann  Football Office Phone (210) 458-5011   Team Information  2011 Record 4-6/.400  2011 Conference Record n/a (played as an FCS Independent)  Letterwinners Returning/Lost 46/16  Starters Returning (O/D/ST) 21 (10/9/2)
Charlie Reeve (tight ends) Eric Roark (defensive linemen) Graduate Assistant Coaches Jeff Bowen (offense) Matthew Kraft (defense), Benny Morrison (defense) Strength & Conditioning Coach Charlie Dudley Director of Operations Shane Elder Operations Coordinator Adam Cain Video Coordinator Brad Sternberg Equipment Manager Mike Villa Associate AD/Athletic Medicine Jerry Greeson Administrative Associate Lara Goldmann Football Office Phone (210) 458-5011  Team Information  2011 Record 4-6/.400 2011 Conference Record n/a (played as an FCS Independent) Letterwinners Returning/Lost 46/16 Starters Returning (O/D/ST) 21 (10/9/2) Starters Lost (O/D/ST) 21 (10/9/2)
Charlie Reeve (tight ends)  Eric Roark (defensive linemen)  Graduate Assistant Coaches Jeff Bowen (offense)  Matthew Kraft (defense), Benny Morrison (defense)  Strength & Conditioning Coach Charlie Dudley  Director of Operations Shane Elder  Operations Coordinator Adam Cain  Video Coordinator Brad Sternberg  Equipment Manager Mike Villa  Associate AD/Athletic Medicine Jerry Greeson  Administrative Associate Lara Goldmann  Football Office Phone (210) 458-5011   Team Information  2011 Record 4-6/.400  2011 Conference Record n/a (played as an FCS Independent)  Letterwinners Returning/Lost 46/16  Starters Returning (O/D/ST) 21 (10/9/2)

# **Program History**

First Year	2011
All-Time Record	4-6/.400
All-Time Conference Record	Joining WAC in 2012

Athletics Communications	
Assistant AD (coaches contact)	Kyle Stephens
Email	_ kyle.stephens@utsa.edu
Office Phone	(210) 458-4551
Cell Phone	(210) 887-3636
Associate Director (players contact)	Brian Hernandez
Emailbric	an.hernandez 1 @utsa.edu
Office Phone	(210) 458-4907
Cell Phone	(210) 269-7110
Assistant DirectorsTony Bo	aldwin, Jordan Korphage
Mailing Address _ One UTSA Circle	, San Antonio, TX 78249
Fax	(210) 458-4569
Website	goUTSA.com



# 2012 Schedule

<u>Date</u>	Opponent	Time (CT)
Sept. 1	at South Alabama (ESPN3)	1 p.m.
Sept. 8	Texas A&M-Commerce	1 p.m.
Sept. 15 _	at Georgia State	5 p.m.
Sept. 22 _	Northwestern Oklahoma State	1 p.m.
Sept. 29 _	at New Mexico State ^ (KCWX-2) _	7 p.m.
Oct. 13	at Rice (FCS)	2:30 p.m.
Oct. 20	San Jose State ^ (ESPN3)	1 p.m.
Oct. 27	Utah State ^ (ESPN3)	1 p.m.
Nov. 3	at Louisiana Tech ^ (ERT)	3 p.m.
Nov. 10	McNeese State	4 p.m.
Nov. 17 _	at Idaho ^	4 p.m.
Nov. 24_	Texas State ^	1 p.m.

tentative and subject to change • home games in **bold**• Western Athletic Conference game
KCWX-2 — shown locally in San Antonio
FCS — FOX College Sports • ERT — ESPN Regional Television



# **UTSA FOOTBALL TIMELINE**

# Dec. 18, 2008

The University of Texas System Board of Regents approved UTSA's Athletics Initiative Business Plan, which granted permission to add a football program.

### March 6, 2009

Larry Coker introduced as head football coach.

# Feb. 3, 2010

First recruiting class signed.

# Sept. 8, 2010

First practice held at Dub Farris Stadium.

# Nov. 11, 2010

UTSA received and accepted an invitation to join the Western Athletic Conference beginning on July 1, 2012.

# April 9, 2011

Inaugural UTSA Football Fiesta Spring Game held at the Alamodome.

### Aug. 5, 2011

UTSA players reported for first fall camp.

# Sept. 3, 2011

UTSA defeated Northeastern State, 31-3, in front of an NCAA startup program inaugural-game record 56,743 fans at the Alamodome.

# Fall 2011

UTSA posted a 4-6 record and established an NCAA startup program record average home attendance of 35,521 as a Football Championship Subdivision (FCS) independent.

# May 4, 2012

UTSA received and accepted an invitation to join Conference USA beginning on July 1, 2013.

#### Fall 2012

UTSA will play 12 games against FCS and Football Bowl Subdivision (FBS) opponents, including a full WAC schedule of six contests. The Roadrunners will not count as an FBS opponent toward FBS eligibility.

#### Fall 2013

The Roadrunners will play 12 games against FBS opponents, including a full Conference USA schedule. UTSA must meet all FBS requirements and will count as an FBS opponent toward FBS eligibility.

### Fall 2014

UTSA will play its first season as a full-fledged member of the FBS and will be eligible for a bowl game.

# **FUTURE SCHEDULES**

# 2013

<u>2013</u>			
at New Mexico	Albuquerque, N.M.		
Oklahoma State	San Antonio, Texas		
at Arizona	Tucson, Ariz.		
Houston	San Antonio, Texas		
<u>2014</u>			
at Houston	Houston, Texas		
Arizona	San Antonio, Texas		
_ at Oklahoma State	Stillwater, Okla.		
at Kansas State	Manhattan, Kan.		
New Mexico	San Antonio, Texas		
<u>2015</u>			
_ at Arizona	Tucson, Ariz.		
Kansas State	San Antonio, Texas		
_ at Oklahoma State	Stillwater, Okla.		
Colorado State	San Antonio, Texas		
Arizona State	San Antonio, Texas		
_ at Colorado State	Fort Collins, Colo.		
•			
_ at Colorado State	Fort Collins, Colo.		
2012			
	·		
Baylor	San Antonio, Texas		
_ at Kansas State			
_ at Kansas State			
	at New Mexico Oklahoma State at Arizona Houston  2014 at Houston Arizona at Oklahoma State at Kansas State New Mexico  2015 at Arizona Kansas State at Oklahoma State at Oklahoma State 2016 Arizona State		

schedule is tentative and subject to change home games in bold and played at Alamodome

Sept. 7 at Baylor

Waco, Texas



# ATHLETICS COMMUNICATIONS



Kyle Stephens
Assistant Athletics Director/
Athletics Communications
Primary Football Contact (Coaches)
p: (210) 458-4551
e: kyle.stephens@utsa.edu



Associate Athletics
Communications Director
Secondary Football Contact (Players)
p: (210) 458-4907
e: brian.hernandez1@utsa.edu

Office Fax: (210) 458-4569 Website: goUTSA.com

UTSA Shipping Address:
UTSA Athletics Communications
One UTSA Circle
San Antonio, TX 78249-0691

Alamodome Shipping Address: Alamodome (Attn: Kyle Stephens) 100 Montana Street San Antonio, TX 78202



Tony Baldwin
Assistant Athletics
Communications Director
p: (210) 458-6460
e: anthony.baldwin@utsa.edu



Jordan Korphage
Assistant Athletics
Communications Director
p: (210) 458-4930
e: jordan.korphage@utsa.edu

FOLLOW UTSA ON SOCIAL MEDIA

<u>UTSA Athletics</u> facebook.com/UTSAAthletics twitter.com/UTSAAthletics youtube.com/UTSAsid

<u>UTSA Football</u> facebook.com/UTSAFTBL twitter.com/UTSAFTBL

# **UTSA MEDIA POLICY**

### MEDIA COVERAGE

The UTSA Athletics Communications Office assists members of the media with their coverage of all 17 Roadrunners sports by coordinating interviews and providing feature ideas, notes, statistics and any other information needed. Media members may check the athletics department's website — goUTSA.com — for the latest information on all UTSA sports.

### FOOTBALL SEASON CREDENTIALS

Season credentials for UTSA home games must be requested by emailing Associate Athletics Communications Director Brian Hernandez (brian.hernandez1@utsa.edu). Only media covering the Roadrunners on a consistent basis and on assignment will be considered for season credentials. A lost season credential will result in credentials being issued on a game-by-game basis, as available. The deadline for requesting season credentials for the 2012 season is Friday, Aug. 24.

### FOOTBALL SINGLE-GAME CREDENTIALS

Credentials for individual home games should be requested by 5 p.m. Wednesday of the respective week and emailed to Associate Athletics Communications Director Brian Hernandez (brian.hernandez1@utsa.edu). Credentials only will be granted to media on assignment. For UTSA road games, please contact Assistant AD for Communications Kyle Stephens (kyle.stephens@utsa.edu) for more information and deadlines.

#### Non-Football Credentials

Media wishing to apply for credentials to cover other UTSA home events should send a request to the Athletics Communications Director for the sport they wish to cover at least 24 hours prior to the event. These credentials WILL NOT allow access to cover UTSA home football games.

#### CREDENTIAL PICK-UP

Credentials can be mailed upon request or picked up in person with proper identification

at the Athletics Communications Office, which is located at 5710 West Hausman Road, Suite 101 in the University Heights Tech Center. For home football games, media that has not yet received credentials may pick those up beginning three hours prior to kickoff at the Alamodome Media Entrance (east 50-yard line).

#### FOOTBALL GAME DAY PARKING

Media may park in Lot A (south of Alamodome/northwest corner of IH-10 & Cesar E. Chavez Boulevard interchange) with a UTSA Football Game Day Parking Pass only. Requests must be made to Assistant AD for Communications Kyle Stephens and/or Associate Athletics Communications Director Brian Hernandez at least one week in advance. Passes are issued on a singlegame basis only and there are limited quantities per game. There are no season parking passes for UTSA football games. Satellite trucks may park in Lot A for a fee and must reserve spaces by contacting Jason

Bippert of the Alamodome at jbippert@ alamodome.com or (210) 207-3629.

#### NON-GAME DAY MEDIA PARKING

Media needing to drive onto UTSA's Main Campus for interviews may request a visitor parking permit by contacting the UTSA Athletics Communications Director for the sport they are covering at least 24 hours in advance of arrival. Free parking is available for football practice media availability at Dub Farris Stadium.

#### ALAMODOME ACCESS

All media members must enter the Alamodome through the media entrance located on the east 50-yard line. The entrance and all press work areas will open three hours prior to kickoff. No media members will be allowed to enter the Alamodome through the South Loading Dock. A UTSA-issued credential or game ticket is required for entrance to all home football games.

#### PRESS BOX SERVICES

The Alamodome press box, located on Level 3 of the east side of the facility, will open three hours prior to kickoff for all home football games. A UTSA-issued credential is required for entrance to the press box. The media meal will be served approximately two hours prior to kickoff. Game notes, flip cards, game programs, official stats, notes and quotes will be provided. Wireless Internet access is complimentary for working media members upon registration at the media entrance. Media members who wish to order a dedicated Internet connection or telephone line must contact Jason Bippert of the Alamodome at jbippert@alamodome. com or (210) 207-3629. Seats will be assigned according to UTSA's credential criteria.

#### LIVE STATISTICS

UTSA will provide live statistics online at goUTSA.com for all home events and real-time statistics to credentialed media through a private URL that will be provided on football game days.

#### PHOTOGRAPHERS/VIDEOGRAPHERS

Photographers and videographers on assignment are welcome to shoot all UTSA home events with proper credentials requested through the Athletics Communications Office. For sideline access at home football games, photographers and videographers will be required to check in for a photo vest. A work room is located in Meeting Room A near the northeast tunnel to the field, and it will be equipped with complimentary wireless Internet access, flip cards, game programs and refreshments. Photographers who wish to order a dedicated Internet

connection must contact Jason Bippert of the Alamodome at <a href="mailto:jbippert@alamodome.com">jbippert@alamodome.com</a> or (210) 207-3629. Photographers and videographers will not have a reserved seat in the Alamodome press box. Upper photo and video area requests should be made in the press box at least two hours prior to

#### POSTGAME INTERVIEW ROOMS

kickoff.

Postgame interview rooms for all home football games are located on the east side of the Alamodome across from the visiting team locker room on Level 1. UTSA will hold a postgame press conference for head coach Larry Coker and selected players after a 10-minute cooling off period. Additional requested coaches and players will be made available in the UTSA interview room following the press conference. The UTSA locker room is closed and there will be no interviews conducted on the field except for the television network that is broadcasting the game. The visiting team interview room is located immediately adjacent to the UTSA interview room. All requests should be made with the visiting team's SID. UTSA will provide escorts for media to the sidelines with six minutes remaining in the fourth quarter and to the postgame interview rooms.

#### INTERVIEW POLICY

All interviews with UTSA student-athletes and coaches must be arranged at least 24 hours in advance by contacting the Athletics Communications Office. Telephone interviews are available to the media on a "call-back" basis ONLY and at a time that is convenient for the interviewee. Contact information (i.e., cell phone numbers) for student-athletes and coaches <u>WILL NOT</u> be provided to the media.

# FOOTBALL MEDIA AVAILABILITY

During the season, UTSA football coaches and student-athletes will be available during a Monday Media Roundtable session and post-practice on Tuesdays and Wednesdays. All requests should be made at least 24 hours in advance, or preferably by noon on Sunday of game weeks, to help expedite the process.

#### MONDAY FOOTBALL MEDIA ROUNDTABLE

UTSA will host a media roundtable session each Monday of a game week on the Main Campus. Head coach Larry Coker will be available from 9:30-10 a.m., while requested student-athletes will be available from 10-11 a.m. Contact Assistant AD for Communications Kyle Stephens for more details and parking instructions.

# WAC HEAD COACHES TELECONFERENCE



The Western Athletic Conference (WAC) will conduct individual teleconferences with each head coach on Mondays beginning at 11:30 a.m. (Central time) during the 2012 season. Media members wishing to dial into the conference call should contact the Dave Chaffin at the WAC Office via phone (303/962-4212) or email (dchaffin@wac.org) for call-in instructions. A replay will be made available online at wacsports.com. Coaches will appear in the following order:

11:30 a.m. — Dave Chaffin, WAC

11:32 a.m. — Mike MacIntyre, San Jose St.

11:39 a.m. — Larry Coker, UTSA

11:46 a.m. — Dennis Franchione, Texas St.

11:53 a.m. — Sonny Dykes, Louisiana Tech

12:00~p.m. — DeWayne Walker, New Mexico St.

12:07 p.m. — Gary Andersen, Utah St.

12:14 p.m. — Robb Akey, Idaho

#### PRACTICE POLICIES

UTSA football practices will be held at Dub Farris Stadium (unless otherwise noted), which is located southeast of the Loop 1604 and Hausman Road interchange. Practices are closed, but the first 30 minutes of selected practices are open to members of accredited media outlets with a UTSA-issued credential. Media planning to shoot this portion of practice should contact Assistant AD for Communications Kyle Stephens and/or Associate Athletics Communications Director Brian Hernandez to confirm arrangements and practice times. Requested coaches and student-athletes will be available to the media post-practice on Tuesdays (offense) and Wednesdays (defense) during the season and selected practices during fall and spring camps. Questions pertaining to practice schedules and specific media information regarding coverage for all other sports may be directed to Assistant AD for Communications Kyle Stephens and/or Associate Athletics Communications Director Brian Hernandez

# collegepressbox.com

collegepressbox.com is the official media website for Division I football. Access and download weekly game notes, quotes, statistics, media guides, headshots, logos and more for the conference and each of its member schools. Login information will be distributed to accredited media or you can apply for a password by sending an e-mail to password@collegepressbox.com.



# ALAMODOME



# **Driving Directions**

# **Physical Address:**

Alámodome 100 Montana St. San Antonio, Texas 78202

Media may park in Lot A (see map above) with a valid pass issued by the UTSA Athletics Communications Office. These are limited and will be issued according to UTSA's credential criteria. To enter Lot A on game days, please use the entrance located off the IH-37 Frontage Road.

Satellite truck parking also is located in Lot A, but must be arranged in advance by contacting Jason Bippert at (210) 207-3629.

For additional parking and transportation options, please visit utsa.edu/gameday and click on the Parking & Transportation tab.

The Media Entrance is located on the east side of the Alamodome facing the railroad tracks.

#### From Northeast/Austin

- Take IH-35 south
- Exit IH-37/U.S. 281 south to Corpus Christi
- Exit Boulevard and turn left at light

# From North/Airport

- Take U.S. 281 south
- Exit Cesar E. Chavez Boulevard and turn left at light

#### From East/Houston

- Take IH-10 west
- Exit IH-37/U.S. 281 north to Johnson City
- Exit Cesar E. Chavez Boulevard and turn right at light

#### From Northwest/El Paso

- Take IH-10 east
- Exit IH-35 north to Austin
  Exit IH-37/U.S. 281 south to Corpus Christin
- Exit Cesar E. Chavez Boulevard and turn left at light

# From West/Del Rio

- Take U.S. 90 east
- Exit IH-37/U.S. 281 north to Johnson City
- Exit Cesar E. Chavez Boulevard and turn right at light

#### From Southwest/Laredo

- Take IH-35 north
- Exit IH-10 east to Houston
- Exit IH-37/U.S. 281 north to Johnson City
- Exit Cesar E. Chavez Boulevard and turn right at light

# From South/Corpus Christi/Rio Grande Valley • Take IH-37/U.S. 281 north

- Exit Cesar E. Chavez Boulevard and turn right at light

**NOTE:** If you are taking the Cesar E. Chavez Boulevard exit (140B) from southbound IH-37/U.S. 281, you will not be able to access the Lot A entrance via the turnaround within two hours of game time due to traffic control restrictions. Please turn left at the light at Cesar E. Chavez Boulevard and left again onto the IH-37 Frontage Road



# LOCAL MEDIA DIRECTORY

#### PRINT

San Antonio Express-News

Box 2171

San Antonio, TX 78297 p: (210) 250-3373 f: (210) 250-3351

e: sports@express-news.net

w: mysa.com

beat writer: Jerry Briggs

The Paisano

14545 Roadrunner Way San Antonio, TX 78249 p: (210) 690-9301 f: (210) 690-3423

e: sports@paisano-online.com w: paisano-online.com

sports editor: Richard Castillo

La Prensa de San Antonio

230 North Medina Street San Antonio, TX 78207 p: (210) 242-7900 w: laprensasa.com

beat writer: Dennis Ayotte

San Antonio Business Journal

8200 IH 10 W, Suite 820 San Antonio, TX 78230 p: (210) 341-3202

f: (210) 341-3202

e: sanantonio@bizjournals.com w: bizjournals.com/sanantonio

beat writer: W. Scott Bailey

#### RADIO

KZDC-AM 1250/KTSA-AM 550

4050 Eisenhauer Road San Antonio, TX 78218 p: (210) 654-5100 f: (210) 885-5054

KTKR-AM 760/WOAI-AM 1200

6222 NW IH-10 San Antonio, TX 78201 p: (210) 736-9700 f: (210) 735-8811

#### **TELEVISION**

KABB-TV (FOX)

4335 NW Loop 410 San Antonio, TX 78229 p: (210) 442-6353 f: (210) 442-6333

e: maxsports@foxsanantonio.com

w: foxsanantonio.com

sports director: Chuck Miketinac

**KENS-TV (CBS)** 

5400 Fredericksburg Road San Antonio, TX 78229 p: (210) 366-5001 f: (210) 377-8757 e: jreinagel@kens5.com

w: kens5.com

sports director: Joe Reinagel

beat writer: David Flores, KENS5.com

KSAT-TV (ABC)

1408 N. St. Mary's St. San Antonio, TX 78215 p: (210) 351-1270 f: (210) 351-1310 e: sports@ksat.com

w: ksat.com

sports director: Greg Simmons

**KWEX-TV** (Univision)

P.O. Box 9225 San Antonio, TX 78204 p: (210) 242-7451 f: (210) 226-0131

e: sanantoniodesk@univision.net

w: univision41.com

sports director: Rafael Carderara

**WOAI-TV (NBC)** 

1031 Navarro St. San Antonio, TX 78205-1321

p: (210) 223-4742 f: (210) 476-1088

e: donharris@woaitv.com

w: woai.com

sports director: Don Harris

# **BROADCAST INFORMATION**

# ROADRUNNERS SPORTS NETWORK

The Roadrunners Sports Network brings fans closer to the action through live audio, radio broadcasts and live video and highlights.

All UTSA football games will be broadcast live beginning with the pregame show two hours prior to kickoff in the San Antonio area on KTKR Ticket 760 AM and in the Kerrville area on KWSP 104.9 FM. The games also can be heard online at goUTSA.com or on your mobile device with the free iHeartRadio app. Andy Everett (play-by-play)



and Ed Suarez (analysis) will call the action.

All six home games will air live in Spanish on Radio Formula Network's K272EK 102.3 FM and KBRN 1500 AM and also online at *radioformulasa.com*. Jorge Rodriguez (play-by-play) and David Miguel (analysis) have the call. Each broadcast will include a 30-minute pregame and 15-minute postgame show.

Everett also will host "The Larry Coker Show" from 7-8 p.m. each Wednesday during the season at Stone Werks Big Rock Grille at The Rim on Ticket 760 and online at goUTSA.com.

Additional audio and video, including postgame interviews and highlights, can be found at *goUTSA.com*.

# "UTSA GAME DAY"

UTSA and KENS 5 TV, San Antonio's CBS affiliate, have partnered to bring Roadrunners fans a weekly show called "UTSA Game Day"



during the football season. KENS 5 sports director Joe Reinagel will host the 15-minute show, which will include an interview with head coach Larry Coker, player features, game highlights and much more. It will air each Saturday during the season on Eyewitness News from 8:30-9 a.m.

# "UTSA FOOTBALL INSIDER"

"UTSA Football Insider" is

**FSSOUTHWEST** 

a 30-minute magazine show that will be televised weekly on

FOX Sports Southwest. It will premiere with a special edition on Monday, Aug. 27, at 3:30 p.m. The following week, the show will begin its regular time slot at 4:30 p.m. each Thursday throughout the season.

Veteran FOX Sports Southwest San Antonio sportscaster Bill Land will host the program and the show will give fans an all-access look at the Roadrunners with game highlights and previews, plus feature stories on players and activities around the UTSA campus supporting the team.



# SOUTH ALABAMA 1 p.m. • Saturday, Sept. 1 Mobile, Ala. ESPN3

Location	Mobile Ala
Founded	1963
Enrollment	15,009
President	V. Gordon Moulton
Athletics director	Dr. Joel Frdmann
Nickname	
Colors Bl	ue, Red and White
Affiliation NC	CAA Division I - FBS
ConferenceStadium (capacity) _Ladd-Peeble	Sun Belt
Stadium (capacity) Ladd-Peeble	es Stadium (33,471)
Playing surface	Field Turf
Playing surfacePress box phone	(251) 208-2677
Football SID	Brian Fremund
Office Phone	_(251) 414-8032
Office Phonebfrem	nund@usouthal.edu
Web site	usaiaauars.com
2011 overall record	6-4
2011 conference record (finish	n/a
Oftensive formation	Multiple spread
Defensive formation	Multiple 3-4
Letterwinners R/L	44/20
Starters R/L	15/9
Head coach Alma mater (year)	Joey Jones
Alma mater (year)	_ Alabama (1989)
Career record (years)	23-4 (3)
Record at school (years) Assistant coaches	26-11 (4)
Assistant coaches	Brendt Bedsole
(OLB), Bill Clark (DC/LB), Jerry	Mack (WR), Robert
Matthews (OC/OL), Tommy Pe	
Turner (DL), John Turner (TE), E	Bryant Vincent (QB)
Duwan Walker (DB)	

# TEXAS A&M-COMMERCE 1 p.m. • Saturday, Sept. 8 San Antonio, Texas

Location	Commerce, Texas
Founded	1889
Enrollment	11,000
President	Dr. Dan Jones
Athletics director	
Nickname	
Colors	Blue and gold
Affiliation	NCAA Division II
ConferenceStadium (capacity) _ Memorial	Lone Star
Stadium (capacity) _ Memorial	Stadium (10,000)
Playing surface	Field Turf
Playing surfacePress box phone	_ (903) 468-3089
Football SID	Rand Champion
Office Phone	_(903) 866-5131
Office Phone rand.char Web site 2011 overall record 2011 conference record (finish)	mpion@tamuc.edu
Web site	_ lionathletics.com
2011 overall record	1-9
2011 conference record (finish)	1-7 (T-8th)
Offensive formation	Spread
Defensive formation	3-4
Letterwinners R/L	45/22
Starters R/L	13/9
Head coach	Guy Morriss
Alma mater (year)	TCU (1973)
Career record (years)	39-75 (10)
kecora at school (years)	9-22 (3)
Assistant coaches _ Dan Lounsk	oury (OC), Andrew
Raiden (TE), Rod West (DB), Bri	

# GEORGIA STATE 5 p.m. (CT) • Saturday, Sept. 15 Atlanta, Ga.

Location	Atlanta, Ga.
Founded	1913
Enrollment	32,000
President	Dr. Mark P. Becker Cheryl L. Levick
Athletics director	Cheryl L. Levick
Nickname	Panthers
Colors	Blue and White Division I - FBS Transition
AffiliationNCAA	Division I - FBS Transition
ConferenceCol	onial Athletic Association
Stadium (capacity)	Georgia Dome (28,155)
Playing surface	Field Turf
Press box phone	Field Turf (404) 223-4787
Football SID	Allison George
Office Phone	(404) 413-4032
Email	ageorge@gsu.edu
Web site	georgiastatesports.com
2011 overall record	3-8
2011 conference record	(finish) n/a
Offensive formation	Multiple one back
Defensive formation	4-2-5
Letterwinners R/L	46-23
Starters R/L	12/12
Head coach	Bill Curry Georgia Tech (1965)
Alma mater (year)	Georgia Tech (1965)
Career record (years)	92-118-4 (19)
Record at school (vears)	9-13 (2)
Assistant coachesJol	nn Bond (OC/QB), Jason
French (LB/ST), Joe Ham	ilton (RB), Craig Harmon
(TE/OL asst.), Anthony	Midget (DC/S), George
Pugh (WR), Mike Riddle	(OL), Ricky Thomas (DE),
Chris Ward (DT)	

# NORTHWESTERN OKLAHOMA STATE 1 p.m. • Saturday, Sept. 22 San Antonio, Texas

# NEW MEXICO STATE 7 p.m. (CT) • Saturday, Sept. 29 Las Cruces, N.M. KCWX-2 San Antonio

Location	Las Cruces, N.M.
Founded	
Enrollment	16,428
President	Dr. Barbara Couture
Athletics director	Dr. McKinley Boston
Nickname	Aggies
Colors	Crimson and White
Affiliation	NCAA Division I - FBS
Conference	Western Athletic
Stadium (capacity) _ Aggi	e Memorial Stadium (30,343)
Playing surface	Grass
Press box phone	Grass (575) 646-2700
Football SID	Tyler Dunkel (575) 646-2927
Office Phone	(575) 646-2927
Email	tydunkel@nmsu.edu
Web site	nmstatesports.com
2011 overall record	4-9
2011 conference record	4-9 (finish) 2-5 (7th)
Onchisive formation	opicad
Defensive formation	4-3
Letterwinners R/L	34/20
Starters R/L	18/11
Head coach	18/11 DeWayne Walker _ Regents College (1992)
Alma mater (year)	_ Regents College (1992)
Career record (years)	9-29 (3)
	omeo Bandison (DL), Brac
Bedell (OL), David Elson	(DC/LB), Shaun Johnson
	VR), Will Martin (LB), Jerry
	eith Murphy (TE/ST), Mike
Rutenberg (DB)	

# RICE 2:30 p.m. • Saturday, Oct. 13 Houston, Texas FOX College Sports

Location	Houston, Texas
Founded	1912
Enrollment	6.082
President	David W. Leebron
Athletics director	Rick Greenspan
Nickname	Owls
Colors	Blue and Gray
Colors Affiliation	NCAA Division I - FBS
Conference	USA
ConferenceStadium (capacity)	Rice Stadium (47,000)
Playing surface	Field Turf
Playing surface Press box phone	(713) 527-0250
Football SID	Chuck Pool
Football SID Office Phone	(713) 348-5775
Email	cpool@rice.edu
Web site	riceowls.com
2011 overall record	4-8
2011 conference record (	finish)3-5 (4th-West)
Offensive formation	Spread
Defensive formation	4-2-5
Letterwinners R/L	44/24
Starters R/L	10/14
Head coach	David Bailiff
Head coach Alma mater (year)	Texas State (1981)
Career record (years)	44-53 (8)
Record at school (years)_	23-38 (5)
Record at school (years) Assistant coaches	Larry Edmondson (QB),
Larry Hoefer (S), Bill Lynch	(WR), Darrell Patterson
(LB/ST), John Reagan (C	
(DL), David Sloan (TE), Ch	nris Thurmond (DC/CB),
Ronnie Vinklarek (OL)	



# SAN JOSE STATE 1 p.m. • Saturday, Oct. 20 San Antonio, Texas ESPN3

Location	San Jose, Calit.
Founded	1857
Enrollment	26,796
EnrollmentPresident	Mohammad Qayoumi
Athletics director	Gene Bleymaier
Nickname	Spartans
Colors	Gold, white and blue
Affiliation	NCAA Division I - FBS
Conference	Western Athletic
ConferenceStadium (capacity)St	partan Stadium (30,456)
Playing surface	Field Turf
Playing surface Press box phone	(408) 924-1234
Football SID	Lawrence Fan
Office Phone	(408) 924-1217
Email	lawrence.fan@sjsu.edu
Web site	sisuspartans.com
2011 overall record	5-7
2011 conference record	(finish) 3-4 (T-4th)
Offensive formation	Multiple
Defensive formation	Multiple
Letterwinners R/L	37/25
Starters R/L	13/12
Head coach	Mike MacIntyre
Head coach Alma mater (year)	Georgia Tech (1989)
Career record (years)	
Record at school (years)_	6-19 (2)
Assistant coaches	Klayton
Assistant coachesAdams (TE), Kent Baer	(DC/LB). Gary Bernardi
(OL), Charles Clark (DB).	Fred Guidici (ST/RB), Jim
Jeffcoat (DL), Andy LaRu	
(OC/QB), Terry Malley (	
(, ), / ( )	1.1 P

# UTAH STATE 1 p.m. • Saturday, Oct. 27 San Antonio, Texas ESPN3

Location	Logan, Utah
Founded	1888
Enrollment	25,767
President	Stan Albrecht
Athletics director	SCott Barnes
Nickname	Aggies
Colors	Navy blue and white
Affiliation	NCAA Division I - FBS
Conference	
Stadium (capacity)	
_Merlin Olsen Field at Ro	omney Stadium (25,513)
Playing surface	Sprinturf
Press box phone	(435) <i>7</i> 97-1686
Football SID	Doug Hoffman
Office Phone	(435) 797-3714
Email	
Web site	utahstateaggies.com
2011 overall record	7-6
2011 overall record 2011 conference record	(finish)5-2 (2nd)
Offensive formation	
Defensive formation Letterwinners R/L	3-4
Letterwinners R/L	48/27
Starters R/L	19/12
Head coach	Gary Andersen
Alma mater (year)	Útah (1986)
Career record (years)	15-22 (3)
Record at school (years)	15-22 (3)
Assistant coaches(DC/DL), Jovon Bouknigh	Dava Aranda
(DC/DL), Joyon Bouknigh	t (WR), Bill Busch (ST/S),
Kevin Clune (LB), Frank A	Maile (DI) Mike Sanford
(RB/TE), Kendrick Shaver	
QB), T.J. Woods (OL)	(==), (***)
1, 10, 11, 11, 19, 1	

# LOUISIANA TECH 3 p.m. • Saturday, Nov. 3 Ruston, La. ESPN Regional TV

Location	Ruston, La.
Founded	1894
Enrollment	11,500
President	Dr. Dan Reneau
Athletics director	Bruce Van De Velde
Nickname	
Colors	Blue and Red
Affiliation	NCAA Division I - FBS
ConferenceStadium (capacity)Joe	Western Athletic
Stadium (capacity)Joe	Aillet Stadium (30,600)
Playing surface	Field Turf
Press box phone	(318) 257-3144
Football SID	Patrick Walsh
Office Phone	(318) 257-5305
Email	pwalsh@latech.edu
Web site	latechsports.com
2011 overall record	8-5
2011 conference record (	finish) 6-1 (1st)
Offensive formation	
Defensive formation	
Letterwinners R/L	50/19
Starters R/L	16/8
Head coach Alma mater (year)	Sonny Dykes
Alma mater (year)	Texas Tech (1993)
Career record (years)	13-12 (2)
Record at school (years)	23-12 (2)
Record at school (years)_ Assistant coaches	Kevin Curtis (CB), Stan
Eggen (DL), Tony Franklin (	OC), Pierre Ingram (RB),
Jeff Koonz (LB), Rob Liken	s (WR), Pete Perot (OL),
Tommy Spangler (DC), Mo	
, , , , , , , , , , , , , , , , , , , ,	· · · ·

# McNEESE STATE 4 p.m. • Saturday, Nov. 10 San Antonio, Texas

Location	Lake Charles, La.
Founded	1935
Enrollment	8,900
President	Dr. Philip C. Williams
Athletics director	Tommy McClelland
	Cowboys
Colors	Blue and gold
Affiliation	NCAA Division I - FCS
Conference	Southland
Stadium (capacity)	Southland Cowboy Stadium (17,610)
Playing surface G	eoMax2 (replicated grass)
Press box phone	(337) 475-5225
Football SID	Matthew Bonnette
Office Phone	(337) 475-5207 wbonnette@mcneese.edu
Email	wbonnette@mcneese.edu
Web site	mcneesesports.com
2011 overall record	6-5
2011 conference recor	6-5 d (finish)4-3 (4th)
Offensive formation	Mulliple pro
Defensive formation	4-2-5
Letterwinners R/L	53/13
Starters R/L	15/9
Head coach	Matt Viator McNeese State (1986)
Alma mater (year)	McNeese State (1986)
Career record (years) _	45-20 (6)
Record at school (years	3) 45-20 (6)
7 10010101111 COUCTION	
(DC), Chris Hampton	(DB), Lark Hebert (LB/ST),
Tim Leger (OC/WR),	Manny Michel (DL), Eman
Naghavi (TE), Slade N	agle (RB), Rob Sale (OL)

# IDAHO 4 p.m. (CT) • Saturday, Nov. 17 Moscow, Idaho

Location	Moscow, Idaho
Founded	1889
Enrollment	11,730
President	Dr. Duane Nellis
Athletics director	Dr. Rob Spear
Nickname	Vandals
Nickname	_Silver and Vandal gold
Affiliation	NCAA DIVISION 1 - FB3
ConferenceStadium (capacity)	Western Athletic
Stadium (capacity)	_Kibbie Dome (16,000)
Playing surtace	RealGrass Pro
Press box phone	(208) 885-0211
Football SID	Becky Paull
Office Phone	(208) 885-0245
Email	bpaull@idaho.edu <i>.edu</i>
Web site	govandals.com
2011 overall record	2-10
2011 conference record (	finish) 1-6 (8th)
Offensive formation	Multiple
Defensive formation	Multiple
Letterwinners R/L	
Starters R/L	11/13
Head coach	Robb Akey
Head coach Alma mater (year)	Weber State (1988)
Career record (years)	19-43 (5)
Record at school (years)_ Assistant coaches	19-43 (5)
Assistant coaches	Mark Criner (DC/LB),
Eti Ena (DL), Jason Gesser	(OC/QB). Torey Hunter
(CB), Mike Levenseller (R)	
Pupunu (TE), Gordie Shav	
Pupunu (IE), Gordie Shav	/ (OL)

# TEXAS STATE 1 p.m. • Saturday, Nov. 24 San Antonio, Texas

Location	San Marcos, Texas
Founded	1899
Enrollment	35,000
President	Dr. Denise M. Trauth
Athletics director	Dr. Larry Teis
Nickname	Bobcats  Maroon and metallic gold
Colors	_ Maroon and metallic gold
Affiliation	NCAA Division I - FBS
Conference	Western Athletic _Bobcat Stadium (30,000)
Stadium (capacity)	Bobcat Stadium (30,000)
Playing surface	Field Turf
Press box phone	TBA
Football SID	TBA
Office Phone	(512) 245-2966
Email	rpoulter@txstate.edu
Web site	txstatebobcats.com 6-6
2011 overall record_	6-6
2011 conference reco	rd (tinish) n/a
Offensive formation _	Spread
Defensive formation _	4-2-5
Letterwinners R/L	46/20
Starters R/L	18/8 Dennis Franchione Pittsburg State (1973)
Head coach	Dennis Franchione
Alma mater (year)	Pittsburg State (1973)
Career record (years)_	193-107-2
Record at school (year	s)19-15 (3) Jeff Conway
Assistant coaches	Jeff Conway
	nell (OL), Brad Franchione
	(DL), Jason Johnson (WR),
Craig Naivar (DC/S),	Mike Schultz (co-OC/QB),
Reuben Vaughn (DT), J	ason Washington (CB)



# UTSA TO FACE NEW SET OF CHALLENGES IN FIRST AND ONLY SEASON AS MEMBER OF WAC

he first "official" year of UTSA Football went off better than anyone could have envisioned. The Roadrunners won four games and set NCAA startup program records for inaugural game (56,743) and single-season average (35,521) attendance. Most importantly, however, they established the foundation for future success with a brief, one-year stint in the Western Athletic Conference (WAC) looming in 2012.

UTSA welcomes back 46 letterwinners and a total of 21 starters (10 offense/9 defense/2 kickers) from last season's inaugural squad. With the climb to the Football Bowl Subdivision taking place in just the program's second year of existence, that should help ease the transition.

However, that change will put a new set of challenges in front of the Roadrunners, maybe even more than what they faced in their initial campaign, but head coach Larry Coker is embracing the hurdles that his club surely will encounter this fall.

UTSA was picked to finish seventh in the Preseason WAC Poll, but to a man, the Roadrunners are using that as motivation, even going as far as embracing the motto, "Shock The Country," for the 2012 season.

"We have our work cut out for us this season, but one of the best things about college football is facing challenges and overcoming them," Coker said. "We have several players back from a year ago and they are excited to show the country that they belong in the WAC. We had a great offseason in the weight room and if the first two weeks of fall camp are any indication, we should be competitive, just as we were a year ago."

The 12-game schedule (two more contests than last season) will put UTSA to the test right away with a Thursday, Aug. 30, tilt at South Alabama. The Jaguars handed the Roadrunners a 30-27 setback in double overtime last year at the Alamodome, so payback will be on their minds. UTSA also will be in search of its first road win in school history when they take the field in the season opener.

The Roadrunners welcome Texas A&M-Commerce to the Alamodome the following Saturday (Sept. 8) for the 2012 home opener and Northwestern Oklahoma State (Sept. 22) and McNeese State (Nov. 10) also will visit the Alamo City as non-conference foes this fall. Meanwhile, UTSA will make additional non-league road trips to Georgia State (Sept. 15) and Rice (Oct. 13).

The WAC slate kicks off on Sept. 29 at New Mexico State and other conference tilts away from San Antonio include Louisiana Tech (Nov. 3) and Idaho (Nov. 17). San Jose State (Oct. 20), Utah State (Oct. 27) and I-35 rival Texas State (Nov. 24) will come to the Alamodome in UTSA's first and only season as a member of the WAC.

#### **Quarterbacks**

Junior Eric Soza returns after taking nearly every offensive snap last fall. Playing for the first time since his senior year of high school, the Beeville native completed 172-of-307 passes (56 percent) for 2,148 yards and 14 touchdowns and he added 285 more yards and three scores on the ground.

Junior Tucker Carter and redshirt freshman Ryan Polite have been battling for the top backup spot during fall camp and sophomore John Simmons returns after connecting on 5-of-6 passes for 49 yards and a TD in limited action a year ago.

### **Running Backs**

Junior Evans Okotcha returns after rushing for a team-leading 326 yards on just 50 carries (6.5 avg.) last fall. He added four TDs and also caught 10 passes for 148 yards and another score. The Coppell native is expected to see time at both tailback and halfback

(UTSA's version of a fullback) this season.

Sophomore Brandon Armstrong added 171 yards on 25 totes (6.8 avg.), including 105 in last year's season finale against Minot State. Meanwhile, classmate David Glasco II reached paydirt a squad-best five times, including scores in each of the team's first four outings.

The Roadrunners also welcome back junior CheRod Simpson, who rushed 10 times for 27 yards and also hauled in seven passes for 79 yards and a score. A pair of true freshmen, Treston Coleman and Brian Vaughn, may contribute in their inaugural season.

Sophomore Nate Shaw and redshirt freshman Terrance Wilburn will see time at halfback when Okotcha moves to tailback.

#### Wide Receivers

Arguably the position deepest on the club due to sheer numbers alone, the group is led by sophomore Kam Jones. The former prep quarterback led the Roadrunners with 39 receptions for 578 yards (14.8 avg.) and he scored twice during his redshirt freshman campaign. Jones registered three 100yard performances and is the most dynamic playmaker on the UTSA roster. Expect first-year offensive coordinator Kevin Brown to find creative ways to get the ball in his hands.

Also back is classmate Brandon Freeman, who hauled

Sophomore Kam Jones led all receivers with 39 catches for 578 yards last year.

in 30 passes for 419 yards (14.0 avg.). He led the receiving corps with four touchdowns, which went for an average of 42 yards.

Sophomores Kenny Harrison (28-209-1), Josiah Monroe (8-86-1), Marcellus Mack (4-34-0) and Earon Holmes (2-27-0) are the other returnees who caught passes last fall.

A pair of redshirt freshmen, Kenny Bias and Sean Hesler, earned positive reviews from the coaching staff as members of the scout team in 2011 and both are expected to contribute this season.

### **Tight Ends**

With sophomore David Morgan (13-214-2) out for the season due to injury, junior Jeremiah Moeller is expected to step in and provide UTSA with a steady blocker this season.

The New Braunfels native played in all 10 games (two starts) a year ago and he caught a pair of passes for 32 yards.

Sophomore Cole Hubble returns to the position after finishing up 2011 at linebacker, while redshirt freshman Austin Rushing and true frosh Jordan Gray and Trevor Stevens also will vie for playing time.

# Offensive Linemen

The men up front helped the Roadrunners offense average 26.6 points, 364.5 total yards (144.8 rush/219.7 pass) and

# 2012 SEASON OUTLOOK



20 first downs per game last season despite being young and inexperienced.

UTSA returns six players who saw action a year ago, including sophomores Scott Inskeep and Nate Leonard, who started all 10 contests at left guard and center, respectively. Meanwhile, sophomore Cody Harris played in all 10 games, including eight starts at right tackle, and senior Patrick Hoog drew starts in the final two tilts at right guard. Harris will move inside this season, while Hoog will slide out to left tackle. Sophomore Payton Rion appeared in eight games (seven starts) at guard, while redshirt freshman Josh Walker, the squad's projected starting right tackle, saw limited action in three outings.

Redshirt freshmen Jaime Bernal and Michael Roberson and true freshmen William Cavanaugh, Cody Cole and Zach Hester all should see snaps during the upcoming campaign.

### **Defensive Linemen**

The Roadrunners will go as high as 10 deep along the front line and six of those players will bring starting experience with them this season.

The four-man rotation at tackle will feature senior Franky Anaya (14 TT/2 TFLs/1 sack) and sophomores Richard Burge (31 TT/1.5 TFLs), Ashaad Mabry (20 TT/3 TFLs/1 sack/4 QBH) and Ferrington Macon (15 TT/3.5 TFLs/2.5 sacks). All four players saw action in every game a year ago and the quartet combined for 21 starts. Burge led the way with nine, while Macon (five), Mabry (four) and Anaya (three) also drew starts.

Junior William Ritter (14 TT/2.5 TFLs/1.5 sacks) and sophomore Jason Neill (14 TT/4 TFLs/1 sack) are back at end, while junior newcomers Jarron Harris and Dan Winter join senior Lekenwic Haynes and sophomore Dominique Henderson in the pursuit of playing time behind the projected starting duo.

#### Linebackers

UTSA uses just two linebackers in its 4-2-5 scheme, but the tandem of senior Brandon Reeves and junior Steven Kurfehs proved to be quite a 1-2 punch last fall.

Reeves started all 10 games in his first season out of the JUCO ranks and led the Roadrunners with 69 tackles. He also was second on the squad with a half dozen sacks and ranked third with 8.5 tackles for loss.

Meanwhile, Kurfehs played in seven games (six starts) before missing the last three contests due to injury. However, he managed to finish third on the team with 61 stops and the San Antonio native recorded double-digit tackles in three of his final five outings. Also a threat when dropping into pass coverage, he recorded a pair of interceptions, including the first defensive touchdown in program



Junior linebacker registered 61 tackles and a pair of interceptions, including a 45-yard return for a touchdown, in 2011.

history, a 45-yard pick six, against Bacone.

Sophomore Cody Rogers proved to be a valuable backup following Kurfeh's injury. He started the final three contests (played in nine overall) and finished the campaign with 37 tackles, including a program-record 16 at McNeese State.

Redshirt freshman Drew Douglas is expected to see time behind Reeves after sitting out the 2011 season with an injury, while junior college transfer Brandon Guerrero and sophomore Blake Terry also will provide depth in the middle this fall.

#### **Defensive Backs**

The Roadrunners utilize a bevy of cornerbacks and safeties in their scheme and there is a remarkable amount of depth in the defensive backfield.

Junior Erik Brown and sophomore Darrien Starling, the incumbent starters at cornerback, came out of the spring atop the depth chart, but they are being pushed in fall camp by sophomore returnees Crosby Adams and Alondre Thorn, as well as junior college transfer Maurice Poullard. Brown played in eight games (six starts) following his arrival from Fresno State and he finished the season with 26 tackles and a pair of pass breakups. Meanwhile, Starling started all 10 contests and recorded 35 stops and two interceptions in addition to defending four passes. Adams played in all 10 tilts, including two starts, and Thorn also drew a pair of starts among his nine outings.

UTSA fields three safeties — dawg, rover and free — on nearly every snap and as many as eight players could see action in a given contest.

Sophomore Mauricio Sanchez came out of the spring as the "top dawg," so to speak, but classmate and returning starter Nic Johnston is hot on his heels. Sanchez played in nine games (seven starts) as a true freshman and racked up 44 tackles, while his counterpart recorded 59 stops, including nine for loss, which was the second most on the team. Johnston added three fumble recoveries, two interceptions and a pair of forced fumbles in his 10 starts last fall. Also in the mix for playing time are sophomore Joseph Lizcano and freshman Charles Wort, the younger brother of Oklahoma's All-Big 12 linebacker Tom Wort.

Sophomore Triston Wade came into fall camp with a leg up on the starting free safety job following a true freshman campaign that saw him register 39 tackles, three forced fumbles, two fumble recoveries and a pair of interceptions in 10 games of work (four starts). He currently is backed up by sophomore Brian King, who spent the last two seasons at Hutchinson (Kan.) Community College but has not played since his senior year of high school.

Meanwhile, rover will feature two new faces this year with junior college transfer Cody Berry leading the way. Senior Sean Luchnick also could see time at the position after playing wide receiver a year ago.

# **Special Teams**

Sophomore Sean lanno returns after scoring a team-high 64 points in 2011. The former walk-on was good on all 31 of his extra point attempts last season and he also connected on 11-of-18 field goals with a long of 48 yards. He also brings a strong leg to kickoffs and is a threat to put the ball in the end zone at any time.

Sophomore Kristian Stern averaged 40.9 yards on 16 punts after classmate Josh Ward (35.1 avg.) went down with an injury midway through the season and they are competing for the lead job during fall camp. Also in the mix is senior Parker Cundiff.

The return game is led by Harrison, who averaged 26.8 yards on his team-leading 19 kickoff returns last fall. Armstrong and Harrison both are expected to battle for the punt return job leading up to the season opener.



# STARTERS RETURNING

# OFFENSE (10)

Pos.	#	Name	Ht.	Wt.	YrExp.	Hometown (High School/Previous School)
QB	8	Eric Soza	6-0	200	Jr1L	Beeville, Texas (Jones HS/Texas State)
RB	11	David Glasco II	5-10	195	So1L	San Antonio, Texas (Wagner HS)
RB	36	Evans Okotcha	5-8	220	Jr1L	Coppell, Texas (Coppell HS/Portland State)
WR	84	Brandon Freeman	5-11	165	So1L	Cameron, Texas (Yoe HS/New Mexico State)
WR	1	Kam Jones	6-0	190	So1L	Edna, Texas (Edna HS)
WR	9	Marcellus Mack	6-0	195	So1L	Giddings, Texas (Giddings HS)
OT	68	Cody Harris	6-5	300	So1L	Spring Branch, Texas (Smithson Valley HS)
OG	78	Patrick Hoog	6-5	305	SrSQ	Castroville, Texas (Medina Valley HS/Oklahoma State)
OG	79	Scott Inskeep	6-4	300	So1L	McAllen, Texas (McAllen HS)
С	55	Nate Leonard	6-1	280	So1L	McKinney, Texas (McKinney HS)

# **DEFENSE (9)**

Pos.	#	Name	Ht.	Wt.	YrExp.	Hometown (High School/Previous School)
DE	96	Jason Neill	6-3	250	So1L	Flower Mound, Texas (Marcus HS)
DT	61	Richard Burge	6-4	280	So1L	Houston, Texas (Stratford HS)
DT	97	Ashaad Mabry	6-4	300	So1L	San Antonio, Texas (MacArthur HS)
LB	44	Steven Kurfehs	6-3	215	Jr1L	San Antonio, Texas (O'Connor HS/Eastern New Mexico)
LB	53	Brandon Reeves	6-0	220	Sr1L	Santa Clarita, Calif. (Canyon HS/Pierce [Calif.] JC)
SS	22	Nic Johnston	6-2	190	So1L	Coppell, Texas (Coppell HS)
SS	25	Mauricio Sanchez	6-0	185	So1L	San Antonio, Texas (Warren HS)
СВ	17	Erik Brown	5-11	185	Jr1L	Converse, Texas (Saguaro [Ariz.] HS/Fresno State)
СВ	24	Darrien Starling	5-9	185	So1L	Tyler, Texas (John Tyler HS)

# **SPECIAL TEAMS (2)**

Pos.	#	Name	Ht.	Wt.	YrExp.	Hometown (High School/Previous School)
Р	38	Kristian Stern	5-11	175	SoSQ	San Antonio, Texas (Alamo Heights HS)
PK	92	Sean lanno	6-3	200	So1L	Pflugerville, Texas (Pflugerville HS)

# **STARTERS LOST**

# OFFENSE (1)

Pos.	#	Name	Ht.	Wt.	Hometown (High School/Previous School)
OT	74	Drew Phillips	6-5	265	Cibolo, Texas (Steele HS)

# **DEFENSE (2)**

Pos.	#	Name	Ht.	Wt.	Hometown (High School/Previous School)
DE	45	Marlon Smith	6-6	225	San Antonio, Texas (Wagner HS/St. Mary's)
FS	25	Mark Waters	5-10	195	El Paso, Texas (Americas HS/New Mexico State)

# PRONUNCIATION GUIDE

Franky Anaya	ah-NYE-yah	Sean Luchnick	SEEN LUTCH-nick
Richard Burge	(rhymes with "surge")	Ashaad Mabry	ah-SHAHD
Miguellino Byrd	mig-el-LEAN-o	Jeremiah Moeİler	MIL-leı
Zach Conque	CONK	Neal Neathery	NETH-er-ee
Perry Eliano	EL-ee-ah-no	Bennett/Evans Okotcha	o-KOTCH-al
Lekenwic Haynes	leh-KEN-wick	Payton Rion	RYAN
Earon Holmes	AARON	CheRod Simpson	sha-ROD
Patrick Hoog	HOGUE (rhymes with "rogue")	Pflugerville	FLEW-ger-ville
Sean lanno	i-AHN-no	Coppell	co-PELI
Steven Kurfehs	KUR-fess		



# **2012 UTSA FOOTBALL DEPTH CHART**

(AS OF SATURDAY, AUG. 25)

		Offense (Multiple Spread)			<b>Defense</b> (4-2-5)
WR	84 12	Brandon Freeman (5-10, 165, So1L) 10/9 Earon Holmes (6-4, 190, So1L) 6/1	DE -or-	43 37 95	Cody Rogers (6-0, 240, So1L) 9/3 Lekenwic Haynes (6-3, 240, Sr1L) 6/0 Dan Winter (6-3, 245, JrTR) 0/0
LT	78 65	Patrick Hoog (6-4, 305, SrSQ) <sup>2/2</sup> Michael Roberson (6-3, 295, FrRS) <sup>0/0</sup>	DT	64 61	Franky Anaya (6-2, 280, Sr1L) 10/3 Richard Burge (6-3, 275, So1L) 10/9
LG	79 62	Scott Inskeep (6-4, 300, So1L) 10/10 Jamie Bernal (6-3, 285, FrRS) 0/0	-or-	96	Jason Neill (6-2, 250, So1L) 10/6
C	55 63	Nate Leonard (6-0, 285, So1L) 10/10 William Cavanaugh (6-1, 290, FrHS) 0/0	DT	97 58	Ashaad Mabry (6-3, 300, So1L) 10/4 Ferrington Macon (5-11, 290, So1L) 10/5
RG	68 51	Cody Harris (6-5, 300, So1L) 10/8 Payton Rion (6-3, 280, So1L) 8/7	DE	90 40	Jarron Harris (6-3, 230, JrTR) <sup>0/0</sup> William Ritter (6-1, 230, Jr1L) <sup>7/5</sup>
RT	76 66	Josh Walker (6-3, 290, SoSQ) <sup>3/0</sup> Zach Hester (6-4, 305, FrHS) <sup>0/0</sup>	LB (MIKE)	53 54	Brandon Reeves (5-11, 220, Sr1L) 10/9 Brandon Guerrero (6-1, 245, JrTR) 0/0
TE	85 83	Jeremiah Moeller (6-2, 245, Jr1L) <sup>10/2</sup> Cole Hubble (6-2, 235, So1L) <sup>6/0</sup>	LB (HAWK) -or-	44 52 32	Steven Kurfehs (6-2, 225, Jr1L) <sup>7/6</sup> Blake Terry (5-11, 220, So1L) <sup>9/0</sup> Drew Douglas (6-1, 220, FrRS) <sup>0/0</sup>
QB	8	Eric Soza (6-0, 200, Jr1L) <sup>10/10</sup> Tucker Carter (6-3, 225, JrTR) <sup>0/0</sup>	SS (DAWG)	22 31	Nic Johnston (6-2, 200, So1L) <sup>10/10</sup> Joseph Lizcano (5-11, 200, So1L) <sup>7/0</sup>
ТВ	11 36	David Glasco II (5-10, 200, So1L) <sup>10/8</sup> Evans Okotcha (5-9, 220, Jr1L) <sup>10/5</sup>	SS (ROVER)	25 34	Mauricio Sanchez (6-0, 195, So1L) 9/7 Sean Luchnick (5-11, 200, Sr1L) 6/0
НВ	27 41	Nate Shaw (5-11, 230, So1L) 9/0 CheRod Simpson (5-10, 200, Jr1L) 10/0	FS	14 10	Triston Wade (5-11, 170, So1L) 10/4 Brian King (6-1, 195, SoTR) 0/0
WR	1 9	Kam Jones (5-11, 190, So1L) <sup>10/8</sup> Marcellus Mack (6-0, 195, So1L) <sup>10/3</sup>	СВ	24 4	Darrien Starling (5-9, 190, So1L) 10/10 Crosby Adams (5-9, 180, So1L) 10/2
WR (SLOT)	18 15	Kenny Harrison (5-9, 175, So1L) 10/2 Josiah Monroe (5-6, 170, So1L) 10/1	СВ	1 <i>7</i> 20	Erik Brown (5-10, 190, Jr1L) <sup>8/6</sup> Maurice Poullard (5-10, 175, JrTR) <sup>0/0</sup>

		Speci	ial Tear	ns	
FG/ PAT	92 38	Sean Ianno (6-3, 200, So1L) <sup>10</sup> Kristian Stern (5-11, 175, SoSQ) <sup>4</sup>	КО	92 38	Sean Ianno (6-3, 200, So1L) <sup>10</sup> Kristian Stern (5-11, 175, SoSQ) <sup>4</sup>
н	86 8	Seth Grubb (5-9, 185, So1L) <sup>10</sup> Eric Soza (6-0, 200, Jr1L) <sup>10</sup>	KR	18 15 1	Kenny Harrison (5-9, 175, So1L) <sup>10</sup> Josiah Monroe (5-6, 170, So1L) <sup>10</sup> Kam Jones (5-11, 190, So1L) <sup>10</sup>
P	<i>47</i> 38	Josh Ward (5-10, 225, So1L) <sup>6</sup> Kristian Stern (5-11, 175, SoSQ) <sup>4</sup>	PR	18	Kenny Harrison (5-9, 175, So1L) 10
DS -or-	59 27	Jesse Medrano (5-9, 215, So1L) <sup>8</sup> Nate Shaw (5-11, 230, So1L) <sup>9</sup>		15	Josiah Monroe (5-6, 170, So1L) 10 # denotes number of career games played



# **2012 UTSA FOOTBALL NUMERICAL ROSTER**

#	Name	Pos.	Ht.	Wt.	YrExp.	Hometown (High School/Previous School)
1	Kam Jones	WR	5-11	190	So1L	Edna, Texas (Edna HS)
2	Zach Conque	QB	6-4	220	FrHS	Little Rock, Ark. (Catholic HS)
3	Cody Berry	S	5-11	200	JrTR	Cedar Hill, Texas (Cedar Hill HS/Pierce [Calif.] JC)
_4	Treston Coleman	RB	5-10	230	FrHS	Frankston, Texas (Frankston HS)
4	Crosby Adams	СВ	5-9	180	So1L	San Antonio, Texas (Roosevelt HS)
5	Brandon Armstrong	RB	5-6	160	So1L	San Antonio, Texas (Roosevelt HS)
6	Tucker Carter	QB	6-3	225	JrTR	Allen, Texas (Allen HS/Trinity Valley [Texas] CC)
7	Ryan Polite	QB	6-1	200	FrRS	DeSoto, Texas (DeSoto HS)
8	Eric Soza	QB	6-0	200	Jr1L	Beeville, Texas (Jones HS/Texas State)
9	Marcellus Mack	WR	6-0	195	So1L	Giddings, Texas (Giddings HS)
10	Brian King	S	6-1	195	SoTR	Orlando, Fla. (Evans HS/Hutchinson [Kan.] CC)
11	David Glasco II	RB	5-10	200	So1L	San Antonio, Texas (Wagner HS)
12	Earon Holmes	WR	6-4	190	So1L	San Antonio, Texas (Brackenridge HS)
13	Brian Vaughn	RB	5-6	170	FrHS	Fort Worth, Texas (All Saints HS)
13	Tre Rosser	СВ	5-10	170	FrHS	Clarksville, Texas (Clarksville HS)
14	Travis Menn	QB	6-4	205	SoSQ	San Antonio, Texas (Roosevelt HS)
14	Triston Wade	S	5-11	170	So1L	Tyler, Texas (John Tyler HS)
15	Josiah Monroe	WR	5-6	170	So1L	Bastrop, Texas (Bastrop HS)
16	John Simmons	QB	6-2	200	SoSQ	New Braunfels, Texas (New Braunfels HS)
16	Rileigh Davis	WR	5-9	150	FrHS	San Angelo, Texas (Central HS)
<u>17</u>	Erik Brown	СВ	5-10	190	Jr1L	Converse, Texas (Saguaro [Ariz.] HS/Fresno State)
18	Kenny Harrison	WR	5-9	175	So1L	Linden, Texas (Linden-Kildare HS)
19	Sean Hesler	WR	5-11	180	FrRS	Marion, Texas (Marion HS)
19	Bennett Okotcha	СВ	6-0	175	FrTR	Coppell, Texas (Coppell HS/Oklahoma)
20	Maurice Poullard	СВ	5-10	175	JrTR	Houston, Texas (Dobie HS/Blinn [Texas] JC)
21	Charles Wort	S	6-1	200	FrHS	New Braunfels, Texas (New Braunfels HS)
22	Nic Johnston	S	6-2	200	So1L	Coppell, Texas (Coppell HS)
23	Ja'Len James	СВ	5-9	170	FrHS	Lake Charles, La. (LaGrange HS)
24	Darrien Starling	СВ	5-9	190	So1L	Tyler, Texas (John Tyler HS)
25	Mauricio Sanchez	S	6-0	195	So1L	San Antonio, Texas (Warren HS)
26	Aaron Grubb	WR	5-8	170	FrHS	La Vernia, Texas (La Vernia HS)
27	Nate Shaw	RB	5-11	230	So1L	Austin, Texas (Anderson HS)
28	Terrance Wilburn	RB	6-0	210	FrRS	San Marcos, Texas (San Marcos HS)
29	Wes Meridith	WR	6-1	175	FrHS	Glendale, Ariz. (Mountain Ridge HS)
30	Christian Wood-Dvorak	LB	6-4	210	SoTR	Hallettsville, Texas (Hallettsville HS/Southwestern Assemblies of God)
31	Joseph Lizcano	S	5-11	200	So1L	Schertz, Texas (Clemens HS)
32	Drew Douglas	LB	6-1	220	FrRS	Garland, Texas (Sachse HS)
33	Miguellino Byrd	S	6-1	210	So1L	Navasota, Texas (Navasota HS)
34	Sean Luchnick	S	5-11	200	Sr1L	San Antonio, Texas (O'Connor HS/Penn State)
35	Xaviar Archangel	СВ	5-10	175	JrSQ	Port Lavaca, Texas (Calhoun HS)
35	Dontae Caine	СВ	5-9	170	FrHS	Dickinson, Texas (Dickinson HS)
36	Evans Okotcha	RB	5-9	220	Jr1L	Coppell, Texas (Coppell HS/Portland State)
37	Lekenwic Haynes	DE	6-3	240	Sr1L	Rosenberg, Texas (Terry HS/Mississippi)
38	Kristian Stern	P/PK	5-11	1 <i>75</i>	SoSQ	San Antonio, Texas (Alamo Heights HS)
39	Jerry Bynum	RB	6-0	180	FrHS	Houston, Texas (Alief Elsik HS)
39	Sean Evans	LB	6-1	220	FrHS	Duncanville, Texas (Duncanville HS)
40	Will Ritter	DE	6-1	230	Jr1L	Odessa, Texas (Permian HS/Western Illinois)
41	CheRod Simpson	RB	5-10	200	Jr1L	Oakland, Calif. (Bishop O'Dowd HS/Texas A&M-Commerce)
42	Sal Martinez	S	6-0	200	FrHS	Edinburg, Texas (Edinburg HS)
				·		



# **2012 UTSA FOOTBALL NUMERICAL ROSTER**

#	Name	Pos.	Ht.	Wt.	YrExp.	Hometown (High School/Previous School)
43	Cody Rogers	DE	6-0	240	So1L	San Antonio, Texas (Brandeis HS)
44	Steven Kurfehs	LB/S	6-2	225	Jr1L	San Antonio, Texas (O'Connor HS/Eastern New Mexico)
<u>45</u>	Drew Johnson	DS	6-0	220	SoRS	Denton, Texas (Guyer HS/Sam Houston State)
46	Cade Laufer	TE	6-2	225	FrRS	Houston, Texas (Westside HS)
46	Parker Cundiff	PK/P	6-1	230	SrSQ	San Antonio, Texas (Warren HS)
<u>47</u>	Josh Ward	P/PK	5-10	225	So1L	Pleasanton, Texas (Pleasanton HS)
48	Gage Hadlock	S	5-11	190	FrHS	New Braunfels, Texas (Canyon HS)
49	Dominique Henderson		6-3	290	SoSQ	San Antonio, Texas (Roosevelt HS)
50	Robert Singletary	DE	6-2	245	SoTR	Kingwood, Texas (Kingwood HS/Baylor)
<u>51</u>	Payton Rion	OG	6-3	280	So1L	Bulverde, Texas (Smithson Valley HS)
<u>52</u>	Blake Terry	LB	5-11	220	So1L	Denton, Texas (Guyer HS)
<u>53</u>	Brandon Reeves	LB	5-11	220	Sr1L	Santa Clarita, Calif. (Canyon HS/Pierce [Calif.] JC)
<u>54</u>	Brandon Guerrero	LB	6-1	245	JrTR	Lake Elsinore, Calif. (Lakeside HS/Fullerton [Calif.] JC)
<u>55</u>	Nate Leonard	С	6-0	285	So1L	McKinney, Texas (McKinney HS)
<u>56</u>	Dalton Miller	LB	5-11	220	FrHS	San Antonio, Texas (Warren HS)
<u>57</u>	Andy Flores	С	6-0	265	FrRS	Austin, Texas (McCallum HS)
<u>58</u>	Ferrington Macon	DT	5-11	290	So1L	Corpus Christi, Texas (Carroll HS)
59	Jesse Medrano	DS	5-9	215	So1L	San Antonio, Texas (Jay HS)
<u>61</u>	Richard Burge	DT	6-3	275	So1L	Houston, Texas (Stratford HS)
62	Jamie Bernal	OG	6-3	285	FrRS	Midland, Texas (Christian HS)
63	William Cavanaugh	С	6-1	290	FrHS	New Braunfels, Texas (Canyon HS)
64	Franky Anaya	DT	6-2	280	Sr1L	Thousand Oaks, Calif. (Thousand Oaks HS/Pierce [Calif.] JC)
65	Michael Roberson	OT	6-3	295	FrRS	Pflugerville, Texas (Pflugerville HS)
66	Zach Hester	OG/OT	6-4	305	FrHS	Houston, Texas (Aldine HS)
68	Cody Harris	OG/OT	6-5	300	So1L	Spring Branch, Texas (Smithson Valley HS)
69	Brent Swanson	C	5-11	280	FrHS	Corpus Christi, Texas (Carroll HS)
<u>71</u>	Cody Cole	OG	6-5	265	FrHS	Fort Myers, Fla. (Bishop Verot HS)
<u>76</u>	Josh Walker	OG/OT	6-3	290	SoSQ	League City, Texas (Clear Springs HS)
<u>77</u>	Alex Delgado	OT	6-5	305	FrHS	Boerne, Texas (Boerne HS)
<u>78</u>	Patrick Hoog	OT	6-4	305	SrSQ	Castroville, Texas (Medina Valley HS/Oklahoma State)
<u>79</u>	Scott Inskeep	OG	6-4	300	So1L	McAllen, Texas (McAllen HS)
80	Cole Hicks	WR	6-1	180	Jr1L	Bandera, Texas (Bandera HS/West Texas A&M)
81	Kenny Bias	WR	6-1	175	FrRS	San Antonio, Texas (Stevens HS)
82	David Morgan	TE	6-4	245	So1L	Marble Falls, Texas (Marble Falls HS)
83	Cole Hubble	TE	6-2	235	So1L	Bandera, Texas (Bandera HS)
84	Brandon Freeman	WR	5-10	165	So1L	Cameron, Texas (Yoe HS/New Mexico State)
85	Jeremiah Moeller	TE	6-2	245	Jr1L	New Braunfels, Texas (Canyon HS)
86	Seth Grubb	WR	5-9	185	So1L	La Vernia, Texas (La Vernia HS)
87	Trevor Stevens	TE	6-4	245	FrHS	Friendswood, Texas (Friendswood HS)
88	Jordan Gray	TE	6-2	245	FrHS	Fort Worth, Texas (Trimble Tech HS)
89	Austin Rushing	TE	6-1	225	FrRS	San Antonio, Texas (Taft HS)
90	Jarron Harris	DE	6-3	230	JrTR	Leander, Texas (Leander HS/Angelo State)
91	John Roper	DE	5-9	220	So1L	San Antonio, Texas (MacArthur HS)
92	Sean lanno	PK	6-3	200	So1L	Pflugerville, Texas (Pflugerville HS)
93	Brendon Brinkmann	DE	6-6	235	FrHS	League City, Texas (Clear Springs HS)
94	Codie Brooks	DE	6-1	245	FrHS	Seguin, Texas (Seguin HS)
95	Dan Winter	DE	6-3	245	JrTR	San Jose, Calif. (Willow Glen HS/De Anza [Calif.] JC)
96	Jason Neill	DT	6-2	250	So1L	Flower Mound, Texas (Marcus HS)
97	Ashaad Mabry	DT	6-3	300	So1L	San Antonio, Texas (MacArthur HS)



# **2012 UTSA FOOTBALL ALPHABETICAL ROSTER**

Name	#	Pos.	Ht.	Wt.	YrExp.	Hometown (High School/Previous School)
Adams, Crosby	4	СВ	5-9	180	So1L	San Antonio, Texas (Roosevelt HS)
Anaya, Franky	64	DT	6-2	280	Sr1L	Thousand Oaks, Calif. (Thousand Oaks HS/Pierce [Calif.] JC)
Archangel, Xaviar	35	СВ	5-10	1 <i>75</i>	JrSQ	Port Lavaca, Texas (Calhoun HS)
Armstrong, Brandon	5	RB	5-6	160	So1L	San Antonio, Texas (Roosevelt HS)
Bernal, Jamie	62	OG	6-3	285	FrRS	Midland, Texas (Christian HS)
Berry, Cody	3	S	5-11	200	JrTR	Cedar Hill, Texas (Cedar Hill HS/Pierce [Calif.] JC)
Bias, Kenny	81	WR	6-1	1 <i>75</i>	FrRS	San Antonio, Texas (Stevens HS)
Brinkmann, Brendon	93	DE	6-6	235	FrHS	League City, Texas (Clear Springs HS)
Brooks, Codie	94	DE	6-1	245	FrHS	Seguin, Texas (Seguin HS)
Brown, Erik	17	СВ	5-10	190	Jr1L	Converse, Texas (Saguaro [Ariz.] HS/Fresno State)
Burge, Richard	61	DT	6-3	275	So1L	Houston, Texas (Stratford HS)
Bynum, Jerry	39	RB	6-0	180	FrHS	Houston, Texas (Alief Elsik HS)
Byrd, Miguellino	33	S	6-1	210	So1L	Navasota, Texas (Navasota HS)
Caine, Dontae	35	СВ	5-9	170	FrHS	Dickinson, Texas (Dickinson HS)
Carter, Tucker	6	QB	6-3	225	JrTR	Allen, Texas (Allen HS/Trinity Valley [Texas] CC)
Cavanaugh, William	63	С	6-1	290	FrHS	New Braunfels, Texas (Canyon HS)
Cole, Cody	<i>7</i> 1	OG	6-5	265	FrHS	Fort Myers, Fla. (Bishop Verot HS)
Coleman, Treston	4	RB	5-10	230	FrHS	Frankston, Texas (Frankston HS)
Conque, Zach	2	QB	6-4	220	FrHS	Little Rock, Ark. (Catholic HS)
Cundiff, Parker	46	PK/P	6-1	230	SrSQ	San Antonio, Texas (Warren HS)
Davis, Rileigh	16	WR	5-9	150	FrHS	San Angelo, Texas (Central HS)
Delgado, Alex	77	OT	6-5	305	FrHS	Boerne, Texas (Boerne HS)
Douglas, Drew	32	LB	6-1	220	FrRS	Garland, Texas (Sachse HS)
Evans, Sean	39	LB	6-1	220	FrHS	Duncanville, Texas (Duncanville HS)
Flores, Andy	57	С	6-0	265	FrRS	Austin, Texas (McCallum HS)
Freeman, Brandon	84	WR	5-10	165	So1L	Cameron, Texas (Yoe HS/New Mexico State)
Glasco II, David	11	RB	5-10	200	So1L	San Antonio, Texas (Wagner HS)
Gray, Jordan	88	TE	6-2	245	FrHS	Fort Worth, Texas (Trimble Tech HS)
Grubb, Aaron	26	WR	5-8	170	FrHS	La Vernia, Texas (La Vernia HS)
Grubb, Seth	86	WR	5-9	185	So1L	La Vernia, Texas (La Vernia HS)
Guerrero, Brandon	54	LB	6-1	245	JrTR	Lake Elsinore, Calif. (Lakeside HS/Fullerton [Calif.] JC)
Hadlock, Gage	48	S	5-11	190	FrHS	New Braunfels, Texas (Canyon HS)
Harris, Cody	68	OG/OT	6-5	300	So1L	Spring Branch, Texas (Smithson Valley HS)
Harris, Jarron	90	DE	6-3	230	JrTR	Leander, Texas (Leander HS/Angelo State)
Harrison, Kenny	18	WR	5-9	175	So1L	Linden, Texas (Linden-Kildare HS)
Haynes, Lekenwic	37	DE	6-3	240	Sr1L	Rosenberg, Texas (Terry HS/Mississippi)
Henderson, Dominique	49	DT	6-3	290	SoSQ	San Antonio, Texas (Roosevelt HS)
Hesler, Sean	19	WR	5-11	180	FrRS	Marion, Texas (Marion HS)
Hester, Zach	66	OG/OT	6-4	305	FrHS	Houston, Texas (Aldine HS)
Hicks, Cole	80	WR	6-1	180	Jr1L	Bandera, Texas (Bandera HS/West Texas A&M)
Holmes, Earon	12	WR	6-4	190	So1L	San Antonio, Texas (Brackenridge HS)
Hoog, Patrick	78	OT	6-4	305	SrSQ	Castroville, Texas (Medina Valley HS/Oklahoma State)
Hubble, Cole	83	TE	6-2	235	So1L	Bandera, Texas (Bandera HS)
lanno, Sean	92	PK	6-3	200	So1L	Pflugerville, Texas (Pflugerville HS)
Inskeep, Scott	79	OG	6-4	300	So1L	McAllen, Texas (McAllen HS)
James, Ja'Len	23	СВ	5-9	170	FrHS	Lake Charles, La. (LaGrange HS)
	45	DS	6-0	220	SoRS	Denton, Texas (Guyer HS/Sam Houston State)
Johnson, Drew	70					
Johnson, Drew Johnston, Nic	22	S	6-2	200	So1L	Coppell, Texas (Coppell HS)



# **2012 UTSA FOOTBALL ALPHABETICAL ROSTER**

Name	#	Pos.	Ht.	Wt.	YrExp.	Hometown (High School/Previous School)
King, Brian	10	S	6-1	195	SoTR	Orlando, Fla. (Evans HS/Hutchinson [Kan.] CC)
Kurfehs, Steven	44	LB/S	6-2	225	Jr1L	San Antonio, Texas (O'Connor HS/Eastern New Mexico)
Laufer, Cade	46	TE	6-2	225	FrRS	Houston, Texas (Westside HS)
Leonard, Nate	55	С	6-0	285	So1L	McKinney, Texas (McKinney HS)
<u>Lizcano, Joseph</u>	31	S	5-11	200	So1L	Schertz, Texas (Clemens HS)
Luchnick, Sean	34	S	5-11	200	Sr1L	San Antonio, Texas (O'Connor HS/Penn State)
Mabry, Ashaad	97	DT	6-3	300	So1L	San Antonio, Texas (MacArthur HS)
Mack, Marcellus	9	WR	6-0	195	So1L	Giddings, Texas (Giddings HS)
Macon, Ferrington	58	DT	5-11	290	So1L	Corpus Christi, Texas (Carroll HS)
Martinez, Sal	42	S	6-0	200	FrHS	Edinburg, Texas (Edinburg HS)
Medrano, Jesse	59	DS	5-9	215	So1L	San Antonio, Texas (Jay HS)
Menn, Travis	14	QB	6-4	205	SoSQ	San Antonio, Texas (Roosevelt HS)
Meridith, Wes	29	WR	6-1	175	FrHS	Glendale, Ariz. (Mountain Ridge HS)
Miller, Dalton	56	LB	5-11	220	FrHS	San Antonio, Texas (Warren HS)
Moeller, Jeremiah	85	TE	6-2	245	Jr1L	New Braunfels, Texas (Canyon HS)
Monroe, Josiah	15	WR	5-6	170	So1L	Bastrop, Texas (Bastrop HS)
Morgan, David	82	TE	6-4	245	So1L	Marble Falls, Texas (Marble Falls HS)
Neill, Jason	96	DT	6-2	250	So1L	Flower Mound, Texas (Marcus HS)
Okotcha, Bennett	19	СВ	6-0	175	FrTR	Coppell, Texas (Coppell HS/Oklahoma)
Okotcha, Evans	36	RB	5-9	220	Jr1L	Coppell, Texas (Coppell HS/Portland State)
Polite, Ryan	7	QB	6-1	200	FrRS	DeSoto, Texas (DeSoto HS)
Poullard, Maurice	20	СВ	5-10	175	JrTR	Houston, Texas (Dobie HS/Blinn [Texas] JC)
Reeves, Brandon	53	LB	5-11	220	Sr1L	Santa Clarita, Calif. (Canyon HS/Pierce [Calif.] JC)
Rion, Payton	51	OG	6-3	280	So1L	Bulverde, Texas (Smithson Valley HS)
Ritter, Will	40	DE	6-1	230	Jr1L	Odessa, Texas (Permian HS/Western Illinois)
Roberson, Michael	65	OT	6-3	295	FrRS	Pflugerville, Texas (Pflugerville HS)
Rogers, Cody	43	DE	6-0	240	So1L	San Antonio, Texas (Brandeis HS)
Roper, John	91	DE	5-9	220	So1L	San Antonio, Texas (MacArthur HS)
Rosser, Tre	13	СВ	5-10	170	FrHS	Clarksville, Texas (Clarksville HS)
Rushing, Austin	89	TE	6-1	225	FrRS	San Antonio, Texas (Taft HS)
Sanchez, Mauricio	25	S	6-0	195	So1L	San Antonio, Texas (Warren HS)
Shaw, Nate	27	RB	5-11	230	So1L	Austin, Texas (Anderson HS)
Simmons, John	16	QB	6-2	200	SoSQ	New Braunfels, Texas (New Braunfels HS)
Simpson, CheRod	41	RB	5-10	200	Jr1L	Oakland, Calif. (Bishop O'Dowd HS/Texas A&M-Commerce)
Singletary, Robert	50	DE	6-2	245	SoTR	Kingwood, Texas (Kingwood HS/Baylor)
Soza, Eric	8	QB	6-0	200	Jr1L	Beeville, Texas (Jones HS/Texas State)
Starling, Darrien	24	СВ	5-9	190	So1L	Tyler, Texas (John Tyler HS)
Stern, Kristian	38	P/PK	5-11	175	SoSQ	San Antonio, Texas (Alamo Heights HS)
Stevens, Trevor	87	TE	6-4	245	FrHS	Friendswood, Texas (Friendswood HS)
Swanson, Brent	69	С	5-11	280	FrHS	Corpus Christi, Texas (Carroll HS)
Terry, Blake	52	LB	5-11	220	So1L	Denton, Texas (Guyer HS)
Vaughn, Brian	13	RB	5-6	170	FrHS	Fort Worth, Texas (All Saints HS)
Wade, Triston	14	S	5-11	170	So1L	Tyler, Texas (John Tyler HS)
Walker, Josh	76	OG/OT	6-3	290	SoSQ	League City, Texas (Clear Springs HS)
Ward, Josh	47	P/PK	5-10	225	So1L	Pleasanton, Texas (Pleasanton HS)
Wilburn, Terrance	28	RB	6-0	210	FrRS	San Marcos, Texas (San Marcos HS)
Winter, Dan	95	DE	6-3	245	JrTR	San Jose, Calif. (Willow Glen HS/De Anza [Calif.] JC)
Wood-Dvorak, Christian	30	LB	6-4	210	SoTR	Hallettsville, Texas (Hallettsville HS/Southwestern Assemblies of God)
Wort, Charles	21	S	6-1	200	FrHS	New Braunfels, Texas (New Braunfels HS)
						The state of the s

# Western Athletic Conference

fter completing its 50th year of intercollegiate competition, the Western Athletic Conference continues to evolve and feature some of the nation's best programs. One thing that remains unchanged is the persistent nature of the schools in the WAC to advance their programs to contend at the top levels of the NCAA.

The WAC provides its student-athletes the chance to travel to scenic destinations and gain exposure in some of the nation's most diverse markets. In addition, the WAC's student-athletes work to achieve the highest levels of success with the academic support of their respective institutions.

The WAC has experienced tremendous success over the years. Since 2000, a total of 43 football teams have been invited to bowl games, including more than half of its teams in 2008 with a record-tying five. The conference has sent teams to BCS bowl games three times since 2006. In men's basketball, the WAC has sent at least two teams to the NCAA Tournament in 24 of the past 29 seasons. In baseball, the WAC has boasted two national champions since 2003. In women's basketball, Louisiana Tech basketball has played in all but three NCAA postseason tournaments during its history.

In 2001, the WAC partnered with ESPN for coverage of football and basketball giving the conference national exposure from one of the most respected broadcast entities in the country. The WAC also officially added WAC.tv in 2006 to give fans streaming internet access to many of its postseason championships including volleyball, soccer, swimming and diving, basketball, softball and baseball.

The WAC is the sixth oldest among the nation's 11 Division I-A conferences. Its history traces back to July 27, 1962, when the original six-team league of Arizona, Arizona State, Brigham Young, New Mexico, Utah and Wyoming began competition.

The first championship was held in November 1962, when Arizona won the men's cross country title and New Mexico followed with the first WAC football title. Arizona finished second in the NCAA College World Series and, less than three years later, Arizona State claimed the league's first NCAA title when the Sun Devils won the College World Series trophy. Fresno State was the last WAC school to earn an NCAA team title when it won the College World Series in 2008.

Since 1962, several changes have occurred. UTEP and Colorado State became members in September 1967, while Arizona and Arizona State withdrew on June 30, 1978. The WAC then added San Diego State (1978), Hawai'i (1979) and Air Force (1980). Before 1990, the WAC sponsored championships only in men's sports. However, a merger with the High Country Athletic Conference formed a single conference under one administrative structure, and the 1990-91 athletic year was the first in which both men and women competed under the WAC name. Fresno State was added in 1992, and then in 1996, the women's programs from Air Force and Hawai'i along with six new schools (UNLV, Rice, San Jose State, SMU, TCU and Tulsa) came into the WAC. Air Force, Brigham Young, Colorado State, UNLV, New Mexico, San Diego State, Utah and Wyoming withdrew on June 30, 1999. Nevada (2000), Boise State (2001) and Louisiana Tech (2001) were added while TCU withdrew following the 2000-01 season. In 2005, Idaho, New Mexico State and Utah State joined the WAC after Rice, SMU, UTEP and Tulsa withdrew. Boise State withdrew prior to the 2011-12 season. The current membership began on July 1, 2012 when the WAC added Denver, Seattle, UT-Arlington, UTSA and Texas State to replace withdrawing members, Fresno State, Hawai'i and Nevada.

The WAC has had just six commissioners in its history. Paul Brechler was named the first leader of the conference and held the position from 1962-1968. He was followed by Wiles Hallock (1968-71), Stan Bates (1971-80), Dr. Joe Kearney (1980-94), Karl Benson (1994-2012) and current interim commissioner Jeff Hurd (2012-present).

Presently, the WAC crowns team and individual champions in 19 sports — eight men's and 11 women's. For the men, there are championships in baseball, basketball, cross country, football, golf, tennis, indoor track and field and outdoor track and field. Championships for women are held in basketball, cross country, golf, gymnastics, soccer, softball, swimming and diving, tennis, indoor track and field, outdoor track and field and volleyball.

The WAC office has been located in the Denver area since the conference's inception with the exception of a two-year stay in Phoenix from 1964-66.























# MEET THE STAFF







# LARRY COKER

HEAD COACH
SECOND SEASON
(NORTHEASTERN [OKLA.] St. • 1970)

arry Coker is in his second season as head coach of the UTSA football program and in his fourth year at the school overall.

A two-time national coach of the year, Coker guided UTSA to a 4-6 record in its inaugural season in 2011 despite having a team comprised largely of first- and second-year players. The attention and excitement surrounding the Roadrunners was evidenced by the fan support, as UTSA set NCAA startup program records for opening game (56,743) and season average (35,521) attendance.

Coker has made national headlines program since arriving in the Alamo City in March 2009, bringing unprecedented exposure for the university, athletics department and football program. Numerous national stories and "UTSA Football: The Birth of a Program" — a six-part series that aired on FOX Sports

Larry Coker is a two-time National Coach of the Year.

Southwest — have depicted the former Miami head coach's effort to build an NCAA Division I team from scratch.

The two-time National Coach of the Year has assembled a coaching staff that has more than 100 combined years of experience at the collegiate level.

Coker's first-ever recruiting class made waves, as it featured nine all-state and 28 all-district performers. He followed that by inking two more heralded groups each of the last two Februarys.

The Okemah, Okla., native helped UTSA land an invitation to join the Western Athletic Conference in 2012 and compile future non-conference schedules that include some of college football's heavy hitters.

Coker's expertise was recognized, as he served as an assistant coach for Team Texas under former Dallas Cowboys standout Bill Bates in the 2011 NFL Players Association Game, which featured draft-eligible senior college players.

Before UTSA named Coker its first head coach, he spent two seasons as a college football analyst for ESPN.

> Prior to that, Coker arguably was one of the nation's top head coaches from 2001-06 at the University of Miami (Fla.).

He posted a 60-15 record (.800 winning percentage) in his six seasons, including wins in his first 24 games (first coach since Walter Camp in 1888-89 to do so), and led the Hurricanes to the

2001 National Championship in his first season, becoming just the second coach in NCAA history to do so and the first in 53 years.

Coker was a two-time National Coach of the Year (2001-02), American Football Coaches Association (AFCA) Region Coach of the Year (2001, '05) and Big East Coach of the Year (2001-02) honoree.

He led the Hurricanes to a pair of Bowl Championship Series (BCS) title game appearances, three BCS bowl games,





a total of six bowl contests overall and three consecutive Big East Conference Championships from 2001-03 during his tenure.

Coker has coached 26 first-team All-Americans and 96 first-team all-conference picks during his career and also mentored 73 student-athletes who earned academic all-conference accolades. In fact, his 2005 team graduated all 21 players, a total higher than any other program in the country, and the Hurricanes' 84-percent graduation rate a year earlier was far higher than the national average. His teams annually were honored for their excellence in the

Cok	er's Yea	r-by-Ye	ar Record
YEAR	<b>S</b> снооl	Record	BOWL GAME
2001_	Miami (Fla.) _	12-0	Rose (W)
2002	Miami (Fla.) _	12-1	Fiesta (L)
2003_	Miami (Fla.) _	11-2	Orange (W)
2004	Miami (Fla.) _	9-3	Peach (W)
2005	Miami (Fla.) _	9-3	Peach (L)
2006	Miami (Fla.) _	7-6M	PC Computers (W)
2011_	UTSA	4-6	
Totals	6 seasons	64-21 (.753)	Record: 4-2

# THE LARRY COKER FILE

### **Personal**

Full name: Larry Edward Coker Family: Wife, Dianna; Daughter, Lara

Hometown: Okemah, Okla.

#### **Coaching Career**

Career record: 64-21 (.753) in seven seasons

2009-present: UTSA, head coach 2001-06: Miami (Fla.), head coach

1996-2000: Miami (Fla.), offensive coordinator

1995: Ohio State, assistant coach 1993-94: Ohio State, assistant coach 1990-92: Oklahoma, offensive coordinator 1983-89: Oklahoma State, offensive coordinator

1980-82: Tulsa, offensive coordinator

1979: Tulsa, assistant coach

1977-78: Claremore (Okla.) High School, head coach 1971-76: Fairfax (Okla.) High School, head coach

#### Honors

2002 American Football Monthly National Coach of the Year 2001 AFCA/National Sportscasters & Sportswriters Association National Coach of the Year 2005 AFCA Region 5 Coach of the Year 2001 AFCA Region 2 Coach of the Year 2001-02 Big East Coach of the Year 2002 Eddie Robinson Coach of Distinction

# **Highlights**

- Led Miami (Fla.) to the 2001 BCS National Championship, the first rookie head coach in 53 years and only second ever to lead a team to the title
- First coach since Walter Camp (1888-89) to go undefeated through first 24 games as a head coach
- Has coached 26 first-team All-Americans and 96 first-team all-conference picks
- Also has mentored 73 student-athletes who earned academic all-conference accolades

# **Playing Experience**

1966-69: Northeastern (Okla.) State, defensive back

# **Education**

- Master's degree in guidance counseling and physical education, Northeastern State, 1973
- Bachelor's degree in history, Northeastern State, 1970

classroom by the AFCA.

Coker has been successful in every stop of his 36-year coaching career, including 22 seasons as an assistant at the collegiate level. He has been on college teams that have made a total of 18 bowl appearances and those squads have been victorious 14 times.

He served as Miami's offensive coordinator and quarterbacks coach from 1995-2000 and the Hurricanes won all four of their bowl games during that time.





Larry Coker guided the Miami Hurricanes to the 2001 National Championship, capping a 12-0 season with a 37-14 victory over Nebraska in the Rose Bowl.

Prior to his arrival at Miami, Coker spent two seasons at Ohio State (1993-94) as defensive backs coach. The Buckeyes participated in two bowl games during his tenure and were the 1993 Big Ten Co-Champions.

From 1990-92, he was the offensive coordinator at Oklahoma and the Sooners posted two bowl victories while he was there.

Before heading to Norman, Coker spent seven seasons as the offensive coordinator at Oklahoma State from 1983-89. In his seven seasons with the Cowboys, he coached 1988 Heisman Trophy winner Barry Sanders and the team won four bowl games.

Coker first made the jump to Division I with Tulsa in 1979 as the offensive backfield coach and was promoted to offensive coordinator in 1980 and served in that role for three seasons. The Golden Hurricane won three Missouri Valley Conference Championships during his four-year stay.



Larry Coker and Athletics Director Lynn Hickey pose with a commemorative football at his introductory press conference.

# PROMINENT PLAYERS COACHED

# Miami (1996-2006)

Phillip Buchanon Vernon Carey Ken Dorsey Daniel "Bubba" Franks Joaquin Gonzalez Frank Gore James Jackson Edgerrin James Kelly Jennings William Joseph Andre Johnson K.C. Jones Jerome McDougle Willis McGahee Bryant McKinnie Santana Moss Sinorice Moss Clinton Portis Ed Reed Antrel Rolle Mike Rumph Jeremy Shockey Sean Taylor Jonathan Vilma Reggie Wayne

Vince Wilfork

D.J. Williams Kellen Winslow II Eric Winston

# Ohio State (1993-95)

Joey Galloway Eddie George Terry Glenn Raymont Harris Bobby Hoying Orlando Pace

# Oklahoma (1990-92)

Dewell Brewer Mike Gaddis Cale Gundy

# Oklahoma State (1983-89)

Earnest Anderson Hart Lee Dykes Mike Gundy Barry Sanders Thurman Thomas

# Tulsa (1979-82)

Micheal Gunter Ken Lacy

He graduated with a bachelor's degree in history from Northeastern (Okla.) State University in 1970 and earned his master's in guidance counseling and physical education three years later from the same school.

Coker and his wife, Dianna, are the parents of a daughter, Lara, and they are the grandparents of twin boys, Daniel and Dillon.



The Coker Family: Larry, Tedd Goldmann, Lara Goldmann, Dianna Coker, Daniel & Dillon Goldmann





# KEVIN BROWN

Offensive Coordinator Quarterbacks Second Season (TCU • 2002)

evin Brown is in his first season as offensive coordinator and quarterbacks coach and second season in the Alamo City overall. Brown coached the program's tight ends during the inaugural 2011 season.

The Waco native helped the Roadrunners to a 4-6 record during their inaugural campaign in 2011. The offense averaged 26.6 points and 364.5 yards (144.8 rush/219.7 pass) per game and scored 33 touchdowns last fall. UTSA's tight ends accounted for 262 receiving yards and a pair of TDs, with freshman David Morgan tallying 214 and both scores on 13 catches. The unit also helped the Birds accumulate 1,448 yards and 16 TDs on the ground.



Brown came to UTSA from Texas State, where he served as the Bobcats' receivers coach for the previous four seasons.

Brown helped the Bobcats set numerous school records during his four years in San Marcos. In 2009, wide receiver Da'Marcus Griggs set the newest standard with 80 receptions en route to earning second-team All-Southland Conference honors. All totaled, Brown's wide receivers unit combined to catch 203 passes for 2,657 yards and 21 touchdowns that season.

A year earlier, Cameron Luke was named a third-team All-American after posting 73 receptions for two more records of 1,268 yards and 17 touchdowns. Luke broke his original record that he set in 2007 with 60 catches for 1,035 yards and 12 TDs and was named first-team all-conference.

Brown's corps combined to catch 185 passes for 2,800 yards and 27 touchdowns in 2008, and in 2007, his receivers caught 137 passes for 1,825 yards and 17 scores.

Prior to his tenure at Texas State, Brown was an offensive graduate assistant coach at TCU, his alma mater, for three seasons. Among his responsibilities at TCU were working with the Horned Frogs' offensive linemen, film breakdown

# THE KEVIN BROWN FILE

# **Coaching Career**

**2012-present:** UTSA, offensive coordinator

2011: UTSA, assistant coach

**2007-10:** Texas State, assistant coach **2003-06:** TCU, graduate assistant

### **Playing Experience**

1998-2002: TCU, wide receiver

#### **Education**

- Master's degrees in education administration and liberal arts, TCU
- Bachelor's degree in business management, TCU, 2002

#### <u>Personal</u>

Family: Wife, Erika

of opposing defenses and charting the opposition's defense from the press box on game days.

During his playing career as a wide receiver at TCU from 1998-2002, Brown caught 39 passes for 567 yards, an average of 14.5 yards per reception. He caught a careerhigh 16 passes for 208 yards as a senior in 2002 and also had four touchdown receptions during his career.

Brown was a member of five bowl teams. The Horned Frogs defeated USC, 28-19, at the 1998 Sun Bowl and East Carolina, 28-14, in the 1999 Mobile Alabama Bowl. Brown capped his career as a member of TCU's 2002 Conference USA championship team, which beat Colorado State, 17-3, in the AXA Liberty Bowl.

The Horned Frogs made three more bowl appearances while Brown served on the coaching staff. TCU downed Northern Illinois, 37-7, in the 2006 Poinsettia Bowl and edged lowa State, 27-24, in the 2005 EV1.net Houston Bowl after falling to Boise State by a score of 34-31 in the 2003 Fort Worth Bowl.

Brown graduated from TCU in 2002 with a bachelor's degree in business management and earned his master's degrees in education administration and liberal arts from TCU.

He is married to the former Erika Davis.



Erika and Kevin Brown





# PERRY ELIANO

Special Teams Coordinator
Safeties
Second Season

(Stephen F. Austin • 2000)

erry Eliano is in his second season as an assistant coach at UTSA. He tutors the program's safeties and is in his first year as special teams coordinator.

Eliano helped lead the Roadrunners to a 4-6 record during their inaugural campaign in 2011. The defense allowed just 21.4 points and 126.2 yards rushing per game and forced 21 turnovers (11 fumbles, 10 interceptions), which led to 15 scores. His safeties recovered six fumbles — three by Nic Johnston — and picked off five passes. Additionally, three of the team's top five tacklers were in his unit — Mark Waters (68/2nd), Nic Johnston (59/4th), Mauricio Sanchez (44/5th).



Eliano came to UTSA from Central Arkansas, where he was an assistant coach for defensive backs for five seasons, which was the second of two tenures with the Bears.

Promoted to associate head coach for the 2010 campaign, Eliano mentored 2007 third-team All-America cornerback Tristan Jackson, 2010 Southland Conference co-Freshman of the Year safety Jestin Love and a total of nine all-conference players during his combined seven seasons in Conway. He also attended the NCAA Coaches Academy in Summer 2010.

Prior to his second stint at UCA, Eliano was the secondary coach at Sam Houston State in 2005, where he coached second-team All-Southland cornerback Derrick Harris.

Central Arkansas first hired Eliano in 2003 as the running backs coach and he then moved over to tutor the team's wide receivers the following season.

In those two years, running back Willie Hopson earned first-team All-Gulf South accolades as a true freshman and wide receiver Mike Norvell, UCA's all-time receptions leader, was tabbed second-team All-Gulf South a year later. The Bears ranked among the top 10 in Division II in scoring and total offense in his final campaign.

Eliano began his coaching career as a graduate assistant

# THE PERRY ELIANO FILE

#### Coaching Career

2011-present: UTSA, assistant coach 2010: Central Arkansas, associate head coach 2006-09: Central Arkansas, assistant coach 2005: Sam Houston State, assistant coach 2003-04: Central Arkansas, assistant coach 2001-02: Stephen F. Austin, graduate assistant

# **Professional Players Coached**

Tristan Jackson: Edmonton Eskimos, Saskatchewan Roughriders

### Playing Experience

1996-99: Stephen F. Austin, linebacker/safety

### Education

- Master's degree in secondary education, Stephen F. Austin, 2003
- Bachelor's degree, Stephen F. Austin, 2000

### **Personal**

Family: Wife, Regenia; sons, Amarai and Evan

coach at his alma mater, Stephen F. Austin, from 2001-02. He helped mentor the defensive backs and running backs in those two seasons and four Lumberjacks were honored by the Southland in his two years in Nacogdoches.

A native of Killeen, Eliano was a four-year starter at both safety and linebacker for SFA from 1996-99. He was the team's Defensive Most Valuable Player and leading tackler in both 1998 and '99. Playing strong safety as a senior, he registered a team-high 99 tackles to help guide the Lumberjacks to the Southland Championship and was named all-conference following that campaign. He also was named the Ralph Todd Award (University Outstanding Male Athlete) winner the following spring.

A standout prep defensive back, Eliano was a three-year letterwinner at Ellison High School from 1993-95. He earned all-state honors following his senior season after helping the Eagles reach the Class 5A state quarterfinals.

Eliano earned his bachelor's degree from Stephen F. Austin in 2000 and a master's in secondary education three years later. He and his wife, Regenia, have two sons, Amari and Evan.



The Eliano Family: Regenia, Amari and Perry





# Polo Gutierrez

Assistant Coach
Running Backs
Second Season
(New Mexico State • 2009)

member of the UTSA staff since 2009, former New Mexico State standout Polo Gutierrez is in his second year as the running backs coach.

Gutierrez helped the Roadrunners to a 4-6 record during their inaugural campaign in 2011. The offense averaged 26.6 points and 364.5 yards (144.8 rush/219.7 pass) per game and scored 33 touchdowns last fall. UTSA's running backs accumulated 958 yards and 12 TDs on the ground and 390 yards and a pair of scores through the air. The running backs also posted a pair of 100-yard games, as Evans Okotcha rushed for 106 in the Bacone victory and Brandon Armstrong tallied 105 vs. Minot State.

During UTSA's Fall 2010 practice season, Gutierrez was a graduate assistant coach for the offense where he tutored the running backs.

Gutierrez came to UTSA from New Mexico State, where he was an assistant strength & conditioning coach in 2009. He also served as an assistant coach for a pair of NFL Player Development Camps and coached AAU track & field.

A standout offensive lineman at New Mexico State, Gutierrez attended a tryout for the Buffalo Bills and played for the El Paso Generals of the Indoor Football League in 2009.

Gutierrez was a four-year starter for the Aggies from 2005-08. He began his senior season at right guard but switched to right tackle due to injuries along the offensive line. He finished his career by allowing just three sacks in three seasons.

He started all 13 games at right guard as a junior, helping the offense average 331.9 yards passing and 423.5 total yards (fifth NCAA) per contest. Gutierrez was a part of an offensive line that gave up just 24 sacks on the season.

As a sophomore, Gutierrez started every game at right guard. He helped New Meixico State establish 10 school records, including tying the single-season mark for scoring (374 points). New Mexico State finished third in the NCAA in total offense (475.2 ypg), second in passing offense (399.3 ypg) and 15th in scoring offense (31.2 ppg). The Aggies posted five 400-yard passing games, including three with 500 or more yards, and five 100-yard rushing contests.

He began his career with the Aggies as a defensive lineman, tallying 14 tackles as a freshman.

# THE POLO GUTIERREZ FILE

Coaching Career

**2010-present:** UTSA, assistant coach **2010:** UTSA, graduate assistant

2009: New Mexico State, assistant strength & conditioning coach

**Playing Experience** 

**2005-08:** New Mexico State, defensive/offensive lineman

**Education** 

Bachelor's degree in history, New Mexico State, 2009

Gutierrez won numerous awards during his time in Las Cruces, including 2009 Lifter of the Year and 2007 Heavyweight Lifting Champion at the program's annual Night of Champions.

He was born in Laredo but grew up in Corpus Christi, where he was a three-year starter at Carroll High School. Gutierrez played center, guard and tackle and was an all-district selection as a senior. He also was a district champion and state qualifier in the shot put and discus and was named Tigers Athlete of the Year as a senior.







TONY JEFFERY

Assistant Coach
Wide Receivers
Second Season
(Texas • 2007)

former wide receiver at Texas, Tony Jeffery was hired in January 2010 as an assistant coach at UTSA. He tutors the program's wide receivers.

Jeffery helped the Roadrunners to a 4-6 record during their inaugural campaign in 2011. The offense averaged 26.6 points and 364.5 yards (144.8 rush/219.7 pass) per game and scored 33 touchdowns last fall. UTSA's receivers accounted for 1,541 yards and 11 TDs, including a team-high 578 yards from Kam Jones and 419 by Brandon Freeman. The unit also posted four 100-yard games, including three by Jones.

Jeffery also oversaw the Roadrunners' special teams during the first season. Sean lanno made 11 field goals, including a long of 48, and all 31 of his PATs. Kenny Harrison averaged 26.8 yards per kickoff return with a long of 41, while the unit averaged 23.4 yards per return. The special teams also blocked six kicks, three on field goal attempts.



The Houston native served as a quality control coach from 2006-09 for head coach Mack Brown. During his four-year tenure on the Forty Acres, the Longhorns qualified for four consecutive bowl games and finished ranked in the top 10 three times.

In 2006, Texas won the Alamo Bowl against Iowa and finished No. 13 in both The Associated Press and USA Today Coaches Polls. A year later, the Longhorns captured the Holiday Bowl against Arizona State and ended the season at No. 10 in both polls. The Longhorns won the Fiesta Bowl over Ohio State to finish the 2008 campaign with a 12-1 record, fourth in The AP Poll and third in the Coaches Poll. In 2009, UT finished as the Bowl Championship Series runner-up after a loss to Alabama.

Jeffery was a four-year letterwinner at wide receiver for the Longhorns from 2001-04, where he caught 57 passes for

# THE TONY JEFFERY FILE

### **Coaching Career**

2010-present: UTSA, assistant coach 2006-09: Texas, quality control coach

#### **Professional Players Coached**

- Quan Cosby: Cincinnati Bengals, Denver Broncos, Indianapolis Colts (Free Agent)
- Hunter Lawrence: Tampa Bay Buccaneers (Free Agent)
- Aaron Ross: Jacksonville Jaguars, New York Giants (First Round)
- Jordan Shipley: Cincinnati Bengals (Third Round)
- Limas Sweed: Pittsburgh Steelers (Second Round)

# **Playing Experience**

2000-04: Texas, wide receiver

#### Education

Bachelor's degree in education/youth & community studies, Texas, 2007

### **Personal**

Family: Wife, Connie; Son, Justus

714 yards (12.5 ypc) and six touchdowns and carried 25 times for 127 yards and a score in his career. The Klein Forest High School product also was a special teams standout, as he blocked four punts, returning two for TDs, and served as the holder.

Jeffery started all 12 games as a senior in 2004, hauling in 33 passes for 437 yards — both team highs — and three TDs and rushing seven times for 47 yards and a score to help UT to a 11-1 record capped by a 38-37 Rose Bowl victory against Michigan. He had eight receptions for 91 yards and a TD as a junior and earned the "Whatever It Takes" Award after helping the Longhorns to a 10-3 season.

As a sophomore, Jeffery caught 11 passes for 112 yards and a score, as Texas posted an 11-2 record and a Cotton Bowl win against LSU. In 2001 as a redshirt freshman, he shared UT's Most Improved Offensive Player Award after tallying 74 receiving yards and a TD on five catches to help the Longhorns to an 11-2 ledger and a victory over Washington in the Holiday Bowl.

Jeffery and his wife, Connie, have a son, Justus.



The Jeffery Family: Tony, Justus and Connie





# **NATHANIEL JONES**

Assistant Coach
Cornerbacks
Second Season
(Louisiana-Monroe • 2000)

athaniel Jones is in his second season as an assistant coach at UTSA, where he tutors the team's cornerbacks.

Jones helped lead the Roadrunners to a 4-6 record during their inaugural campaign in 2011. The defense allowed just 21.4 points and 126.2 yards rushing per game and forced 21 turnovers (11 fumbles, 10 interceptions), which led to 15 scores. Jones' unit broke up eight passes and Darrien Starling had a pair of Interceptions.

Jones came to San Antonio after spending two seasons as an assistant coach at Midwestern State in Wichita Falls. He was in charge of the program's secondary and helped the



Mustangs win 17 games and a Lone Star Conference South Division title during his tenure. Four of his defensive backs were honored as all-conference, including secondteam All-American and 2009 Lone Defensive Star Back of the Year Micah Hill, in his two years with the program.

In 2010, Midwestern State posted an 8-4 record, including a perfect 5-0 mark at home. Jones

helped the Mustangs' defense record 16 picks, including a team-high three by Neiko Conway.

In his first season with the Mustangs, the defense intercepted 16 passes, including four by Hill, which was tied for third most in the Lone Star Conference. Midwestern State posted a 9-3 record and shared the Lone Star South Division crown with a 4-2 mark. The Mustangs advanced to the NCAA Division II playoffs where they lost to No. 18 Abilene Christian in the first round, 24-21.

Hill, a cornerback, was named second-team Daktronics All-American and Lone Star co-Defensive Back of the Year, and he earned first-team all-conference honors along with safety Danny Jackson. Additionally, cornerback Brandon Williams picked up honorable mention accolades from the league.

# THE NATHANIEL JONES FILE

### **Coaching Career**

2011-present: UTSA, assistant coach 2009-10: Midwestern State, assistant coach

**2006:** Northwestern State, assistant coach **2005:** St. Francis (III.), assistant coach

**2003-04:** Reagan (Houston) High School, assistant coach **2001-02:** Clark (New Orleans) High School, head coach

# **Playing Experience**

1996-99: Louisiana-Monroe, linebacker/defensive back

#### **Education**

Bachelor's degree in general studies/social science, Louisiana-Monroe, 2000

#### Persona

Family: Wife, Jaclyn; Daughter, Alonah

Prior to his tenure at Midwestern State, Jones spent one year as a scout and organized camps for NFL Europe.

Jones spent the previous season as an assistant coach at Northwestern State, where he was in charge of the cornerbacks.

He broke into college coaching with St. Francis (III.) as an assistant coach in 2005.

A former four-year letterwinner at Louisiana-Monroe from 1996-99, Jones played cornerback, safety and outside linebacker for the Warhawks. The New Orleans, La., native was named team captain as a senior.

He earned his bachelor's degree in general studies/ social science from ULM in 2000 and then entered the coaching field at the prep level in Louisiana.

Jones became the youngest head coach in the state when he was tasked to lead Joseph S. Clark High in New Orleans. He guided the Bulldogs to their first postseason appearance in more than 10 years.

Jones then spent two seasons as an assistant coach in charge of linebackers at Reagan High in Houston before moving into the college ranks.

Jones is married to the former Jaclyn Bernard and the couple has a daughter, Alonah.



The Jones Family: Nathaniel, Alonah and Jaclyn





# JIM MARSHALL

**Assistant Coach** Offensive Line Second Season (Tennessee-Martin • 1971)

coaching veteran for more than four decades, including nine years as a head coach, Jim Marshall was hired in March 2010 as an assistant coach. He tutors the program's offensive line.

Marshall helped the Roadrunners to a 4-6 record during their inaugural campaign in 2011. The offense averaged 26.6 points and 364.5 yards (144.8 rush/219.7 pass) per game and scored 33 touchdowns last fall. The offensive line helped pave the way for 1,448 yards and 16 scores on the ground and allowed just 16 sacks.



Marshall came to UTSA from Incarnate Word, where he served as offensive coordinator and offensive line coach for the Cardinals from 2007-09. He helped UIW to a 5-5 record in its inaugural 2009 season. Marshall was the first assistant coach hired at UIW in the Summer 2007 and was instrumental in the development of the Division II program.

Prior to joining the UIW staff, Marshall was an assistant coach at Alabama State in 2005.

Marshall was the head coach at Richmond from 1989-94. In 1992, he guided the Spiders to a 7-4 record, which was a five-win improvement from the previous year. He was named the Yankee Conference Coach of the Year and also received the Richmond Touchdown Club Coach of the Year award following that season. Marshall also was the head coach at Tennessee-Martin (UTM) from 1998-99.

Marshall was an assistant coach at Arkansas State in 2001 and Wyoming in 2000.

He spent two seasons at Memphis as an assistant coach, helping the Tigers pull off an 21-17 upset at No. 6 Tennessee in his second season in 1996.

After spending his first few seasons as a prep coach, Marshall moved into the college ranks as an assistant coach at North Alabama in 1977 before heading to his alma mater, Tennessee-Martin, as offensive coordinator in 1978.

# THE JIM MARSHALL FILE

### **Coaching Career**

2010-present: UTSA, assistant coach

2007-09: Incarnate Word, offensive coordinator

2005: Alabama State, assistant coach 2001: Arkansas State, assistant coach

2000: Wyoming, assistant coach

1998-99: Tennessee-Martin, head coach

**1995-97:** Memphis, assistant coach 1989-94: Richmond, head coach

1988: Tulane, assistant coach

1987: Louisiana Tech, offensive coordinator

**1986:** UTEP, offensive coordinator

1979-85: Richmond, offensive coordinator

1978: Tennessee-Martin, offensive coordinator

1977: North Alabama, assistant coach

# **Professional Players Coached**

- Adam Goldberg: Minnesota Vikings, St. Louis Rams
- Matt Joyce: Arizona Cardinals, Dallas Cowboys, Detroit Lions, Seattle Seahawks

# **Playing Experience**

1969: Tennessee-Martin 1966-68: Bowling Green

# **Education**

Bachelor's degree in education, Tennessee-Martin, 1971

# Personal

Family: Wife, Kay; Sons, Eddie and Greg; Daughter, Nicole

Marshall was offensive coordinator at Richmond from 1979-85, UTEP in 1986 and Louisiana Tech in 1987. He spent one season as an assistant coach at Tulane before he was named head coach at Richmond in 1989.

A native of Crestline, Ohio, Marshall played football (center) and baseball (catcher) at Bowling Green from 1966-68 and UTM in 1969, where he was a Small College All-America catcher. He earned his bachelor's degree in education from Tennessee-Martin in 1971.

Jim and his wife, Kay, have two sons, Eddie and Greg, and one daughter, Nicole.



Jim and Kay Marshall





# **NEAL NEATHERY**

Defensive Coordinator Linebackers Second Season (Wheaton • 1993)

coaching veteran for nearly two decades, Neal Neathery was hired in March 2010 as UTSA's defensive coordinator and linebackers coach.

The Stillwater, Okla., native helped lead the Roadrunners to a 4-6 record during their inaugural campaign in 2011. The defense allowed just 21.4 points and 126.2 yards rushing per game and forced 21 turnovers (11 fumbles, 10 interceptions), which led to 15 scores. Two of the team's top three tacklers were linebackers — Brandon Reeves (69), Steven Kurfehs (61) — and the unit combined for 190 tackles, including 16 for loss and 8.5 sacks, two interceptions (one TD), a pair of fumble recoveries and seven guarterback hurries.



Neathery came to UTSA from Drake, where he served as assistant head coach, defensive coordinator and linebackers coach under head coach Chris Creighton from 2008-09. During his two seasons in Des Moines, lowa, the Bulldogs posted a 14-8 record and, as defensive coordinator, he guided the Bulldogs to the top 12 in four defensive categories in the final 2009 NCAA Football Championship Subdivision statistics. Drake ranked No. 2 in tackles for loss, averaging 8.8 per game; No. 5 in quarterback sacks, averaging 3.3 per contest; No. 8 in rushing defense, allowing just 90.6 yards per outing and 12th in total defense limiting opponents to 276.5 yards per game. Current UTSA defensive graduate assistant coach Benny Morrison was a standout linebacker for Neathery's defense both seasons.

In 2009, Drake matched the best nine-game start in school history (8-1) en route to an 8-3 record and the Bulldogs also finished second in the Pioneer Football League with a 6-2 ledger. Neathery's defense held opponents to 17.1 points per game and posted 39 sacks, eight interceptions and a pair of shutouts.

In his first season, the Bulldogs allowed just 17.8 points and 266.3 yards per contest and registered 14 picks and three white-washings in a 6-5 campaign.

He was the associate head coach at Wabash College from 2001-07 and was named the 2007 American Football Coaches Association NCAA Division III Assistant Coach of

# THE NEAL NEATHERY FILE

### **Coaching Career**

2010-present: UTSA, defensive coordinator

2008-09: Drake, assistant head coach/defensive coordinator2001-07: Wabash (Ind.) College, associate head coach/defensive coordinator

**1997-2000:** Ottawa (Kan.), defensive coordinator **1994-96:** Sterling (Kan.) College, defensive coordinator

### **Playing Experience**

1989-93: Wheaton (III.), defensive end

# **Education**

- Master's degree in health & human performance, Fort Hays State, 1995
- Bachelor's degree in business/economics and bible and theology, Wheaton, 1993

#### Personal

**Family:** Wife, Rebecca; Sons, Parker and Michael; Daughter, Hannah

the Year. With Neathery serving as defensive coordinator and linebackers coach, Wabash ranked fourth in NCAA Division III in total defense in 2003, No. 3 in scoring defense in 2005 and No. 8 in quarterback sacks in 2007.

Neathery was defensive coordinator at Ottawa (Kan.) University from 1997-2000. The Braves compiled a 32-7 record and won the Kansas Collegiate Athletic Conference championship in 1997 and 2000 en route to competing in the NAIA playoffs

He began his college football coaching career at Sterling (Kan.) College, where he served as defensive line coach in 1994 and linebackers coach in 1995 before being promoted to defensive coordinator in 1996.

A 1993 graduate of Wheaton (III.) College, he was a four-year starter at defensive end from 1989-93. Neathery served as a captain his senior year and also earned the James Parmalee Most Respected Player Award.

He earned his bachelor's degree in business/economics and bible & theology from Wheaton in 1993 and a master's degree in health and human performances from Fort Hays State in 1995.

He and his wife, Rebecca, have two sons, Parker and Michael, and a daughter, Hannah.



The Neathery Family: Parker, Neal, Hannah, Rebecca and Michael





CHARLIE REEVE

Assistant Coach
Tight Ends
First Season
(Texas State • 2004)

harlie Reeve is in his first year as an assistant coach at UTSA, where he tutors the program's tight ends.

Reeve comes to the Alamo City from Odessa, Texas, where he served as the passing game coordinator and assistant coach for wide receivers under head coach Gary Gaines at Permian High School. He helped the Panthers to a 6-5 record and the bi-district round of the 2011 Class 5A playoffs and two of his receivers were named all-district.

The Victoria native spent five years at Texas State serving in several different capacities. He was an assistant coach from 2007-10, overseeing the running backs for all four years. Reeve helped the offense finish seventh in the Football Championship Subdivision (FCS) in scoring (38.3 ppg) and eighth in total offense (460.2 ypg) in 2008 and 12th in total offense (422.2 ypg) the following season. He helped tutor Bobcats running backs to five All-Southland Conference honors.

Reeve was named Texas State's interim head coach from December 2010-January 2011 before moving into the director of operations position until July 2011.

He spent one season as the offensive graduate assistant coach at Rice in 2006, where he helped tutor All-America wide receiver Jarret Dillard. He helped lead the Owls to a 7-6 record, a runner-up finish in Conference USA with a 6-2 mark and to the New Orleans Bowl, the program's first bowl in 45 years (1961 Bluebonnet Bowl). Rice's revival in 2006 was the second-best turnaround among Football Bowl Subdivision (FBS) schools.

Reeve was the quarterbacks coach at Bay City High School in 2004, where he helped the Black Cats to a 9-2 record, co-district championship and the area round of the Class 4A playoffs. His quarterback garnered all-district accolades.

He also was the defensive ends and receivers coach at Cuero High School in 2005, where he helped guide the Gobblers to a 13-1 record, the district title and the state semifinal round of the Class 3A playoffs. One of his defensive ends was tabbed all-state and the district's defensive player of the year, while two others were picked all-district.

Reeve was a record-setting quarterback at Pearl River (Miss.) Community College from 2000-01. He led the nation in passing and total offense en route to earning first-team NJCAA All-American and Region XIII Player of the Year honors as a sophomore in 2001. He also was the conference player

# THE CHARLIE REEVE FILE

# **Coaching Career**

**2012-present:** UTSA, assistant coach

2011: Odessa Permian High School, assistant coach,2011 (February-July): Texas State, director of operations

2010-11 (December-January): Texas State, interim head coach

2007-10: Texas State, assistant coach

2006: Rice, graduate assistant coach

2005: Cuero High School, assistant coach

**2004:** Bay City High School, assistant coach **2002-03:** Texas State, student assistant coach

### **Playing Experience**

2002: Texas State, quarterback

2000-01: Pearl River (Miss.) Community College, quarterback

#### Education

Bachelor's degree in exercise sports science, minor in history, Texas State, 2004

#### Personal

Family: Wife, Courtney; Sons, Ryder and Bear

of the year, the league's offensive MVP and the runner-up for the NJCAA Player of the Year that season. He broke seven school passing records during his career with the Wildcats.

Reeve signed to play at Texas State in 2002, but suffered a career-ending injury. He was asked to stay on as a student assistant coach, where he worked with the defensive backs in 2003 and the quarterbacks and wide receivers the previous season.

Reeve earned a bachelor's degree in exercise sports science with a minor in history from Texas State in 2004.

Reeve and his wife, Courtney, have two sons, Ryder and Bear.



The Reeve Family: Courtney, Ryder, Bear and Charlie





Eric Roark

**Assistant Coach Defensive Line Second Season** (SE Oklahoma St. • 1984)

veteran of the collegiate coaching ranks for nearly three decades and a knowledgeable recruiter for more Athan 20 years, Eric Roark was hired in April 2009 as one of UTSA's first assistant football coaches. He tutors the program's defensive linemen.

Roark helped lead the Roadrunners to a 4-6 record during their inaugural campaign in 2011. The defense allowed just 21.4 points and 126.2 yards rushing per game and forced 21 turnovers (11 fumbles, 10 interceptions), which led to 15 scores. Roark's defensive linemen registered 156 tackles, including 27 for loss and 15.5 sacks, broke up or deflected 19 passes and posted



19 passes and posted 13 quarterback hurries. Marlon Smith led the team with eight sacks, while Jason Neill had one of the team's two interception returns for a touchdown, a 67-yarder in the season finale against Minot State.

In his first year in the Alamo City, Roark was instrumental in helping the program sign its first-ever recruiting class. The group featured nine all-state and 28 all-district performers. The second class included nine all-state and 25 alldistrict players. He also was influential in helping former UTSA track & field All-American Teddy Williams ink a free-agent

contract with the Dallas Cowboys in July 2010.

He was an assistant coach at SMU for six seasons (2002-07) and spent 2008 as the defensive coordinator at Grand

Prairie High School.
While at SMU, Roark coached the secondary and defensive ends, coordinated special teams and also served as recruiting coordinator for four seasons. Under his tutelage, the punt team finished second in the nation in 2007 and he coached All-Conference USA punter Thomas Morstead (a fifth-round draft pick by the New Orleans Saints in 2009), linebacker Justin Rogers (a sixth-round draft pick by the Dallas Cowboys in 2007) and defensive end Cory Muse. He was named the fifth-best non-BCS recruiter in the country by Rivals. com in 2005.

Roark spent the 2001 season at Tennessee under former head coach Phillip Fulmer, where he served as a graduate assistant in football administration. He helped the Volunteers win the Southeastern Conference East Division Championship

and Citrus Bowl that year.

Prior to his time in Knoxville, he coached defensive backs and was the recruiting coordinator at Tennessee Tech from 1997-2000 under current Atlanta Falcons head coach Mike Smith, wide receivers at Middle Tennessee from 1989-97 and defensive backs and wide receivers at Murray State in 1987-88.

He began his collegiate coaching career as the

# THE ERIC ROARK FILE

### Coaching Career

**2009-present:** UTSA, assistant coach

**2008:** Grand Prairie High School, defensive coordinator

**2004-07**: SMU, assistant coach/recruiting coordinator

2002-03: SMU, assistant coach **2001:** Tennessee, graduate assistant

1997-2000: Tennessee Tech, assistant coach/recruiting

1989-97: Middle Tennessee, assistant coach

1987-88: Murray State, assistant coach

1986: Iowa State, graduate assistant

1985: San Diego State, graduate assistant

**1984:** Southeastern Oklahoma State, assistant coach

### Professional Players Coached

- Corey Chamblin: Baltimore Ravens, Denver Broncos, Green Bay Packers, Indianapolis Colts, Jacksonville Jaguars, Tampa Bay Buccaneers (Free Agent)
- Bryan McCann: Baltimore Ravens, Dallas Cowboys, Oakland Raiders (Free Agent)
- Thomas Morstead: New Orleans Saints (Fifth Round)
- Justin Rogers, Dallas Cowboys, Kansas City Chiefs, New England Patriots (Sixth Round)
- Joshua Symonette: Washington Redskins (Free Agent)
- Teddy Williams: Dallas Cowboys (Free Agent)

### Playing Experience

1979-82: Oklahoma State, defensive back

#### Education

- Master's degree in sport management, Tennessee, 2001
- Master's degree in health, physical education and recreation, Middle Tennessee, 1996
- Bachelor's degree in health, physical education and recreation, Southeastern Oklahoma State, 1984

### Personal

Family: Wife, Connie; Sons, Ben and Nick

linebackers coach at Southeastern Oklahoma State in 1984

followed by one-year stops as a graduate assistant at San Diego State (1985), also under Smith, and lowa State (1986).
Roark earned three letters as a defensive back at Oklahoma State from 1979-82 under Jimmy Johnson.
He earned his bachelor's degree in health, physical education and recreation from Southeastern Oklahoma State in 1984 and received master's degrees in the same discipline from Middle Tennessee in 1996 and a second in sport management from Tennessee five years later.

Roark and his wife, Connie, have two sons, Ben and Nick.



**Eric and Connie Roark** 





JEFF BOWEN

**Graduate Assistant Coach** Offense **Second Season** 

(Texas State • 2008)

eff Bowen is in his second year as UTSA's graduate assistant coach for offense. He works with the offensive line and helps the offensive staff. Bowen is responsible for breaking down, organizing and analyzing opponents' film, instructing the scout team, generating practice schedules and scripts and assisting with the recruiting process.

Bowen helped the Roadrunners to a 4-6 record during their inaugural campaign in 2011. The offense averaged 26.6 points and 364.5 yards (144.8 rush/219.7 pass) per

game and scored 33 touchdowns last fall.

Bowen came to UTSA from Texas State, where he was a graduate assistant coach during the 2010 campaign. He assisted with the offensive line and was responsible for the

centers and guards.

The North Richland Hills, Texas, native was an offensive lineman at Texas State from 2007-08. As a senior, Bowen earned first-team All-Southland Conference and honorable mention Football Championship Subdivision (FCS) All-America ccolades and also collected the Bobcats' John O'Hara Outstanding Offensive Lineman Award. He also was a member of the Southland Commissioner's Academic Honor Roll in 2007 and 2008.

He earned a bachelor's degree in business administration with a concentration in management from Texas State in 2008 and currently is pursuing a master's degree in curriculum and

instruction from UTSA.

Bowen was a three-year letterwinner at Birdville High School near Fort Worth from 2001-03. A two-year team captain, he earned first-team all-district honors as a senior and was an honorable mention selection as a junior.



MATTHEW KRAFT

**Graduate Assistant Coach** Defense

First Season

(Wabash • 2010)

atthew Kraft is in his first year as a graduate assistant coach at UTSA, where he works with the safeties and assists the defensive staff. He is responsible for breaking down and organizing opponents' film', instructing the scout team, generating practice schedules and scripts

and assisting with the recruiting process.

Kraft came to UTSA from his alma mater, Wabash College, where he spent the 2011 seasons as an assistant coach. He tutored the linebackers and helped lead the Little Giants to a 12-1 record, including winning the North Coast Athletic Conference (NCAC) title with a perfect 6-0 mark. Wabash advanced to the 2011 NCAA Division III quarterfinal round and all three of his linebackers earned all-conference accolades, including AFCA All-American C.J. Gum and NCAC Newcomer of the Year A.J. Akinribade, who both were first-team selections.

A standout linebacker for Wabash from 2005-09, Kraft was a two-time all-conference performer for the Little Giants. As a senior team captain in 2009, Kraft registered 54 tackles, including four for loss, one interception and a fumble recovery for a touchdown. As a junior, Kraft recorded 86 tackles, including 7.5 tackles for loss and a pair of sacks, and two interceptions, one of which was returned for a TD, en route to garnering second-team all-conference honors. He started every game as a strong safety in 2006, finishing second on the team in tackles with 78 and grabbing a pair of interceptions, one of which resulted in a score. He played in seven games at linebacker and on special teams as a freshman.

A native of Newburgh, Ind., Kraft earned his bachelor's degree in Spanish from Wabash in 2010.



BENNY MORRISON

**Graduate Assistant Coach** Defense First Season (Drake • 201<u>1)</u>

enny Morrison is in his first year as graduate assistant coach for the defense, where he works with the defensive linemen and assists the defensive staff. He is responsible for breaking down and organizing opponents' film, instructing the scout team, generating practice schedules and scripts and assisting with the recruiting process.

Morrison came to UTSA from Montana State, where he spent the 2011 season as the special teams intern coach. He helped the Bobcats to a 10-3 record, the Big Sky Championship and the quarterfinal round of the NCAA Division I Football Championship Subdivision (FCS) playoffs.

The Lincolnshire, Ill., native was a four-year letterwinner at Drake from 2007-10, where he played linebacker for current UTSA defensive coordinator Neal Neathery. He garnered second-team All-Pioneer Football League and conference allacademic team honors, was an Allstate AFCA Good Works Team finalist and won the team's Torchbearer Award voted on by players and coaches as team's top leader as a senior. Morrison ranked second on the team with 71 tackles (39 solo), including 5.5 for loss and a pair of sacks. He also had a 95-yard interception return for a touchdown and a fumble recovery to help the Bulldogs to a 7-4 record. The co-captain picked up Pioneer League co-Defensive Player of the Week accolades and was an honorable mention FCS Defensive Linebacker of the Week pick.

As a junior, Morrison was an honorable mention all-conference and academic honor roll selection. He ranked fourth on the squad with 75 stops (35 solo), including 14.5 for 48 yards in loss and 4.5 sacks. He blocked two kicks, forced and recovered three fumbles and intercepted one pass to help Drake to an 8-3 record. As a sophomore he led the Bulldogs in tackles with 55 and he topped the Pioneer League with 87 stops and three fumble recoveries as a freshman in 2007.

Following his playing career, Morrison was a student intern with Drake during the Spring 2011 season, where he assisted with the linebackers, defensive scout team and official recruiting visits.

Morrison earned his bachelor's degree in education from Drake in May 2011.





ADAM CAIN

Team Operations Coordinator (Texas A&M • 2010)

dam Cain is in his first year as Team Operations Coordinator at UTSA. He is responsible for coordinating team travel, oncampus recruiting visits, the walk-on program and housing and meal programs for student-athletes. He also assists with summer camps, overseeing the program's compliance paperwork, scheduling and organizing community service outings and serving as the NFL and high school coaches liaison.

Cain previously was UTSA's Facilities Coordinator from July 2011-February 2012 before moving into his current role.

The Georgetown, Texas, native completed an internship with the Dallas Cowboys Event Operations Department during Fall 2010.

Cain earned his bachelor's degree in sports management from Texas A&M in 2010.



CHARLIE DUDLEY

Head Strength & Conditioning Coach (Oklahoma State • 1994)

harlie Dudley is in his third year as UTSA's head strength & conditioning coach where he oversees the strength training of the Roadrunners' 17 intercollegiate sports.

Dudley came to UTSA from Southeastern Louisiana, where he served as Director of Sports Performance. Prior to his tenure in Hammond, he was an assistant strength & conditioning coach for one year at Kansas.

The Tulsa, Okla., native spent 10 years as the head strength & conditioning coach at Southern Mississippi, where he oversaw strength & conditioning programs for all 16 sports. He directed, instructed and oversaw one full-time and two graduate assistant coaches and several interns. He also was responsible for the design of Southern Miss' state-of-the-art strength training facility, a \$300,000 project located in the Southern Miss Athletic Center.

During his tenure with the Golden Eagles football team, Dudley was a part of three Conference USA Championships (1997, 1999, 2003) and Southern Miss played in nine bowl games, including six victories. He also helped in the strength & conditioning of the softball program that won four C-USA Championships and participated in the College World Series in 1999 and 2000, the 2000-01 C-USA Champion men's basketball team and the 2003 C-USA Champion baseball squad.

Dudley began his career as a student assistant at Oklahoma State before being promoted to assistant strength & conditioning coach following his graduation in 1994. While in Stillwater, he was part of a program that claimed 29 conference championships and five NCAA titles.

He also worked as an assistant sports performance director with Velocity Sports Performance, a Houston-based center that provided comprehensive strength training and conditioning programs for youth, student-athletes, adults, elite/professional athletes and various sports teams.

Dudley received his bachelor's degree from Oklahoma State in 1994. He is a certified member of the Collegiate Strength and Conditioning Coaches Association (CSCCA), the National Strength and Conditioning Association (NSCA) and USA Weightlifting. He is recognized by both CSCCA and NSCA as a certified strength & conditioning coach and also is a certified member in adult CPR/AED/First Aid by the American Red Cross.

He has worked numerous camps across the country, including the Kansas and Southern Miss Football Camps, the Columbia (Fla.) High School Sports Performance Camps, Velocity Sports Performance Camps and Oklahoma State camps for football, baseball, basketball and wrestling.

Dudley is married to the former Jessica Huerta of Houston. They are the proud parents of a late daughter, Jordan Nevaeh, and a son, Tyson Alexander.



SHANE ELDER

Director of Operations (Texas A&M • 2000)

hane Elder was hired in October 2009 as UTSA's Director of Football Operations. He is responsible for coordinating team travel, on-campus recruiting visits, the walk-on program and housing and meal programs for student-athletes, assisting with summer camps, overseeing the program's compliance paperwork, scheduling and organizing community service outings and serving as the NFL and high school coaches liaison.

Elder came to UTSA from Texas A&M, where he served as the football program's administrative assistant for recruiting for seven years. During his time with the Aggies, the Katy native was a part of three bowl teams — the 2005 Cotton Bowl, 2006 Holiday Bowl and 2007 Alamo Bowl.

He previously worked with the Dallas Mavericks of the NBA, completing an internship with the corporate communications Department in Summer 2003.

Elder graduated from Texas A&M in 2000 with a bachelor's degree in kinesiology and he earned a master's degree in sport management in 2002. While attending graduate school, he worked in the Texas A&M Athletics Department's Marketing and Promotions office for two years.





LARA GOLDMANN

Administrative Associate (Oklahoma State)

ara Goldmann is in her fourth year as the administrative associate for football.

Before coming to UTSA, Goldmann worked for Marriott Hotels & Resorts, where she opened properties across the country. She earned her bachelor's degree from Oklahoma State.

A native of Okemah, Okla., Goldmann is the daughter of head coach Larry Coker and his wife, Dianna.

She is married to Ted Goldmann and the couple has twin sons, Daniel and Dillon.



JERRY GREESON

Associate AD/ Athletic Medicine (Texas • 1981)

erry Greeson enters his 24th year at UTSA and 23rd as the Roadrunners' head athletic trainer. Greeson, who also serves as the associate athletics director for athletic medicine, oversees the daily operations of the training room, including staffing and coordinating medical care for more than 300 student-athletes.

He is in his third year as the head trainer for the football program. Greeson is certified MEd, ATC and LAT.

Greeson, who is originally from Austin, received his bachelor's of science degree from the University of Texas at Austin in 1981 and went on to receive his master's degree from Southwest Texas State University (now Texas State).

Prior to coming to UTSA, Greeson was the athletic trainer for Westlake High School in Austin for six years.

His personal interests include hunting, fishing and SCUBA diving.



BRIAN HERNANDEZ

Associate Athletics
Communications Director
(Kansas State • 1999)

ired in May 2006, Brian Hernandez is in his seventh year as associate athletics communications director at UTSA. Hernandez is the primary communications contact for the Roadrunners' football (players), men's and women's cross country and men's and women's track & field programs in addition to serving as the editor and new media liaison for the school's official athletics website, goUTSA.com.

He has more than a decade of athletics communications experience, with stops at the University of Texas at Austin (2000-03), California State University at Fresno (2000) and Kansas State University (1998-99). Prior to his arrival at UTSA, Hernandez spent three years managing a private business in Kansas City, Mo.

The 38-year-old native of Olathe, Kan., has worked multiple conference and NCAA Championship events as well as nine bowl games (four Alamo/three Cotton/two Holiday). He is a member of the College Sports Information Directors of America (CoSIDA) and several of his publications have been honored for excellence by CoSIDA, including the 2000 Fresno State baseball game program, which was tabbed "Best In The Nation."

Hernandez served as the local media services director for the 2011 NCAA Women's Volleyball Championship, as well as the 2006, '07 and '09 Southland Conference Volleyball Tournaments. He also was the assistant media services liaison at the 2011 NCAA Men's Basketball Southwest Regional, 2010 Women's Final Four, 2008 Men's Final Four and 2007 NCAA Men's Basketball South Regional.

Hernandez began his tenure at UT-Austin in June 2000 as a media relations assistant. In that role, he was the primary contact for the Longhorns' men's track & field team and secondary contact for UT's nationally-ranked football program. He also served as the assistant media director for the 74th Annual Clyde Littlefield Texas Relays. A year later, he was promoted to assistant media relations director and was instrumental in the department's August 2001 launch of MackBrown-TexasFootball.com.

He arrived in Austin after serving as a media relations assistant at Fresno State in Spring 2000. Hernandez coordinated the day-to-day publicity of the Bulldogs' nationally-ranked baseball and women's soccer squads. He also was the media director for the 22nd Annual Pepsi/Johnny Quik Baseball Classic.

At Kansas State, Hernandez was responsible for the publicity of Wildcats' rowing team and also assisted with media relations for all home football, basketball and baseball events.

He earned his bachelor's degree in print journalism with an emphasis in business administration from K-State in December 1999.



RHODIE MOSS

Assistant Athletic Trainer (Texas State • 2005)

esley "Rhodie" Moss, MS, ATC and LAT, is in his fifth year as an assistant athletic trainer at UTSA. He is the head athletic trainer for men's basketball and the assistant with football.

Moss came to UTSA from BYU, where he was a graduate assistant athletic trainer for the Cougars football, tennis and track & field teams.

He received his bachelor's degree in exercise sports science with an emphasis in athletic training from Texas State University in 2005 and his master's degree in the same field from BYU in 2007.

Moss is a native of McAllen, Texas, where he attended Sharyland High School.





TRAVIS REUST

Associate Strength & Conditioning Coach (East Central • 2000)

ravis Reust is in his second year as associate director of strength & conditioning at UTSA. He works with the Roadrunners football, men's basketball, track & field and soccer programs. Reust previously spent four years at his alma mater, East Central (Okla.), as director of strength & conditioning. He was the athletics department's first full-time strength & conditioning coach, a position created to enhance Tigers athletics. Reust was responsible for designing and implementing the strength & conditioning programs for all ECU sports.

The Oklahoma City native's leadership spearheaded the Tigers' new strength & conditioning facility, the Pat O'Neal Center, which was labeled one of the best in NCAA Division II athletics.

He previously served as Nebraska's head basketball strength & conditioning coach, where he helped the Huskers men and women advance to postseason play. Reust also worked with the Nebraska wrestling program, which was ranked in the top five of the country and rated as high as second in the Big 12 Conference.

Prior to his arrival at Nebraska, he was the assistant strength & conditioning coach at TCU, where he worked with football, men's basketball, baseball and women's golf. While in Fort Worth, Reust helped lead the men's basketball program to its first postseason tournament in 10 years. During his time there, the baseball program won the 2005 Conference USA Championship. Eight of his former athletes currently are playing professional baseball.

Before taking the position at TCU, Reust was assistant strength & conditioning coach at Colorado, where he worked for E.J. "Doc" Kreis. His primary responsibility was working with the Buffaloes' football program. He also coordinated the strength & conditioning programs for both the men's and women's basketball programs, as well as the men's and women's golf teams. While working with the football program, Reust was part of the 2002 Big 12 North Championship. Reust worked with seven All-Americans and 23 All-Big 12 athletes, 11 of which currently are playing in the NFL, during his time in Boulder. He also coached basketball center David Harrison, who was a 2004 NBA First Round Draft Pick by the Indiana Pacers.

Reust spent a year as an intern at Oklahoma State, where his main responsibility was assisting with the football program.

He began his career as a football defensive graduate assistant and the strength & conditioning coach at East Central.

Reust earned his bachelor's degree in education in 2000 and a master's degree in education/sports administration two years later. He is certified through the Collegiate Strength & Conditioning Coaches Association, USA Weightlifting and International Sports Science Association in addition to being a member of the National Strength & Conditioning Association.

He is married to the former April Love and the couple has three daughters, Jaylee, Kassidy and Summer, and two sons, Hunter and Kaden.



TOM SCANLON

Assistant Equipment Manager (Florida State • 2009)

om Scanlon is in his first year as assistant equipment manager at UTSA. He is responsible for preparing game helmets and uniforms, supervising student managers and assisting the equipment manager with day-to-day duties.

Scanlon came to UTSA from Marshall, where he was a graduate assistant equipment manager for 15 months. He ordered equipment, maintained and assisted with game day preparation for all of the department's sports.

He spent four years as a student equipment manager with the Florida State football program from 2005-09.

The Lake Worth, Fla., native also gained NFL experience by working a pair of preseason camps with the Tampa Bay Buccaneers in 2009 and 2010.

Scanlon earned his bachelor's degree in education from Florida State in 2009 and his master's degree in education from Marshall in 2011.



KYLE STEPHENS

Assistant AD/
Athletics Communications
(Texas A&M • 1998)

yle Stephens, who was promoted to assistant athletics director in September 2010, is in his seventh year as athletics communications director after serving his first two as an assistant.

Stephens oversees the day-to-day operations of the department and media relations for all 17 of the UTSA's intercollegiate sports. His primary sport responsibilities are football, men's basketball and men's golf.

He was the local media coordinator for the 2006 NCAA Women's Basketball San Antonio Regional, 2007 NCAA Men's Basketball South Regional, 2008 Men's Final Four, 2010 Women's Final Four and 2011 NCAA Men's Basketball Southwest Regional, as well as the assistant media liaison for the 2004 Men's Final Four and the 2005 NCAA Women's Volleyball Championship.

The Kountze, Texas, native came to UTSA in October 2003 after serving as a media relations assistant at the University of Texas at Austin from 2001-03. There he was the primary contact for the men's and women's track & field programs and the secondary contact for men's basketball, as well as helping with the daily media operations with the football team. Stephens also was the co-editor for the home football game programs and served as media director for the 2003 Big 12 Outdoor Track & Field Championships and as assistant media director for the 2002 and '03 Clyde Littlefield Texas Relays.

He was a sports information graduate assistant at Texas A&M from 1998-2001. There he helped coordinate publicity for the men's and women's cross country and track & field teams, as well



as assisting with media services for all home football, basketball, soccer and baseball events. He was the co-media director for the 2001 Big 12 Outdoor Track & Field Championships.

Stephens earned his bachelor's degree in kinesiology with an emphasis in sport management from Texas A&M in 1998. He has worked more than 20 NCAA events and five bowl games, including the "Snow Bowl" — the 2000 Independence Bowl overtime thriller between Mississippi State and Texas A&M. He is a member of the College Sports Information Directors of America (CoSIDA) and 12 of his publications have been honored by CoSIDA, including four as "Best In The Nation."



BRAD STERNBERG

Video Coordinator (Montana • 2012

rad Sternberg is in his first year as the video coordinator at UTSA. He is responsible for all video operations and he supervises the student video staff.

His day-to-day duties include videotaping every practice and game, editing, setting up video meeting rooms and film exchange.

Sternberg came to UTSA from Montana, where he was the Director of Video Operations for five years. He was in charge of coordinating all opponents' film, practices and games, along with making weekly motivational tapes for the players.

Sternberg was a freshman offensive lineman in 2006 when Montana posted a 12-2 record and advanced to the third round of the NCAA Division I Football Championship Subdivision Playoffs. He saw his career cut short due to in-juries and then took over the video operations depart-ment in 2007.

Originally from Helena, Mont., he was an all-state honoree in football as a junior and senior and he also lettered for the wrestling and track & field teams for Helena High School.

Sternberg earned his bachelor's degree in management information systems from Montana in 2012. His wife, Allison, is a captain in the U.S. Army.



MIKE VILLA

Head Equipment Manager (UTEP • 2006)

ike Villa was hired as head equipment manager at UTSA in April 2010. He is responsible for all apparel, equipment and gear and also helps coordinate practices for the program.

Villa came to the Roadrunners from the Tampa Bay Buccaneers, where he served as assistant equipment manager for the National Football League (NFL) franchise since March 2009. He was responsible for helmet and shoulder pad preparation and maintenance, coach and staff sideline apparel, game day locker room setup and daily laundry needs, among other duties. He also assisted the Arizona Cardinals in Super Bowl XLIV preparation and game day activities as a member of the Buccaneers' host support staff.

Villa was selected as the lone full season equipment manager intern out of a pool of six applicants who worked the 2008 training camp.

Prior to joining Tampa Bay's staff, Villa served as head equipment manager for the Las Vegas Gladiators of the Arena Football League from December 2006-September 2007. There he was responsible for ordering and maintaining inventory of all apparel, managing the equipment budget, setting up the practice field, maintaining helmets and shoulder pads and serving as the liaison to the Orleans Arena, the game and practice facility for the Gladiators.

As a student at UTEP, Villa served as an equipment manager from 2000-06, including four years as the head student equipment manager.

Villa earned his bachelor's degree in multidisciplinary studies with specializations in kinesiology, health promotion and criminal justice from UTEP in December 2006.

Villa is a native of Odessa and graduated from Odessa High School in 2000.

He is married to the former Mariza Gutierrez, who is the sister of UTSA running backs coach Polo Gutierrez.

## **Medical Consultants**



Dr. Jaime Garza



Dr. Richard Holcombe



Dr. Timothy Palomera



Dr. David Schmidt



Dr. Richard Steffen





# LYNN HICKEY

## DIRECTOR OF ATHLETICS

(Ouachita Baptist • 1973)

Lynn Hickey has made student-athlete welfare one of her top priorities as she continues to work to bring the UTSA Athletics Department to the upper echelon of the NCAA Division I standings.

Under Hickey's direction since 2000, UTSA has captured two Southland Conference Commissioner's Cups as the league's top athletics department and two men's and one women's all-sports trophies while consistently winning both team and individual academic and athletics awards in all 17 sports sponsored by the university.

One of Hickey's dreams to lead UTSA to the upper echelon of Division I Athletics was realized on Nov. 11, 2010, when the university received and accepted an invitation to join the Western Athletic Conference (WAC) beginning on July 1, 2012. Hickey's long-term goal of placing UTSA in a major conference was reached when Conference USA extended an invitation on May 4, 2012. The Roadrunners will move all 17 sports into that league on July 1, 2013.

Hickey has overseen the addition of three sports during her tenure. Women's golf and women's soccer were added in 2005 and 2006, respectively, and both programs have emerged as annual league championship contenders. On Dec. 18, 2008, UTSA's Athletics Initiative Business Plan was approved by the UT System Board of Regents, granting permission to start a football program. Hickey made a splash with the hiring of the first-ever head football coach, as two-time National Coach of the Year Larry Coker was introduced on March 6, 2009. The program kicked off its first season against Northeastern State on Sept. 3, 2011, to resounding success. The Roadrunners set NCAA start-up program records for inaugural game (56,743) and average home (35,521) attendance in six games at the 65,000-seat Alamodome.

The 2010-11 academic year will go down in history as arguably the most successful in school annals, as the Roadrunners claimed the Southland Commissioner's Cup and Women's All-Sports Trophy, five championships and the first-ever NCAA postseason victory. UTSA followed that with four more league titles during the 2011-12 campaign, giving the department 36 total championships since 2000-01.

Hickey has led the charge for UTSA and its hosting of numerous NCAA Championship events. Since her arrival on campus, UTSA has served as host institution for the 2001 NCAA Men's Basketball Midwest Regional, 2002 Women's Final Four, 2003 Men's Basketball South Regional, 2004 Men's Final Four, 2005 Women's Volleyball Championship, 2006 Women's Basketball South Regional, 2007 Men's Basketball South Regional, 2008 Men's Final Four, 2010 Women's Final Four, 2011 Men's Basketball Southwest Regional and 2011 Women's Volleyball Championship.

In 2007, Hickey was named to the NCAA Division I Men's Basketball Committee, one of the most prestigious appointments in all of collegiate athletics. The 10-member committee oversees administration of the NCAA Division I Men's Basketball Championship, including the selection and seeding of teams for the tournament. Hickey became just the second female ever selected to the committee, joining UNC Charlotte Athletics Director Judy Rose, who served from 1999-2003.

Hickey has been honored nationally and locally for her hard work at UTSA. She was named the National Association of Collegiate Women Athletics Administrators 2005 Division I-AAA Administrator of the Year. Hickey earned her second national award in June 2006 as the National Association of Collegiate Directors of Athletics/GeneralSports TURF Systems Division I-AAA West Region AD of the Year. The San Antonio Express-News tabbed her as its 2010 Sportswoman of the Year and she also was selected to and completed the Masters Leadership Program of San Antonio and Bexar County. In September 2011, she received the ATHENA Leadership from the North San Antonio Chamber of Commerce.

"UTSA is very fortunate to have an athletic leader with both the administrative and coaching experience of Lynn Hickey," UTSA President Dr. Ricardo Romo said. "Lynn not only is a leader who can take our athletic program to the next level, but she is also well respected nationally and serves as an excellent role model for all student-athletes at this university."

In serving as the fourth athletics director in UTSA history, Hickey assumed the lead athletics role at one of the youngest NCAA Division I universities in the country (UTSA began athletics competition in 1981). The only female Division I athletics director that oversees both men's and women's sports in the state of Texas, she served as President of the Southland from 2002-04 and as the league's representative to the NCAA Championship/Competition Cabinet. Hickey also was a member of the Women's Basketball Rules Committee from 2003-06, spending the last two years as chair.

Hickey came to San Antonio from Texas A&M University, where she served as senior associate athletics director/senior woman administrator from 1994-2000. At Texas A&M, her responsibilities included event management and marketing and promotions for 16 of the university's 19 Division I sports. She also represented the Big 12 Conference as a member of the NCAA Championship Cabinet.

From 1984-94, Hickey served as head women's basketball coach for Texas A&M. She directed the 1993-94 Aggies basketball team to the NCAA Tournament Sweet 16, becoming the lowest-seeded team to ever reach that milestone. Texas A&M finished the year ranked No. 19 in the CNN/USA Today Top 25 poll. Following the season, Hickey relinquished her coaching duties to accept the promotion to senior associate athletics director. She finished her coaching career with an overall mark of 279-167 in 15 years of collegiate coaching.

Before her stint at A&M, Hickey was head women's basketball coach at Kansas State University from 1979-84. She averaged more than 23 wins per season in posting a 125-39 (.762) record over five years and led the Wildcats to five consecutive national tournament berths. She was inducted into the Kansas State Athletics Hall of Fame in September 2004.

À native of Welch, Okla., Hickey graduated summa cum laude from Ouachita Baptist University in Arkadelphia, Ark., with a bachelor's degree in education. She was an All-American for OBU's nationally-ranked basketball team and a member of the USA National Team in 1973. Hickey and her husband, Bill, have one daughter, Lauren Nicole.





# Dr. RICARDO ROMO

## UNIVERSITY PRESIDENT

(TEXAS • 1967)

Ricardo Romo is the fifth president of The University of Texas at San Antonio, one of the fastest growing institutions of higher education in Texas and the nation. During his tenure as president, which began in May 1999, UTSA has become an institution of first choice for students seeking a university degree.

Under his leadership, student enrollment has risen to more than 31,000, representing 68 percent growth in enrollment. The university has added numerous programs and facilities to enhance student life and expand its research capacity. UTSA was named one of the state's emerging research universities by the Texas Legislature with annual research expenditures of \$56 million and sponsored program expenditures of \$70 million for fiscal year 2010, representing a six-fold increase in expenditures during Romo's tenure.

A San Antonio native who grew up on the city's West Side, Romo graduated from Fox Tech High School before attending the University of Texas at Austin on a track scholarship. At UT Austin, he was the first Texan to run the mile in less than four minutes, a record that lasted 41 years.

He earned a bachelor's degree in education from UT Austin (1967) and holds a master's degree in history from Loyola Marymount University (1970). Additionally, Romo earned a Ph.D. in history from the University of California, Los Angeles (1975). A nationally respected urban historian, Romo is the author of "East Los Angeles: History of a Barrio," now in its ninth printing (one in Spanish).

Romo began his academic career teaching social studies from 1967 to 1970 at Franklin High School in Los Angeles. He went on to teach at the University of California at San Diego (1975-1979) and the University of Texas at Austin (1980-1999). He was a visiting professor at University of California, Berkeley in 1985 and visiting scholar with the Stanford University Center for Advanced Studies in Behavioral Sciences



Dr. Ricardo Romo prepares to introduce Larry Coker as the school's first football coach on March 6, 2009.

(1989-1990). In 1993, he became vice provost for undergraduate education at UT Austin before becoming president of UTSA in 1999.

Romo has received numerous awards and recognitions including 2006 Outstanding Friar Alumnus from the UT Austin Friar Society and the Isabel la Catolica award, the highest award given to non-Spanish subjects, bestowed upon him in 2007 by King Juan Carlos of Spain. In 2008, Romo received the Distinguished Alumnus Award from the Texas Exes Alumni Association.

In 2010, he received the San Antonio North Chamber Gov. Dolph Briscoe Salute to Excellence Award. In 2011, Romo was presented the Council for Advancement and Support of Education (CASE) Chief Executive Leadership Award for transforming UTSA from a regional campus into an emerging Tier One research university. In February 2012, Romo received the Colonel W.T. Bondurant Sr. Distinguished Humanitarian Award from the San Antonio Academy of Texas Alumni Council.

With a strong commitment to serve the community, Romo has served on a range of regional, national and international boards. He is vice chair of the Southwest Research Institute Board of Directors and on the boards of the American Council of Education, Philosophical Society of Texas, Humanities Texas, Austin Museum of Art and United States-Mexico Commission for Educational and Cultural Exchange (COMEXUS). In May 2011, President Barack Obama appointed Romo to the President's Advisory Commission on Educational Excellence for Hispanics.

Romo is married to Harriett Romo, a UTSA professor of sociology. She also serves as director of the UTSA Mexico Center and the Bank of America Child and Adolescent Policy Research Institute (CAPRI). Both first-generation college graduates, the Romos have a son, Carlos, who earned degrees from Stanford University and the University of Texas School of Law. Their daughter, Anadelia, a graduate of Princeton University, received a doctoral degree from Harvard University and teaches at Texas State University.

The Romos are avid art collectors. Their private art collection is particularly strong in works on paper by Chicana/o and U.S. Latino artists with a regional focus on Texas and the Southwest. The collection includes works by Luis Jimenez, Carmen Lomas Garza, Cesar Martinez and Vincent Valdez, as well as print suites from Self Help Graphics and Coronado Studio.

A talented photographer, Romo's photos have been included in numerous regional art exhibits including "Havana," a collection of photos taken in Cuba, and "South Africa," a selection of his photos taken on a trip to rural South Africa. His "Small Town Texas" exhibit was displayed at the UTSA Institute of Texan Cultures.

An assortment of his photos were featured in China's most respected photography magazine, Popular Photography. Consequently, Romo recently returned from China where he and four other Texas photographers showed their work in the exhibit "Infinite Horizons: Visions of Texas," initiating a Texas-China cultural exchange program.

# MEET THE ROADRUNNERS







CROSBY ADAMS

CORNERBACK 5-9 • 180 • So.-1L SAN ANTONIO, TEXAS (ROOSEVELT HS)

#### Redshirt Freshman (2011)

Saw action in all 10 contests and started the first two games ... recorded three tackles (2 solo/1 assist) and recovered a fumble in his first campaign ... had stops against Northeastern State (Sept. 3), McMurry (Sept. 10) and UC Davis (Oct. 15) ... his fumble recovery in the season opener was the first in program history ... redshirted in 2010.

#### **Prior To UTSA**

Three-time all-district performer ... racked up 44 tackles, three interceptions, eight pass breakups and three forced fumbles as a senior despite missing three games due to injury ... named second-team All-District 26-5A as a junior after posting 102 stops and three picks ... registered more than 230 tackles, nine INTs and 11 forced fumbles during his career ... coached by Neal LaHue ... also a four-time regional qualifier in track & field.

Born Dec. 25, 1991 ... son of Lashaun and Crosby Adams ... physical education major.



FRANKY ANAYA

**DEFENSIVE TACKLE** 6-2 • 280 • Sr.-1L THOUSAND OAKS, CALIF. (THOUSAND OAKS HS/ PIERCE [CALIF.] JC)

#### Junior (2011)

Played in all 10 games and started three (#16 Sam Houston State/South Alabama/UC Davis) ... racked up 14 tackles (7 solos), including two for loss and a sack ... also blocked a field goal against McMurry (Sept. 10) ... recorded a season-high four stops (3 solos) in the inaugural game against Northeastern State (Sept. 3) ... added a pair of tackles against McMurry (Sept. 8), Southern Utah (Sept. 17) and Bacone (Sept. 24).

#### **Prior To UTSA**

Saw action in 17 career games for Pierce (Calif.) College from 2009-10 ... recorded 15 total tackles (11 solos/4 assists), 5.5 for loss, in six games as a sophomore ... also racked up three sacks and added a pair of pass breakups ... played in all 11 contests as a freshman ... made 44 stops (20 solos/24 assists), including 3.5 sacks ... his 8.5 tackles for loss ranked second on the team ... also recorded a fumble recovery, broke up a pass and blocked a kick.

#### Personal

Born Aug. 19, 1990 ... son of Edith and Frank Anaya ... American studies



## BRANDON ARMSTRONG

RUNNING BACK 5-6 • 160 • So.-1L SAN ANTONIO, TEXAS (ROOSEVELT HS)

Redshirt Freshman (2011)

Appeared in all 10 games and started three (Northeastern State/#16 Sam Houston State/Georgia State) ... rushed 25 times for 171 yards (6.9 avg.) and hauled in 11 passes for 109 yards ... also returned four kickoffs for 79 yards (all at Southern Utah/Sept. 17) and a pair of punts for 13 yards ... closed out the year with a 10-carry, 105-yard rushing performance against Minot State (Nov. 19) ... caught four passes for 41 yards against McMurry (Sept. 10) ... redshirted in 2010.

#### **Prior To UTSA**

A second-team San Antonio Express-News all-area selection and first-team All-District 26-5A performer as a senior ... ran for 3,860 yards and scored 47 TDs during his three-year career ... rushed for 1,174 yards and 13 TDs and added 14 receptions in 2009 ... earned first-team All-District 26-5A honors as a junior after rushing for 1,150 yards and 15 TDs on 173 carries ... also had 21 catches for 329 yards and three TDs ... netted 1,536 yards on 217 attempts and scored 19 times as a sophomore and was tabbed the San Antonio Area Newcomer of the Year ... coached by Neal LaHue.

Born June 25, 1990 ... son of Emma and Richard Telford ... multidisciplinary studies major.



JAMIE BERNAL

OFFENSIVE GUARD 6-3 • 285 • Fr.-RS MIDLAND, TEXAS (CHRISTIAN HS)

### Freshman (2011)

Sat out the season as a redshirt.

#### **Prior To UTSA**

Two-year starter ... second-team All-District Division II-I TAPPS selection as a senior ... coached by Greg McClendon ... won the 2011 TAPPS shot put championship with a toss of 55-0.

#### Personal

Born Oct. 2, 1992 ... son of Tammy and Isreal Bernal ... pre-business major.

## MEET THE ROADRUNNERS





CODY S

SAFETY
5-11 • 200 • JR.-TR
CEDAR HILL, TEXAS
(CEDAR HILL HS/
PIERCE [CALIF.] JC)

Signed National Letter of Intent in December 2011 and began attending classes at UTSA last spring ... will miss the 2012 season with a shoulder injury.

#### **Prior To UTSA**

Played the last two seasons at Pierce (Calif.) College ... coming off a sophomore season that saw him register 20 tackles, six pass breakups and a pair of interceptions, including a 73-yard touchdown, in eight games of action ... that came on the heels of a freshman campaign that saw him rack up 20 stops and three pass breakups in five contests ... a teammate of current Roadrunners Franky Anaya and Brandon Reeves that season ... earned honorable mention All-District 7-5A accolades as a senior at Cedar Hill (Texas) High School under head coach Joey McGuire.

#### **Personal**

Born April 26, 1992 ... son of Toi and Paul Malbrough ... brother, Darrion Weems, was an offensive tackle at Oregon from 2007-11 and he agreed to terms with the Minnesota Vikings in April ... criminal justice major.



KENNY Bias

WIDE RECEIVER
6-1 • 175 • FR.-RS
SAN ANTONIO, TEXAS
(STEVENS HS)

## Freshman (2011)

Sat out the season as a redshirt.

#### **Prior To UTSA**

Three-year starter who helped lead team to an 11-4 record and the Class 5A Division I state semifinals as a senior ... the 11 wins were a school record and it was the best playoff run in program history ... earned first-team 2010 All-District 27-5A honors after catching 25 passes for 307 yards (12.3 avg.) and a pair of touchdowns ... hauled in 17 passes for 347 yards (20.4 avg.) and three scores as a junior ... coached by Lee Bridges.

#### Personal

Born Feb. 13, 1993 ... son of Monique Nettels and Kenny Bias Sr. ... prebusiness major.



## Brendon 93 Brinkmann

DEFENSIVE END
6-6 • 235 • FR.-HS
LEAGUE CITY, TEXAS
(CLEAR SPRINGS HS)

#### **Prior To UTSA**

Played just one prep season at defensive end and offensive tackle ... recorded 45 pancake blocks as a senior ... racked up 14 tackles, including five for loss and two sacks, and eight knockdown blocks in the team's two playoff games ... coached by Clint Hartman ... also played basketball during his high school career.

#### **Personal**

Born June 3, 1994  $\dots$  son of Joy and Frank Brinkmann  $\dots$  pre-engineering major.



## Erik Brown

CORNERBACK
5-10 • 190 • JR.-1L
CONVERSE, TEXAS
(SAGUARO [ARIZ.] HS/
FRESNO STATE)

#### Sophomore (2011)

Played eight games with six starts ... racked up 26 tackles (18 solos/8 assists), broke up two passes and blocked a field goal (vs. Georgia State/Oct. 29) ... also returned 11 punts for 75 yards ... had a season-high six stops (3 solos) at #16 Sam Houston State (Oct. 1) and again two weeks later at UC Davis.

### **Prior To UTSA**

Did not see game action in 2010 after redshirting the previous campaign at Fresno State ... earned first-team Class 4A all-state honors as a prep senior after helping lead team to a perfect 14-0 record and its third consecutive state title ... had 33 tackles and one interception that season ... also rushed for 417 yards and six touchdowns, caught 20 passes for 412 yards (20.6 avg.) and four more scores and completed his only two passes for TDs ... averaged 17 yards per punt return and more than 43 yards per kickoff return ... earned first-team Class 5A all-state accolades as a junior at Judson High School ... picked off seven passes and helped guide the Rockets to the Division I title game.

### Personal

Born March 16, 1991 ... son of Jennifer and Bobbie Brown ... multidisciplinary studies major.





Richard 61 Burge

DEFENSIVE TACKLE
6-3 • 275 • So.-1L
HOUSTON, TEXAS
(STRATFORD HS)

#### **Redshirt Freshman (2011)**

Participated in all 10 tilts with nine starts ... registered 31 tackles (11 solos/20 assists), including 1.5 for loss ... also recorded a half sack and one pass breakup ... racked up a career-high seven stops (4 solos) and blocked a field goal at UC Davis (Oct. 15) ... had six tackles a week earlier at #16 Sam Houston State (Oct. 1) ... redshirted in 2010.

#### **Prior To UTSA**

Excellent technician who was a two-year starter ... showed tremendous development during his prep career ... a 2009 first-team District 18-5A selection ... registered 58 tackles and a pair of sacks as a senior ... presented with the Landrum Award, which is presented annually to the district's most valuable defensive lineman ... coached by Eliot Allen.

#### **Personal**

Born Feb. 23, 1992 ... son of Janice and Jimmy Burge ... brother, Jimmy, is a senior defensive tackle at Missouri ... economics major.



MIGUELLINO 33
BYRD

SAFETY
6-1 • 210 • So.-1L
NAVASOTA, TEXAS
(NAVASOTA HS)

#### Redshirt Freshman (2011)

Appeared in six contests, primarily on special teams ... recorded two tackles, one each in the season opener against Northeastern State (Sept. 3) and five weeks later against South Alabama (Oct. 8) ... redshirted in 2010.

#### **Prior To UTSA**

A two-year starter who earned second-team All-District 24-3A honors at defensive end his final two seasons ... also saw action at running back ... recorded 75 tackles, including 16 TFLs and three sacks, nine QB hurries, three fumble recoveries and two forced fumbles as a senior ... coached by Lee Fedora.

#### Personal

Born Nov. 25, 1990 ... son of Sharon and Mickie Byrd ... business management major.



## Tucker Carter

QUARTERBACK
6-3 • 225 • JR.-TR
ALLEN, TEXAS
(ALLEN HS/
TRINITY VALLEY [TEXAS] CC)

Signed National Letter of Intent in December 2011 and enrolled in classes at UTSA last spring.

### **Prior To UTSA**

Tabbed the 2011 Southwest Junior College Football Conference Offensive Player of the Year ... completed 188-of-304 passes (61.8 percent) for 2,654 yards and 26 TDs ... added 334 yards and eight scores on the ground in leading team to an 8-3 record and No. 11 national ranking last fall ... named NJCAA Offensive Player of the Week on Oct. 31, 2011, after accounting for 378 yards (336 pass/42 rush) and seven scores (3 pass/4 rush) in a 55-51 victory against Navarro College ... helped lead prep club to a 15-1 record and the 2008 Class 5A Division I State Championship, where he was tabbed the game's MVP ... coached by Tom Westerberg.

#### Persona

Born July 10, 1991 ... son of Mylinda and Mike Carter ... his father is the offensive line and strength & conditioning coach at Allen (Texas) High School ... exercise science major.



# WILLIAM 63

CENTER
6-1 • 290 • Fr.-HS
NEW BRAUNFELS, TEXAS
(CANYON HS)

Graduated from high school early and began attending classes at UTSA last spring.

### **Prior To UTSA**

Earned 2011 all-area honors from the *San Antonio Express-News* and also was a second-team All-District 27-4A selection at both center and defensive line as a senior ... garnered second-team all-district laurels on offense as a junior ... helped lead team to the playoffs in each of his final two seasons ... coached by Matt Elliott.

#### Personal

Born Jan. 25, 1994 ... son of Mandy and Bill Cavanaugh ... pre-business major.

## MEET THE ROADRUNNERS





CODY 7

OFFENSIVE GUARD
6-5 • 265 • FR.-HS
FORT MYERS, FLA.
(BISHOP VEROT HS)

#### **Prior To UTSA**

Two-year starter along the offensive line (one at guard/one at tackle) ... a second-team Fort Myers The News-Press all-area pick as a senior ... also selected to play in the 23rd Annual John Carrigan Rotary South All-Star Classic.

#### **Personal**

Born Oct. 9, 1993 ... son of Jessica and Dale Cole ... has yet to declare a major.



Treston Coleman

RUNNING BACK
5-10 • 230 • Fr.-HS
FRANKSTON, TEXAS
(FRANKSTON HS)

#### **Prior To UTSA**

Earned first-team Class 2A all-state, second-team All-East Texas and District 9-2A Offensive Most Valuable Player honors as a senior after rushing for a school-record 2,096 yards and 28 touchdowns in 11 games of action ... also racked up 392 receiving yards and three scores ... a first-team all-district selection as a junior ... rushed 153 times for 1,428 yards (9.3 avg.) and 15 TDs and also caught 13 passes for 242 yards (18.6 avg.) and two more scores in 2010 ... toted the ball 94 times for 594 yards and one TD as a sophomore ... coached by Sam Wells ... also lettered in basketball and track & field.

#### Personal

Born Sept. 10, 1993 ... son of Shirley Hatton and Reggie Coleman ... prescience major.



Zach 2 Conque

QUARTERBACK
6-4 • 220 • FR.-HS
LITTLE ROCK, ARK.
(CATHOLIC HS)

### **Prior To UTSA**

A two-year starter who completed 377-of-608 passes (62 percent) for 5,019 yards and 38 touchdowns during his prep career ... also rushed for 807 yards and 15 scores on 97 carries (8.3 avg.) ... earned first-team Class 7A Central all-state accolades, was runner-up for Arkansas' Gatorade Player of the Year award and also was an Arkansas Player of the Year finalist as a senior ... passed for 2,868 yards and 24 touchdowns and added 407 yards and seven scores on the ground ... an all-conference selection in 2010 after throwing for 2,151 yards and 14 TDs ... also rushed for 400 yards with eight scores that season.

### **Personal**

Born April 22, 1994 ... son of Angele and Clint Conque ... father is the head coach at Central Arkansas ... pre-business major.



Drew Douglas

LINEBACKER
6-1 • 220 • FR.-RS
GARLAND, TEXAS
(SACHSE HS)

### Freshman (2011)

Sat out the season as a redshirt.

#### **Prior To UTSA**

A three-year starter who earned 2010 first-team All-District 10-5A honors after racking up 43 tackles and a sack as a senior captain ... garnered second-team all-district accolades at defensive end after collecting 88 stops, including 14 for loss, as a junior ... coached by Mark Behrens.

#### **Personal**

Born Oct. 2, 1992 ... son of Jill and Paul Douglas ... exercise science major.





Brandon 84 Freeman

WIDE RECEIVER
5-10 • 165 • So.-1L
CAMERON, TEXAS
(YOE HS/
NEW MEXICO STATE)

#### Redshirt Freshman (2011)


Played in all 10 games and drew nine starts ... caught 30 passes for 419 yards (both second on the squad) and a team-leading four touchdowns ... average TD catch covered 42 yards ... recorded five receptions for a season-best 108 yards, including a 59-yard TD, at UC Davis (Oct. 15) ... hauled in two passes for 75 yards, including a 63-yard score, against Bacone (Sept. 24) ... wrapped up year with five catches for 58 yards and a 33-yard TD against Minot State (Nov. 19) ... joined UTSA as a walk-on in Spring 2011 after redshirting the 2010 campaign at New Mexico State.

#### **Prior To UTSA**

Originally attended New Mexico State but transferred after the Fall 2010 semester ... a three-time prep first-team all-district selection ... caught 36 passes for 568 yards and seven touchdowns as a senior ... registered 590 yards and six scores in 2008... hauled in 44 balls for 385 yards and three TDs as a sophomore ... also an academic all-state honoree ... coached by Rick Rhoades.

#### **Personal**

Born Feb. 27, 1992 ... son of Melanie and Kevin Freeman ... physical education major.



David 11
Glasco II

RUNNING BACK
5-10 • 200 • So.-1L
SAN ANTONIO, TEXAS
(WAGNER HS)

#### Redshirt Freshman (2011)

Saw action in all 10 contests with eight starts ... carried the ball 44 times for 149 yards and caught two passes for seven yards ... reached paydirt a team-leading five times, including once in each of the first four games ... rushed for 50 yards and a score on 10 carries against McMurry (Sept. 10) ... redshirted in 2010.

#### **Prior To UTSA**

A three-year prep starter who racked up 4,096 rushing yards and 37 TDs during his career ... earned second-team Class 5A all-state and first-team San Antonio Express-News all-area accolades as a senior ... also named the District 27-5A Offensive Most Valuable Player and played in the THSCA All-Star Game ... ran for 1,902 yards and 19 TDs on 248 carries in 2009 ... earned second-team all-area and first-team All-District 27-5A accolades as a junior after running for 1,477 yards and 15 TDs in helping team reach the playoffs for the first time in school history ... rushed for 717 yards and scored three TDs on 130 totes as a sophomore ... coached by Pete Gibbens ... a cum laude graduate.

#### Personal

Born Sept. 11, 1991 ... son of Taffi and David Glasco ... advertising/public relations major.



## Jordan 88 Gray

TIGHT END
6-2 • 245 • FR.-HS
FORT WORTH, TEXAS
(TRIMBLE TECH HS)

Versatile athlete who began attending classes at UTSA last spring.

### **Prior To UTSA**

First Division I signee from his high school in a decade ... played quarter-back during his final season in 2010 after lining up at tight end as a junior and wide receiver as a sophomore ... passed for 1,008 yards and added 787 more on the ground as a senior ... tall, strong and athletic target who caught 15 touchdowns during the first two years of his career ... recorded 29 receptions for 368 yards and eight touchdowns en route to 2009 first-team All-District 7-4A honors ... tabbed the District 7-4A Newcomer of the Year as a sophomore after hauling in 47 passes for 624 yards and seven scores ... coached by John Naylor and David Poggensee.

#### Personal

Born Dec. 4, 1992 ... son of Alexandria Griffin and Jerald Gray ... preengineering major.



## SETH GRUBB

Wide Receiver
5-9 • 185 • So.-1L
La Vernia, Texas
(La Vernia HS)

86

### Redshirt Freshman (2011)

Saw action in all 10 games, primarily on special teams ... served as team's PAT/FG holder and returned three kickoffs for 57 yards ... redshirted in 2010.

#### **Prior To UTSA**

Starred at multiple positions during his prep career ... earned second-team All-District 27-3A accolades at quarterback as a senior ... a first-team all-district choice after passing for 1,257 yards and rushing for another 940 as a junior ... a first-team All-District 26-3A honoree at wide receiver as a sophomore ... coached by Bo Robinson ... also garnered all-district laurels in basketball.

#### Personal

Born May 27, 1991 ... son of Dana and Scott Grubb ... exercise science major.





BRANDON GUERERRO

LINEBACKER 6-1 • 245 • Jr.-TR LAKE ELSINORE, CALIF. (LAKESIDE HS/ FULLERTON [CALIF.] JC)

Signed National Letter of Intent in December 2011 and began attending classes at UTSA last spring.

#### **Prior To UTSA**

Spent the last two years at Fullerton (Calif.) College ... a 2011 first-team Southern California Football Association Southern Conference selection after recording 57 tackles, including 7.5 for loss, three quarterback hurries, a pair of pass breakups and a forced fumble in 10 games of action ... that came on the heels of a freshman campaign that saw him register 38 tackles and an interception in nine outings ... a first-team all-conference performer as a prep senior ... inducted into the National Football Foundation's Hall of Fame out of high school (Riverside Chapter) and junior college (Orange County Chapter).

#### **Personal**

Born Aug. 15, 1991 ... son of Evangelina and Cuauhtemoc Guerrero ... sociology major.



CODY HARRIS

OFFENSIVE GUARD/TACKLE 6-5 • 300 • So.-1L SPRING BRANCH, TEXAS (SMITHSON VALLEY HS)

#### Redshirt Freshman (2011)

Saw action in all 10 games ... started the first eight games at right tackle before an injury slowed him in the final two contests ... offense averaged 26.6 points, 364.5 total yards (144.8 rush/219.7 pass) and 20 first downs per outing ... team rushed for a season-best 289 yards on 39 carries (7.4 avg.) against Minot State (Nov. 19) ... redshirted in 2010.

#### **Prior To UTSA**

A second-team All-District 26-5A selection as a senior ... averaged more than six pancake blocks per game and did not allow a sack that season ... missed junior campaign due to injury ... an academic all-state and all-district choice ... coached by Larry Hill.

#### Personal

Born July 11, 1991 ... son of Wendy and Gerald Harris ... economics



## JARRON HARRIS

**DEFENSIVE END** 6-3 • 230 • Jr.-TR LEANDER, TEXAS (LEANDER HS/ Angelo State)

#### **Prior To UTSA**

Did not play during the 2011 campaign ... saw limited action at Angelo State in 2010 ... recorded four tackles (1 solo/3 assists) and a half sack during his freshman campaign ... redshirted in 2009 ... a two-time All-District 16-5A selection who earned first-team accolades as a senior ... also named team's Top Defensive Lineman that season ... recorded 49 tackles and a pair of sacks as a junior ... cached by Steve Gideon.

Born Oct. 1, 1990 ... son of Kimberlyn Thomas and Tracy Harris ... economics major.



## KENNY HARRISON

WIDE RECEIVER 5-9 • 175 • So.-1L LINDEN, TEXAS (LINDEN-KILDARE HS)

Freshman (2011)
Saw action in all 10 games with a pair of starts (vs. South Alabama/Georgia State)
... racked up 28 receptions for 209 yards and a touchdown and also rushed nine
times for 61 yards ... returned 19 kickoffs for 510 yards (26.8 avg.) and broke off three returns of at least 40 yards ... second on the squad with 780 all-purpose yards ... recorded a career-high six catches and returned four kickoffs for 111 yards at UC Davis (Oct. 15) ... registered 51 receiving yards against Bacone (Sept. 24) ... rushed for season-best 36 yards on just three carries against South Alabama (Oct. 8).

### **Prior To UTSA**

A dual-threat guarterback who was named the 2010 District 8-2A Offensive Most Valuable Player ... also a first-team all-district punt returner as a senior ... recorded 3,278 total yards and accounted for a combined 44 touchdowns that year ... passed for 1,891 yards and 21 scores and added 1,387 yards on 18 TDs on the ground ... also intercepted five passes, two of which resulted in pick-sixes, and returned three punts to paydirt ... earned honorable mention All-East Texas and first-team All-District 17-2A accolades as a junior after rushing for 951 yards (7.3 avg.) and 12 touchdowns on 131 attempts and passing for another 1,356 ... coached by Jerry Bennett.

Born Nov. 7, 1992 ... son of Terrice Augustus and Kenny Harrison Sr. ... exercise





## Lekenwic 37 Haynes

DEFENSIVE END
6-3 • 240 • SR.-1L
ROSENBERG, TEXAS
(TERRY HS/
MISSISSIPPI)

### Junior (2011)

Saw action in six games on defense and special teams ... recorded six tackles (4 solos/2 assists) ... had a season-high four stops (3 solos) against South Alabama (Oct. 8).

#### **Prior to UTSA**

Appeared in all 12 games for Mississippi in 2010 ... recorded seven tackles (6 solos/1 assist) and forced a fumble as a sophomore ... played in seven games on special teams as a redshirt freshman in 2009 for the Rebels ... rated the nation's 52nd-best outside linebacker prospect as a prep senior by ESPN.com ... earned second-team All-District 24-4A honors as a junior after racking up 60 stops and picking off four passes ... coached by Tim Teykl.

#### **Personal**

Born March 6, 1990 ... son of Lisa Haynes and the late Roger Simpson ... sociology major.



## Dominique 49 Henderson

DEFENSIVE TACKLE
6-3 • 290 • So.-SQ
SAN ANTONIO, TEXAS
(ROOSEVELT HS)

### **Redshirt Freshman (2011)**

Played in six contests ... posted four tackles, three of which came against Bacone (Sept. 24) ... redshirted in 2010.

#### **Prior To UTSA**

Earned first-team San Antonio Express-News all-area and All-District 26-5A honors as a senior ... posted 48 tackles and five sacks that season ... a second-team All-District 26-5A selection as a junior after racking up 42 tackles and a half dozen sacks ... coached by Neal LaHue ... also earned two letters in basketball.

#### Personal

Born March 23, 1992 ... son of Dianne and James Henderson ... sociology major.



## Sean Hesler

Wide Receiver
5-11 • 180 • Fr.-RS
Marion, Texas
(Marion HS)

Will miss the 2012 season with a knee injury.

#### Freshman (2011)

Sat out the season as a redshirt.

#### **Prior To UTSA**

Saw action at quarterback in addition to the defensive backfield during his prep career ... earned San Antonio Express-News second-team all-area honors at defensive back as a senior ... also named the District 13-2A Offensive Most Valuable Player and was a first-team all-district selection at safety ... registered 53 tackles and intercepted four passes, including one for a score ... added 1,436 passing yards and eight touchdowns in addition to racking up 707 yards and 15 TDs on the ground ... also returned a punt to paydirt ... completed 56-of-124 passes for 740 yards and a dozen scores as a junior ... added 408 rushing yards and five TDs on 94 carries ... picked off five passes as a sophomore free safety ... coached by Glenn Davis.

#### **Personal**

Born May 19, 1993  $\dots$  son of Tami Hesler and the late Donald Wayne  $\dots$  pre-business major.



## Zach Hester

OFFENSIVE GUARD/TACKLE
6-4 • 305 • FR.-HS
HOUSTON, TEXAS
(ALDINE HS)

### **Prior To UTSA**

Athletic lineman who combines quickness with great instincts ... earned first-team All-District 18-5A laurels as a senior ... coached by Lionell Crawford ... played in the 2012 Greater Houston BlueChip Senior Bowl ... a finalist for the 2011 Houston Touchdown Club Scholar-Athlete of the Year Award (finished third) ... a first-team academic all-state selection who ranked fourth (of 612) in his graduating class.

#### **Personal**

Born Sept. 22, 1993 ... son of Melodee and Todd Hester ... pre-engineering major.





Cole 80 Hicks

Wide Receiver
6-1 • 180 • Jr.-1L
BANDERA, TEXAS
(BANDERA HS/
WEST TEXAS A&M)

#### Sophomore (2011)

Participated in eight contests, primarily on special teams ... recorded one solo tackle at UC Davis (Oct. 15) ... did not play in 2010, as UTSA only practiced that fall.

#### **Prior To UTSA**

Originally began collegiate career at West Texas A&M but sat out the 2009 campaign as a redshirt ... first-team all-area and All-District 29-3A selection his final two prep seasons ... registered 51 receptions for more than 900 yards and 17 TDs as a senior ... also recorded 94 tackles and six interceptions that season ... hauled in 48 passes for 890 yards and 14 TDs and picked off five, including a 106-yard TD return, on defense as a junior ... coached by Larry Prince ... also a regional qualifier in track & field.

#### Personal

Born May 3, 1990 ... son of Nancy and Greg Hicks ... economics major.



EARON HOLMES

Wide Receiver
6-4 • 190 • So.-1L
SAN ANTONIO, TEXAS
(BRACKENRIDGE HS)

#### Redshirt Freshman (2011)

Appeared in the final six games after missing the opening four due to an injury ... started against South Alabama (Oct. 8) ... registered three receptions for 27 yards ... caught a pair of passes for 16 yards in his UTSA debut at #16 Sam Houston State (Oct. 1)... redshirted in 2010.

#### **Prior To UTSA**

Hauled in 14 passes for 327 yards and a touchdown and rushed for 100 yards in the first three games of his senior season before missing the final seven due to injury ... a first-team All-District 28-4A choice as a junior after racking up 32 catches for 622 yards and 10 TDs ... also rushed for 121 yards and three TDs and passed for 150 yards in 2008 ... coached by Willie Hall ... also earned three letters in track & field.

#### **Personal**

Born Nov. 30, 1991 ... son of Yvetta Melton and Granvel Holmes ... communications major.



# Patrick 78 Hoog

OFFENSIVE TACKLE
6-4 • 305 • SR.-SQ
CASTROVILLE, TEXAS
(MEDINA VALLEY HS/
OKLAHOMA STATE)

#### Junior (2011)

Started the final two games of the season ... offense posted averages of 177.5 rushing, 216 passing and 393.5 total yards per contest in his two outings ... team rushed for a season-best 289 yards on 39 carries (7.4 avg.) against Minot State (Nov. 19).

#### **Prior to UTSA**

Played in eight contests during the 2010 campaign for Oklahoma State and was a first-team Big 12 All-Academic selection ... saw limited action for the Cowboys in 2009 after sitting out his true freshman season as a redshirt ... a third-team Class 3A all-state selection as a prep senior ... also was a two-time first-team All-District 27-3A honoree and *Rivals.com* three-star recruit ... coached by Brian Emerson.

### Personal

Born June 24, 1990 ... son of Sara and Jerry Hoog ... multidisciplinary studies major.



## COLE Hubble

TIGHT END
6-2 • 235 • So.-1L
BANDERA, TEXAS
(BANDERA HS)

#### Redshirt Freshman (2011)

Saw action at linebacker, tight end and on special teams in six games ... collected a total of three tackles (1 solo/2 assists) and caught a 16-yard pass against South Alabama (Oct. 8) ... redshirted in 2010.

#### **Prior To UTSA**

Earned second-team San Antonio Express-News all-area honors as a return specialist and was named the District 29-3A Most Valuable Player as a senior ... passed for 1,113 yards, ran for 951 and accounted for 18 total TDs that year ... a third-team Class 3A all-state quarterback, first-team all-area all-purpose choice and the unanimous District 29-3A MVP as a junior ... led the San Antonio area with 3,682 total yards (2,091 pass/1,591 rush) ... completed 55 percent (120-for-218) of his passes with 31 TDs ... averaged 9.5 yards per rush and reached paydirt 16 times ... named the District 29-3A Newcomer of the Year as a sophomore after accounting for 1,784 total yards (1,139 pass/645 rush) and 15 TDs (11 pass/four rush) ... coached by Larry Prince ... also an all-state discus performer as a senior.

#### Persono

Born Feb. 23, 1992 ... son of Linda and Rocky Hubble ... father played at Oklahoma from 1980-82 ... physical education major.





Sean 9 Ianno

PLACE-KICKER
6-3 • 200 • So.-1L
PFLUGERVILLE, TEXAS
(PFLUGERVILLE HS)

#### Redshirt Freshman (2011)

Kicked in all 10 contests and led the team with 64 points ... connected on all 31 of his PATs and was good on 11-of-18 (61.1 percent) field-goal attempts ... booted a career-best four FGs (21/45/25/42) and accounted for a school-record 18 points against Bacone (Sept. 24) ... kicked another three FGs against Georgia State (Oct. 29), including a game-tying 39-yarder with 24 seconds remaining and the winner from 32 yards out in overtime ... had a long of 48 yards against South Alabama (Oct. 8) ... five of his 42 kickoffs resulted in touchbacks ... redshirted in 2010.

#### **Prior To UTSA**

A second-team All-District 25-5A choice at punter and was tabbed team's Special Teams Player of the Year as a senior ... made 31-of-32 PATs and 11-of-14 FGs, recorded 25 touchbacks on 60 kickoffs and averaged 36.7 yards on 37 punts that season ... coached by George Herrmann ... played soccer before making the move to the gridiron prior to his senior campaign.

#### **Personal**

Born April 7, 1992 ... son of Karen and Anthony lanno ... economics major.



SCOTT Inskeep

Offensive Guard
6-4 • 300 • So.-1L
McAllen, Texas
(McAllen HS)

### Redshirt Freshman (2011)

Started all 10 games, the first eight at right guard and final two at right tackle ... offense averaged 26.6 points, 364.5 total yards (144.8 rush/219.7 pass) and 20 first downs per outing ... team rushed for a season-best 289 yards on 39 carries (7.4 avg.) against Minot State (Nov. 19) ... redshirted in 2010.

#### **Prior To UTSA**

Garnered honorable mention Class 5A all-state and All-Rio Grande Valley accolades as a senior ... a first-team All-District 30-5A selection his final two seasons ... averaged more than three pancake blocks per contest in 2009 ... an academic all-state selection ... coached by Tony Harris ... also a heavyweight wrestler who posted a 154-17 record in his four years on the mat ... a three-time all-state performer who placed fifth at the 2009 UIL Class 5A State Championships.

#### Personal

Born Sept. 30, 1991 ... son of Tammy and Gary Inskeep ... business management major.



Ja'Len 23 James

CORNERBACK
5-9 • 170 • FR.-HS
LAKE CHARLES, LA.
(LAGRANGE HS)

#### **Prior To UTSA**

Multi-positional athlete who earned all-district honors at three different positions following his final season ... tabbed first-team All-District 4-4A at kick returner and earned second-team mention at wide receiver and defensive back ... recorded 25 tackles, including three for loss, one fumble recovery and a forced fumble as a senior ... added 17 receptions for 202 yards (11.9 avg.) and four touchdowns in addition to rushing 55 times for 355 yards (6.5 avg.) and four more scores ... returned 15 kickoffs for 320 yards (21.3 avg.) and a pair of TDs and 18 punts for 234 yards (13.0 avg.) and two scores ... also an all-state track & field sprinter (100/200m).

#### **Personal**

Born March 18, 1994 ... son of Kimberly and Roderick James ... has yet to declare a major.



## **N**ic Johnston

SAFETY
6-2 • 200 • So.-1L
COPPELL, TEXAS
(COPPELL HS)

#### Redshirt Freshman (2011)

Started all 10 tilts at strong safety ("dawg")... ranked fourth on the team with 59 tackles (30 solos/29 assists) and his nine for loss stood second ... added three fumble recoveries, two interceptions and a pair of forced fumbles ... also defended three passes and registered a half sack ... had a season-high 11 stops (5 solos/6 assists), including 2.5 for loss, against Georgia State (Oct. 29) ... racked up 10 (5 solos) more two weeks later at McNeese State (Nov. 12) ... recovered two fumbles, picked off a pass and forced a fumble against Bacone (Sept. 24) ... other interception came against Minot State (Nov. 19)... redshirted in 2010.

#### **Prior To UTSA**

A 2009 first-team *Dallas Morning News* all-area choice ... led one of Metroplex's top defenses with 105 tackles (61 solo), three for loss, 14 pass breakups and seven interceptions ... also was named the District 6-5A Defensive Most Valuable Player ... coached by Joe McBride.

#### Persona

Born Dec. 13, 1991 ... son of Dianne and Chris Johnston ... exercise science major.





KAM JONES

WIDE RECEIVER 5-11 • 190 EDNA, TEXAS (EDNA HS)

Redshirt Freshman (2011)
Played all 10 games (8 starts) and accounted for a team-leading 88.1 all-purpose yards per game ... led the squad with 39 receptions for 578 yards (14.8 avg.) and scored three times (2 rec/1 rush) ... also ran 22 times for 127 yards and averaged 24.4 yards on seven kickoff returns ... returned the opening kickoff in program history 37 yards to set up the team's first-ever touchdown (vs. Northeastern State/Sept. 3) ... recorded seven catches for 103 yards at Sam Houston State (Oct. 1) to become the first receiver in program annals to eclipse the century mark ... hauled in five passes for 103 yards, including a 51-yarder that set up a touchdown, against South Alabama (Oct. 8) ... established school records with eight catches and 120 yards at McNeese State (Nov. 12) ... rushed for a career-high 47 yards, including a 22-yard score, on just four carries against Minot State (Nov. 19) ... redshirted in 2010.

**High school**Saw action at QB, WR, DB, K/PR and P ... the 2009 *Victoria Advocate* co-Offensive Player of the Year ... completed 132-of-211 passes (62.6 percent) for 1,891 yards and 13 TDs as a senior ... added 1,161 rushing yards and 15 scores on 162 carries (7.2 avg.) ... earned first-team All-District 28-3A honors at QB and second-team accolades at P ... played in the THSCA All-Star Game ... earned 2008 first-team All-District 28-3A accolades at DB and second-team honors at QB and P ... passed for 707 yards and six TDs, rushed for 389 and a pair of scores and caught 22 passes for 217 yards as a junior ... tossed for 1,109 yards and 11 TDs as a sophomore ... coached by Mike Pierce ... also was a first-team all-area guard for the basketball squad.

Born Feb. 13, 1992 ... son of Gail and Gabe Jones ... economics major.



BRIAN KING

SAFETY 6-1 • 195 • So.-TR ORLANDO, FLA. (EVANS HS/ Hutchinson [Kan.] CC)

Signed his National Letter of Intent in December 2011 and began attending classes at UTSA last spring.

#### **Prior To UTSA**

Speedy and athletic defensive back ... spent the past two seasons at Hutchinson (Kan.) Community College but has not played since his senior year at Orlando (Fla.) Evans High School ... owns an 80-inch wingspan ... sat out the 2010 campaign as a redshirt ... was ranked as a top-10 safety in Central Florida by the Orlando Sentinel his final two prep seasons ... also an all-state track performer who clocked a 48-second quarter mile.

#### Personal

Born April 24, 1992 ... son of Melissa and Byron King ... criminal justice



## STEVEN $\Delta\Delta$ Kurfehs

LINEBACKER/SAFETY 6-2 • 225 • Jr.-1L SAN ANTONIO, TEXAS (O'CONNOR HS/ EASTERN NEW MEXICO)

Sophomore (2011)
Played in seven games, including six starts, before missing the last three contests due to injury, ... third on the team with 61 tackles (32 solos/29 assists), four of which were behind the line of scrimmage ... recorded double-digit tackles in three of his final five outings ... also registered a sack, three quarterback hurries, two interceptions, three pass breakups and a torced tumble ... became the first player in program history to record double-digit tackles when he racked up 13 (8 solos/5 assists) at Southern Utah (Sept. 17) ... accomplished the feat again two weeks later at #16 Sam Houston State (Oct. 1) with nine solo stops and four assists in addition to picking off a pass for the second consecutive week ... had a dozen tackles, two TFLs, one sack and a quarterback hurry against South Alabama (Oct. 8) ... added another program first against Bacone (Sept. 24) when he brought back an interception 45 yards for a touchdown (first defensive score) ... redshirted in 2010.

**Prior To UTSA**Came to UTSA as a walk-on in Fall 2010, but earned a scholarship at the conclusion of the "practice" season ... saw action in six games at Eastern New Mexico in 2009 and recorded a half dozen tackles (5 solos/1 assist) ... a two-year starter who played defensive back and wide receiver at the prep level ... a 2008 first-team All-District 28-5A selection ... collected 79 tackles (47 solos/32 assists), including two for loss, four interceptions, three pass breakups, a pair of forced tumbles and a fumble recovery as a senior ... also hauled in eight passes for 227 yards and four touchdowns that season ... an academic all-state honoree ... coached by Danny Padron.

Born March 5, 1991 ... son of Christine and Bill Kurfehs ... cousin, Corey Wootten, is a defensive end with the Chicago Bears ... exercise science major.



## NATE LEONARD

CENTER 6-0 • 285 • So.-1L McKINNEY, TEXAS (McKINNEY HS)

#### Redshirt Freshman (2011)

Started all 10 contests at center ... offense averaged 26.6 points, 364.5 total yards (144.8 rush/219.7 pass) and 20 first downs per outing ... team rushed for a season-best 289 yards on 39 carries (7.4 avg.) against Minot State (Nov. 19) ... redshirted in 2010.

#### **Prior To UTSA**

A 2009 honorable mention Class 4A all-state selection ... graded out at 85 percent with 50 pancake blocks and zero sacks allowed and also earned first-team All-District 9-4A accolades as a senior ... helped lead team to 2,564 passing yards and 1,290 yards on the ground in his final campaign ... garnered second-team All-District 9-4A accolades as a junior ... helped the Lions to back-to-back playoff appearances in his final two campaigns ... coached by Bobby Reyes ... also earned two letters in track & field and powerlifting ... an academic all-state honoree who graduated third in his senior class of 440 ... named the National Football Foundation Dallas Chapter's Outstanding Scholar-Athlete.

Born Aug. 10, 1991 ... son of the late Toni Lou and Billy Leonard ... physical education major.





JOSEPH 3

SAFETY
5-11 • 200 • So.-1L
SCHERTZ, TEXAS
(CLEMENS HS)

#### Freshman (2011)

Appeared in seven contests, primarily on special teams ... recorded five tackles (2 solos/3 assists) ... registered two stops at Southern Utah (Sept. 17) ... racked up two tackles, recorded a sack and blocked the first punt in program history against Bacone (Sept. 24).

#### **Prior To UTSA**

Picked off 16 passes and recorded eight return touchdowns (four punts/two kickoffs/two interceptions) during his decorated career ... a San Antonio Express-News first-team all-area and unanimous first-team All-District 27-4A selection as a senior ... racked up 106 tackles, six pass breakups, a pair of INTs and one blocked kick that year ... earned third-team Class 4A all-state, first-team all-area and first-team all-district honors as a junior ... collected 87 tackles, seven picks and two punt returns for scores that season ... an all-district pick as a sophomore after recording 87 stops, seven INTs and a pair of punt return TDs ... coached by Greg Ferrara.

#### **Personal**

Born July 30, 1993 ... son of Barbara Talamentez ... exercise science major.



SEAN Luchnick

SAFETY
5-11 • 200 • SR.-1L
SAN ANTONIO, TEXAS
(O'CONNOR HS/
PENN STATE)

### Junior (2011)


Appeared in six games on special teams ... recorded two tackles, one each against Georgia State (Oct. 29) and McNeese State (Nov. 12) ... sat out the 2010 season, as UTSA only practiced that fall.

#### **Prior To UTSA**

Transfer from Penn State ... a 2008 first-team San Antonio Express-News all-area and unanimous All-District 28-5A selection at O'Connor High ... set single-season school records with 65 receptions for 851 yards and 12 TDs as a senior to help the Panthers to a 9-3 record and the second round of the playoffs ... also averaged 23.4 yards per kickoff return and was a standout defensive back ... tabbed second-team All-District 28-5A as a junior after racking up 53 catches for 672 yards and 11 TDs ... an academic all-state honoree ... coached by Danny Padron ... also earned three letters in track & field.

#### Personal

Born Nov. 2, 1989 ... son of Maria and Lance Luchnick ... criminal justice major.



## Ashaad 97 Mabry

Defensive Tackle
6-3 • 300 • So.-1L
San Antonio, Texas
(MacArthur HS)

### Freshman (2011)

Played in all 10 contests, including four starts to end the campaign ... recorded 20 tackles (8 solos/12 assists), including three for loss and a sack, and four quarterback hurries ... racked up five assisted stops against South Alabama (Oct. 8) ... added four tackles and a TFL three weeks later against Georgia State (Oct. 29).

#### **Prior To UTSA**

Originally signed a National Letter of Intent with Oklahoma State in February 2010 ... a second-team all-area pick by the *San Antonio Express News* following a season that saw him help lead squad to a 12-2 record and spot in the Class 5A Division II State Quarterfinals ... finished the campaign with 75 tackles and three sacks ... that came on the heels of a junior season that saw him record 54 stops ... coached by Van Fuschak.

#### Personal

Born Nov. 4, 1992  $\dots$  son of Corchelle and Inard Mabry  $\dots$  has yet to declare a major.



## Marcellus Mack

WIDE RECEIVER
6-0 • 195 • So.-1L
GIDDINGS, TEXAS
(GIDDINGS HS)

### Redshirt Freshman (2011)

Saw action in all 10 games, including three starts (McMurry/Georgia State/McNeese State) ... caught four passes for 34 yards and added six tackles (5 solos) on special teams ... recovered a fumble on a muffed punt return in the season opener against Northeastern State (Sept. 3) ... redshirted in 2010.

#### **Prior To UTSA**


Earned 2009 first-team All-District 25-3A accolades at both wide receiver and defensive back ... caught 37 passes for 789 yards and 10 TDs as a senior ... a second-team All-District 25-3A selection as a junior ... helped team to back-to-back district crowns and playoff appearances ... coached by Derek Fitzhenry ... earned four letters in track & field and helped team to a second-place finish at the Class 3A state meet ... also played baseball.

#### Persona

Born Feb. 25, 1992  $\dots$  son of Barbara and Reggie Mack  $\dots$  exercise science major.

## MEET THE ROADRUNNERS





Ferrington 58
Macon

DEFENSIVE TACKLE
5-11 • 290 • So.-1L
CORPUS CHRISTI, TEXAS
(CARROLL HS)

#### Redshirt Freshman (2011)

Started the opening five contests and appeared in all 10 games overall ... registered 15 tackles (8 solos/7 assists), 3.5 TFLs and 2.5 sacks ... recorded the first sack in program history in the season opener against Northeastern State (Sept. 3) ... added a season-best four stops in the 31-3 victory ... redshirted in 2010.

### **Prior To UTSA**

A 2009 third-team All-South Texas (Corpus Christi Caller-Times) and first-team All-District 27-5A selection ... recorded 81 tackles, eight sacks and one interception as a senior ... a first-team All-District 27-5A pick as a junior after posting 32 stops that season ... coached by Terry Morris.

#### Persona

Born April 29, 1992 ... son of Faryee and Prince Macon ... brother, Pryce played at Oklahoma from 2007-10 ... community health major.



Jesse Medrano

DEEP SNAPPER
5-9 • 215 • So.-1L
SAN ANTONIO, TEXAS
(JAY HS)

#### Redshirt Freshman (2011)

Served as team's deep snapper (punts) in eight contests ... team's punters averaged 35.6 yards per kick, pinned 12 punts inside the 20-yard line and forced a dozen fair catches.

#### **Prior To UTSA**

Saw action at deep snapper, tight end and wide receiver during his career ... started at wide receiver as a senior ... coached by Bobby Jack Goforth.

#### Persona

Born Sept. 22, 1992 ... son of Nancy and Daniel Medrano ... has yet to declare a major.



## Jeremiah 85 Moeller

TIGHT END
6-2 • 245 • JR.-1L
NEW BRAUNFELS, TEXAS
(CANYON HS)

#### Sophomore (2011)

Appeared in all 10 games and started against South Alabama (Oct. 8) and Minot State (Nov. 19) ... did not record any statistics, as he was primarily used as a blocker ... offense averaged 144.8 rushing yards per outing, including a season-best 289 on 39 carries (7.4 avg.) against Minot State ... sat out the 2010 season, as UTSA only practiced that fall.

#### **Prior to UTSA**

A two-time All-District 27-4A performer at defensive back his final two seasons ... registered 48 tackles and three interceptions as a junior ... played on both sides of the line of scrimmage during his career ... coached by Les Davis.

#### **Personal**

Born Jan. 8, 1991 ... son of Bittie and Hank Moeller ... communications major.



## Josiah Monroe

WIDE RECEIVER
5-6 • 170 • So.-1L
BASTROP, TEXAS
(BASTROP HS)

### Freshman (2011)

Played in all 10 tilts and drew a start at McNeese State (Nov. 12) ... recorded eight receptions for 86 yards and hauled in a 14-yard touchdown pass against Minot State (Nov. 19) ... returned one kickoff for 22 yards against McMurry (Sept. 10) ... caught a pair of passes against Bacone (Sept. 24) and Minot State.

### Prior To UTSA

Posted a 30-9 record as a prep starting quarterback ... earned 2010 honorable mention Class 4A all-state and Austin American-Statesman second-team All-Centex accolades ... also was tabbed Bastrop County's Most Valuable Player his final two seasons ... named District 16-4A MVP as a senior after racking up a school-record 5,158 yards of total offense to go along with 57 total touchdowns ... passed for 3,740 yards and 38 TDs (both program records) and added another 1,418 yards on the ground with 19 scores ... set school career records for total offense (10,257 yards) and passing yards (7,674) ... completed 154-of-289 passes for 2,314 yards and 22 TDs as a junior en route to being named the District 25-5A MVP ... also compiled 715 rushing yards and five TDs ... named the District 25-5A Newcomer of the Year as a sophomore ... connected on 112-of-211 attempts for 1,620 yards and a dozen scores ... also picked up 450 yards and five TDs on the ground that season ... coached by Gerald Perry.

#### **Personal**

Born Nov. 1, 1992 ... son of Mary and Ozie Monroe ... has yet to declare a major.





David 8 Morgan

TIGHT END
6-4 • 245 • So.-1L
MARBLE FALLS, TEXAS
(MARBLE FALLS HS)

Will miss the 2012 season with a leg injury.

#### Freshman (2011)

Played in all 10 games with a pair of starts at #16 Sam Houston State (Oct. 1) and UC Davis (Oct. 15) ... caught 13 passes for 214 yards and two touchdowns ... posted a season-long catch-and-run of 63 yards in the season opener against Northeastern State (Sept. 3) ... hauled in three passes for 35 yards and a 10-yard score at Southern Utah (Sept. 17) ... also reached paydirt from seven yards out at McNeese State (Nov. 12).

### **Prior To UTSA**

A 2010 second-team Class 4A all-state, Austin American-Statesman first-team All-Centex and first-team All-District 25-4A honoree at wide receiver ... caught 68 passes for 1,251 yards (18.4 avg.) and 14 touchdowns ... also earned honorable mention academic all-state accolades as a senior ... recorded 27 receptions for 478 yards (17.7 avg.) and eight TDs en route to first-team all-district honors as a junior ... a three-time academic all-district honoree ... coached by Cord Woerner.

#### Personal

Born May 19, 1993 ... son of Christine and David Morgan ... pre-business major.



Jason Neill

DEFENSIVE TACKLE
6-2 • 250 • So.-1L
FLOWER MOUND, TEXAS
(MARCUS HS)

### Freshman (2011)

Saw action in all 10 games, including a half dozen starts ... racked up 14 tackles (7 solos), including four for loss and a sack, and two quarterback hurries ... also returned an interception 67 yards for a touchdown in the season finale against Minot State (Nov. 19) ... posted a season-high six stops (3 solos), two TFLs and a sack at McNeese State (Nov. 12).

#### **Prior To UTSA**

Played quarterback as a sophomore and flourished when moved to the defensive line prior to his junior campaign ... tabbed the 2010 District 8-5A Defensive Player of the Year after registering 66 tackles, five sacks and an interception ... earned consensus first-team All-District 6-5A honors as a junior ... coached by Bryan Erwin.

#### Personal

Born Oct. 28, 1992 ... son of Rita and Jeff Neill ... exercise science major.



## Bennett 1 Okotcha

CORNERBACK
6-0 • 175 • FR.-TR
COPPELL, TEXAS
(COPPELL HS/
OKLAHOMA)


Will sit out the 2012 season after transferring from Oklahoma this fall and will have three years of eligibility remaining beginning in 2013.

#### **Prior to UTSA**

Sat out the 2011 campaign as a redshirt at Oklahoma ... two-year starter for head coach Joe McBride ... earned second-team Class 5A all-state, first-team all-area (*The Dallas Morning News*) and first-team All-District 7-5A honors as a senior ... recorded 37 tackles, intercepted three passes and broke up 13 that season in helping lead the Cowboys to a 13-1 record and a berth in the UIL 5A Division I state quarterfinals ... registered a pair of picks and also caught nine passes for 142 yards and a touchdown en route to all-district accolades as a junior.

#### Personal

Born Feb. 7, 1993 ... son of Stella and Ephraim Okotcha ... brother, Evans, is a junior running back for the Roadrunners ... undeclared major.



## Evans Okotcha

RUNNING BACK
5-9 • 220 • JR.-1L
COPPELL, TEXAS
(COPPELL HS/
PORTLAND STATE)

### Sophomore (2011)

Started five times and appeared in all 10 contests overall ... rushed for a team-leading 326 yards on 50 carries (6.5 avg.) and added 10 receptions for 148 yards ... also topped the squad with five total touchdowns (4 rush/1 pass) ... average score covered nearly 34 yards ... ran for a program record 106 yards on just eight totes and scored from 39 yards out against Bacone (Sept. 24) ... added 79 yards on just three carries, 77 of which came on a run to paydirt, against Minot State (Nov. 19) ... rushed for 25 yards and a score on eight attempts and caught three passes for 70 yards, including a 50-yard TD, against South Alabama (Oct. 8) ... redshirted in 2010.

#### **Prior to UTSA**

Played in 10 games at Portland State in 2009 ... rushed for 173 yards on 49 carries and scored one touchdown ... added five receptions for 31 yards ... also returned a kickoff for 23 yards ... a two-time first-team All-District 6-5A selection during his prep career ... ran for 1,095 yards on 127 totes (8.6 avg.) and reached paydirt a dozen times as a senior ... also racked up 35 catches for 353 yards and four scores that fall ... ran for 709 yards and 13 scores on 101 attempts (7.0 avg.) and hauled in 33 passes for 269 yards and another touchdown as a junior ... recorded 155 rushing yards on 33 carries and caught a 25-yard pass in his debut season in 2006 ... coached by Bob Shipley.

### **Personal**

Born Sept. 12, 1990  $\dots$  son of Stella and Ephraim Okotcha  $\dots$  business major.





RYAN POLITE

**Q**UARTERBACK 6-1 • 200 • Fr.-RS DESOTO, TEXAS (DESOTO HS)

Freshman (2011) Sat out the season as a redshirt.

#### **Prior To UTSA**

Became just the ninth player in Texas prep history to surpass 10,000 passing yards ... finished four-year career with the fourth-most completions (735/63.0 completion percentage), fifth-most yards (10,636) and eighth-most touchdown passes (94) in UIL annals ... earned second-team Class 5A all-state honors, named ESPN Dallas' 5A Offensive Player of the Year and tabbed the District 11-5A Most Valuable Player after leading team to its deposit playoff run since 2006. its deepest playoff run since 2006 ... connected on 284-of-416 passes (68.3 percent) for 4,095 yards and 37 scores as a senior ... added 275 rushing yards and 13 TDs that season ... was 250-for-387 (64.6 percent) for 4,051 yards and 39 scores as a junior ... also racked up 319 yards and reached paydirt three times on the ground ... completed 158-of-283 passes (55.8 percent) for 1,853 yards and 15 TDs as a sophomore ... totaled 419 rushing yards and a half dozen scores that year ... saw limited action as a freshman, including a pair of starts (43-of-81/684 yards/3 TDs) ... coached by Claude Mathis.

#### Personal

Born Oct. 25, 1992 ... son of Tracy and Brett Polite ... accounting major.



MAURICE Poullard

CORNERBACK 5-10 • 1*75* • JR.-TR HOUSTON, TEXAS (DOBIE HS/ BLINN [TEXAS] JC)

#### **Prior To UTSA**

A key member of the secondary at Blinn (Texas) Junior College the past two seasons ... Buccaneers racked up 17 victories during his career ... saw action in nine games as a sophomore and recorded 23 tackles (16 solos/7 assists), including a sack, and broke up a pair of passes ... also averaged 21.2 yards on five kickoff returns ... appeared in eight contests as a freshman and registered nine tackles (7 solos), an interception and three pass breakups ... a two-year starter and two-time all-district performer for head coach Bobby Cotton at Pasadena (Texas) Dobie High School.

#### Personal

Born April 28, 1992 ... son of Loretta and Kelvin Johnson ... business major.



## 53 BRANDON REEVES

LINEBACKER 5-11 • 220 • Sr.-1L SANTA CLARITA, CALIF. (CANYON HS/ PIERCE [CALIF.] JC)

Junior (2011)

Junior (2011)
Saw action in all 10 games with nine starts ... recorded a team-leading 69 tackles (27 solos/42 assists) ... second on the squad with six sacks and ranked third with 8.5 tackles for loss ... also had a pair of quarterback hurries, one forced fumble and a fumble recovery ... posted a season-high 11 stops (6 solos) at UC Davis (Oct. 15) ... added nine tackles against Minot State (Nov. 19) and had seven in four of his first five contests ... posted sacks in five of his outings with season bests of 1.5 against Northeastern State (Sept. 3) and Minot State.

#### **Prior To UTSA**

Two-year starter at Pierce (Calif.) College who played in 21 career games from 2009-10 ... led the team in tackles and tackles for loss both seasons ... posted 103 stops (59 solos/44 assists), including 11 for loss, as a sophomore en route to first-team all-conference honors ..., also blocked sophomore en route to tirst-team alt-conference notions ... also blocked two punts that year ... named first-team all-conference as a freshman after recording 99 tackles (49 solos/50 assists), 16 of which came behind the line of scrimmage ... also registered 1.5 sacks ... coached by Efrain Martinez ... helped high school team win the 2006 CIF Division I State Championship against perennial power Concord (Calif.) De La Salle.

### Personal

Born May 2, 1990 ... son of Denise and Mike Reeves ... American studies major.



## PAYTON RION

OFFENSIVE GUARD 6-3 • 280 • So.-1L BULVERDE, TEXAS (SMITHSON VALLEY HS)

#### Freshman (2011)

Started seven of the first eight contests and saw action in eight tilts overall ... did not play against South Alabama (Oct. 8) or at McNeese State (Nov. 12) due to injury ... offense averaged 27.3 points, 400.5 total yards (190.5 rush/210 pass) and 20 first downs in his eight appearances ... team rushed for a season-best 289 yards on 39 carries (7.4 avg.) against Minot State (Nov. 19).

### **Prior To UTSA**

Began prep career on defensive line but moved to offense for his final two seasons ... a 2010 honorable mention Class 4A all-state, San Antonio Express-News first-team all-area and unanimous first-team All-District 27-4A selection ... averaged more than three pancake blocks per game as a senior and 75 percent of team's rushing yards came with him leading the way ... made a successful transition from defensive end to offensive guard as a junior ... an academic all-district honoree ... coached by Larry Hill.

Born July 30, 1992 ... son of Becki and Dennis Rion ... pre-business major.





WILL 40
RITTER

DEFENSIVE END
6-1 • 230 • JR.-1L
ODESSA, TEXAS
(PERMIAN HS/
WESTERN ILLINOIS)

#### Sophomore (2011)

Played in seven games with five starting assignments ... recorded 14 tackles (7 solos), including 2.5 tackles for loss and 1.5 sacks, and a pair of QB hurries ... racked up a season-high five stops against Georgia State (Oct. 29) ... sat out the 2010 season after transferring, as UTSA only practiced that fall.

#### **Prior to UTSA**

Redshirted the 2009 campaign at Western Illinois ... earned All-District 2-5A honors as a prep senior after recording 46 tackles, including eight for loss and five sacks, 26 QB hurries and a fumble recovery ... helped lead team to undefeated regular seasons and 12-1 records overall in each of his final campaigns ... coached by Darren Allman.

#### **Personal**

Born April 5, 1991 ... son of Joanna McCracken and William Ritter Sr. ... father played defensive end at Texas Tech from 1992-94 ... psychology major.



MICHAEL ROBERSON

OFFENSIVE TACKLE
6-3 • 295 • FR.-RS
PFLUGERVILLE, TEXAS
(PFLUGERVILLE HS)

### Freshman (2011)

Sat out the season as a redshirt.

#### **Prior To UTSA**

Two-year letterwinner who served as a team captain as a senior ... earned 2010 honorable mention All-District 16-5A laurels ... also was on the powerlifting team his final year ... coached by George Herrmann.

#### Persona

Born Oct. 29, 1993 ... son of Carla Grace and James Roberson ... has a brother, Allen ... has yet to declare a major.



CODY ROGERS

DEFENSIVE END
6-0 • 240 • So.-1L
SAN ANTONIO, TEXAS
(BRANDEIS HS)

### Redshirt Freshman (2011)

Saw action in nine games at safety and linebacker ... started the final three contests ... registered 37 tackles (16 solos/21 assists), including a program-record 16 (7 solos/9 assists) at McNeese State (Nov. 12) ... also had a pair of six-tackle efforts against Bacone (Sept. 24) and Georgia State (Oct. 29) ... redshirted in 2010.

#### **Prior To UTSA**

A 2009 second-team Class 5A all-state honoree and also tabbed the *San Antonio Express-News* Area Defensive Player of the Year ... also earned first-team all-district honors and played in the THSCA All-Star Game ... collected 144 tackles, including 36 for loss, 19 sacks, a pair of interceptions and five blocked punts as a senior ... helped team post a 12-2 record, as it advanced to the quarterfinals of the state playoffs ... a second-team All-District 28-5A performer as a junior season after posting 94 stops ... coached John Campbell.

#### **Personal**

Born March 28, 1992 ... son of Jacky and Kevin Rogers ... physical education major.



JOHN ROPER

Defensive End 5-9 • 220 • So.-1L San Antonio, Texas (MacArthur HS)

#### Redshirt Freshman (2011)

Participated in all 10 tilts, primarily on special teams ... recorded a pair of solo tackles, both of which came at #16 Sam Houston State ... added a two-yard first-down rush on a fake punt against South Alabama (Oct. 8) ... redshirted in 2010.

#### **Prior To UTSA**

Two-year starter at defensive end and linebacker ... recorded 40 tackles and three sacks as a senior ... coached by Van Fuschak.

#### **Personal**

Born Feb. 27, 1992 ... son of Sonia and John Roper Sr. ... exercise science major.





Tre 1. Rosser

CORNERBACK
5-10 • 170 • FR.-HS
CLARKSVILLE, TEXAS
(CLARKSVILLE HS)

#### **Prior To UTSA**

Saw action at quarterback and defensive back during his prep career ... helped lead team to consecutive District 6-1A Championships his final two seasons ... earned 2011 third-team Class 1A all-state accolades and was a two-time District 6-1A and Red River Valley Most Valuable Player honoree ... completed 70-of-119 passes (58.8 percent) for 1,524 yards and 22 touchdowns as a senior ... added 1,011 rushing yards and a dozen scores on 117 carries that season ... also racked up 82 tackles (53 solos/29 assists) and a 95-yard fumble return to paydirt in 2011 ... passed for 1,120 yards and 17 touchdowns and added 1,256 rushing yards and 15 scores during his junior campaign ... accounted for 1,657 yards (925 rush/732 pass) of total offense as a sophomore in 2009 ... tabbed the District 12-2A Newcomer of the Year as a freshman after passing for 649 yards and a half dozen TDs and 699 more and seven scores on the ground ... also lettered in baseball, basketball and track & field ... coached by Dewaski Davis.

#### **Personal**

Born May 2, 1994 ... son of Angelia and H.B. Rosser Jr. ... pre-business major.



Mauricio 25
Sanchez

SAFETY
6-0 • 195 • So.-1L
SAN ANTONIO, TEXAS
(WARREN HS)

#### Freshman (2011)

Started seven games and appeared in nine overall ... recorded 44 tackles (17 solos/27 assists) and his forced fumble against Northeastern State (Sept. 3) was the first in program history ... added six stops in the 31-3 victory and seven two weeks later at Southern Utah (Sept. 17) ... posted a career-high dozen tackles (6 solos) at #16 Sam Houston State.

#### **Prior To UTSA**

Two-year team captain and Most Valuable Player who recorded more than 250 tackles his final two seasons ... posted 137 stops, four pass breakups and three interceptions en route to 2010 San Antonio Express-News first-team all-area and first-team All-District 27-5A accolades ... racked up 115 tackles and a pair of fumble recoveries as a junior and was a second-team All-District 28-5A selection ... coached by Bryan Dausin.

#### Personal

Born Sept. 26, 1992 ... son of Griselda and Javier Sanchez ... exercise science major.



## NATE 27 Shaw

Running Back
5-11 • 230 • So.-1L
Austin, Texas
(Anderson HS)

#### Redshirt Freshman (2011)

Played in nine games, primarily on special teams ... carried the ball four times for 16 yards and a five-yard touchdown in the season finale against Minot State (Nov. 19) ... also returned a kickoff 16 yards and registered a solo tackle at McNeese State (Nov. 12) ... saw action at deep snapper (punts) in two contests ... redshirted in 2010.

#### **Prior To UTSA**

A two-time team captain who played offensive guard and linebacker during his prep career ... earned All-District 25-5A laurels at guard his final two seasons ... tabbed honorable mention all-district at linebacker as a sophomore ... coached by Marc Reiland.

### **Personal**

Born Dec. 31, 1991 ... son of Daphine and Michael Shaw ... exercise science major.



## John Simmons

16

QUARTERBACK
6-2 • 200 • So.-SQ
NEW BRAUNFELS, TEXAS
(NEW BRAUNFELS HS)

#### Redshirt Freshman (2011)

Participated in four contests ... completed 5-of-6 passes for 49 yards and a score in addition to rushing nine times for 40 yards ... connected on 4-of-5 throws for 43 yards, including an 18-yard TD, and also racked up 45 yards on just five totes, including a 36-yarder, against Bacone (Sept. 24) ... redshirted in 2010.

#### **Prior To UTSA**

Began prep career at WR before shifting to QB late in his junior year ... earned second-team All-District 26-5A honors as a senior after throwing for 2,150 yards and rushing for another 978 ... helped lead team to an 11-4 record and a spot in the Class 5A Division II semifinals that fall ... a 2008 second-team all-district selection (utility) ... connected on 48-of-81 passes for 532 yards and four touchdowns the final three games of the season ... registered 18 receptions for 243 yards and three TDs before making the position switch that year ... coached by Chuck Caniford ... also played basketball and was a state qualifier in track & field.

#### Persona

Born Oct. 26, 1991 ... son of Kathy and David Simmons ... accounting/public relations major.





## CHEROD SIMPSON

RUNNING BACK 5-10 • 200 • Jr.-1L OAKLAND, CALIF. (Bishop O'Dowd HS/ TEXAS A&M-COMMERCE)

#### Freshman (2011)

Played in all 10 contests ... rushed 10 times for 27 yards and added seven catches for 79 yards, including a 22-yard touchdown against McMurry (Sept. 10) ... caught two passes for 46 yards in that contests and hauled in three for 22 in the season opener against Northeastern State (Sept. 3) ... added 17 rushing yards against Bacone (Sept. 24) ... redshirted in 2010.

#### **Prior To UTSA**

Saw action in seven games on special teams in 2009 as a freshman at Texas A&M-Commerce ... collected three unassisted tackles that year ... a two-year prep standout ... rushed for 1,066 yards on 181 carries as a senior and was named team's Most Valuable Player ... also presented with the National Football Foundation's and College Football Hall of Fame's Scholar-Athlete Award as a senior ... ran for more than 1,200 yards and 23 touchdowns as a junior.

Born May 11, 1991 ... son of Cheryl and Rodney Simpson ... exercise science major.



## ROBERT SINGLETARY

**DEFENSIVE END** 6-2 • 245 • So.-TR KINGWOOD, TEXAS (Kingwood HS/ BAYLOR)

Will sit out the 2012 season after transferring from Baylor this summer and will have two years of eligibility remaining beginning in 2013.

#### **Prior To UTSA**

Appeared in all 13 games, exclusively on special teams, at Baylor in 2011 ... recorded two tackles (vs. Stephen F. Austin/Washington) ... a three-year prep starter for head coach Dougald McDouglad ... earned second-team All-District 19-5A honors as a senior after registering 95 stops, a pair of sacks, three forced fumbles and three fumble recoveries in his first season at linebacker ... played wide receiver and tight end the previous year ... also a three-year basketball starter.

#### Personal

Born March 18, 1992 ... son of Carmen and Clem Singletary ... older brother, Mike, was an All-Big 12 basketball performer at Texas Tech from 2007-11 ... exercise science major.



## ERIC SOZA

QUARTERBACK 6-0 • 200 Jr.-1L BEEVILLE, TEXAS (JONES HS/ TEXAS STATE)

Sophomore (2011)
Started all 10 games in his first action since his senior year of high school in 2008... completed 172-of-307 passes (56 percent) for 2,148 yards and 14 touchdowns ... had five passes of at least 50 yards (three TDs) and averaged 24.9 yards per touchdown ... second on the team with 285 rushing yards and scored three times on 95 carries ... accounted for 243.3 yards of total offense per outing ... scored the first touchdown in program history when he reached paydirt from 14 yards out against Northeastern State (Sept. 3) ... led the offense to three TDs in its first three possessions in that contest ... connected on 17-of-29 passes for 237 yards and a pair of scores in addition to rushing for 102 yards on 14 totes in the historic 31-3 victory ... threw for a season-high 257 yards and two TDs at UC Davis (Oct. 15) ... added a pair of TD passes against McMurry (Sept. 10), South Alabama (Oct. 8), McNeese State (Nov. 12) and Minot State (Nov. 19) ... sat out the 2010 campaign, as UTSA only practiced that fall.

**Prior To UTSA**Transfer from Texas State, where he sat out as a redshirt in 2009 ... played for his father, Chris, at Beeville Jones High School ... totaled 8,052 passing yards and 86 touchdown passes to go along with 1,598 rushing yards and 29 TDs in his career ... also racked up 65 tackles and five interceptions ... passed for 1,248 yards and 25 TDs, rushed for 1,001 yards and 15 scores and registered 28 tackles and two picks as a senior ... named the All-South Texas Offensive Player of the Year, first-team all-area and District 30-4A MVP that season ... tabbed honorable mention all-state, first-team All-South Texas, all-area co-MVP and the district's Offensive Player of the Year as a junior ... the District 30-4A Offensive Player of the Year as a sophomore and Newcomer of the Year as a freshman ... a four-time district all-academic selection ... a starter in basketball and baseball and also lettered in golf and track & field.

**Personal**Born Aug. 12, 1990 ... son of Colleen and Chris Soza ... father currently is the head coach at Alice (Texas) High School ... physical education major.



## DARRIEN STARLING

CORNERBACK 5-9 • 190 • So.-1L TYLER, TEXAS (JOHN TYLER HS)

### Redshirt Freshman (2011)

Started all 10 contests ... made 35 tackles (23 solos/12 assists), registered a pair of interceptions and broke up four passes ... his pick against McMurry (Sept. 10) was the first in program history ... added a half dozen stops (5 solos) in that contest ... had a season-high seven tackles (4 solos) in the season opener against Northeastern State (Sept. 3) ... other INT came at McNeese State (Nov. 12) ... redshirted in 2010.

#### **Prior To UTSA**

Earned 2009 first-team All-East Texas (Tyler Morning Telegraph), first-team all-area and first-team All-District 11-5A accolades as a senior ... collected 33 tackles, intercepted five passes (one TD), broke up 12 passes and forced a pair of fumbles to help lead team to a 12-2 record and the fourth round of the state playoffs ... coached by for head coach Dereck Rush.

#### Personal

Born Jan. 13, 1992 ... son of Teresa Whitmill and Jerry Starling ... advertising/public relations major.





Kristian 38 Stern

Punter/Place-Kicker
5-11 • 175 • So.-SQ
San Antonio, Texas
(Alamo Heights HS)

### Redshirt Freshman (2011)

Served as the team's punter in the final four tilts ... punted 16 times for 655 yards (40.9 avg.) ... seven resulted in fair catches and five were dropped inside the 20-yard line ... averaged 49.3 yards per kick, including a seasonlong 52-yarder, at UC Davis (Oct. 15).

#### **Prior To UTSA**

Earned third-team Class 4A all-state, first-team all-area and unanimous first-team All-District 27-4A accolades as senior ... connected on 48 PATs and was good on 12-of-15 field goals with a long of 40 yards that season ... coached by Don Byrd.

#### Personal

Born Feb. 10, 1993 ... son of Karen and Dan Stern ... pre-business major.



Trevor Stevens

TIGHT END
6-4 • 245 • FR.-HS
FRIENDSWOOD, TEXAS
(FRIENDSWOOD HS)

#### **Prior To UTSA**

Three-year starter who caught 20 passes for 187 yards and five touchdowns during his prep career ... earned second-team All-District 24-4A honors his final two seasons ... hauled in 11 passes for 140 yards and four scores as a junior ... helped team post a 13-2 record and reach the Class 4A Division I semifinals that season ... coached by Steve Van Meter.

#### Personal

Born Feb. 19, 1994 ... son of Kelly and Eric Stevens ... pre-business major.



## Blake Terry

LINEBACKER
5-11 • 220 • So.-1L
DENTON, TEXAS
(GUYER HS)

#### Freshman (2011)

Saw action in nine games ... collected nine tackles (2 solos/7 assists), 1.5 TFLs and a sack against Bacone (Sept. 24) ... registered a pair of stops in four of his outings.

### **Prior To UTSA**

Prep squad won 38 games from 2008-10 ... earned first-team All-District 7-5A honors as a senior after recording 132 tackles, 14 QB hurries, four sacks, a fumble recovery and an interception from the defensive end spot ... team advanced to Class 5A Division II State Championship Game (lost to Cibolo Steele, 24-21) and finished the year with a 13-3 record ... a first-team All-District 5-4A selection at linebacker as a junior ... helped lead club to berths in the 2009 Class 4A and 2008 Class 5A Division I state semifinals ... coached by John Walsh.

### Personal

Born Oct. 3, 1991 ... son of Ruthie and Val Terry ... criminal justice major.



## Brian Vaughn

RUNNING BACK
5-6 • 170 • FR.-HS
FORT WORTH, TEXAS
(ALL SAINTS HS)

#### Prior To UTSA

Rushed 118 times for 1,068 yards (9.1 avg.) and 14 touchdowns en route to first-team All-Southwest Preparatory Conference honors as a senior ... also registered 22 receptions for 356 yards (16.2 avg.) and four more scores that season ... tabbed team's Offensive Most Valauble Player ... saw a majority of action on defense as a junior ... racked up 40 tackles (30 solos/10 assists), five pass breakups, two interceptions and a pair of fumble recoveries that year ... coached by Aaron Beck.

#### Personal

Born Dec. 2, 1993 ... son of leasha Stewart and Todd Vaughn ... prebusiness major.





Triston 14 Wade

SAFETY
5-11 • 170 • So.-1L
TYLER, TEXAS
(JOHN TYLER HS)

#### Freshman (2011)

Appeared in all 10 games and earned starts in four of the final five contests ... racked up 39 tackles (23 solos/16 assists), including one for loss, three forced fumbles, two fumble recoveries and a pair of interceptions (for 52 yards) ... finished the year strong with 22 stops over the final three tilts ... picked off passes against Bacone (Sept. 24) and Minot State (Nov. 19) ... recovered fumbles in October road outings at #16 Sam Houston State (Oct. 1) and UC Davis (Oct. 15) ... also forced fumbles in those two games.

#### **Prior To UTSA**

Earned 2010 second-team Class 4A all-state and first-team All-East Texas honors ... also was tabbed the District 14-4A Defensive Most Valuable Player after leading team with 122 tackles and six interceptions as a senior ... added a pair of forced fumbles, one sack and a fumble recovery while starting all 14 games ... coached by Dereck Rush.

#### Persona

Born May 19, 1993 ... son of Yu-Tandrain Smith and Reginald Wade ... pre-business major.



Josh 76 Walker

OFFENSIVE GUARD/TACKLE
6-3 • 290 • So.-SQ
LEAGUE CITY, TEXAS
(CLEAR SPRINGS HS)

### Freshman (2011)

Saw limited action in three games against McMurry (Sept. 10), at Southern Utah (Sept. 17) and versus Bacone (Sept. 24).

#### **Prior To UTSA**

Led team in all blocking categories as a senior ... tabbed second-team All-District 24-5A after registering 31 pancakes and 24 knockdown blocks his final season ... coached by Clint Hartman.

#### **Personal**

Born Dec. 23, 1992 ... son of Thomala and Christopher Walker ... preengineering major.



Josh 47 Ward

Punter/ Place-Kicker
5-10 • 225 • So.-1L
Pleasanton, Texas
(Pleasanton HS)

### Freshman (2011)

Appeared in the first six games before sustaining a season-ending injury ... averaged 35.1 yards on his 30 punts ... 10 landed inside the 20-yard line and six resulted in fair catches ... had two punts of 50 or more yards, including a career-long 52-yarder against Bacone (Sept. 24) ... also kicked off nine times.

#### **Prior To UTSA**

Earned 2010 second-team Class 3A all-state, San Antonio Express-News first-team all-area and unanimous All-District 28-3A honors ... connected on 11-of-13 field goals with a long of 42 yards as a senior ... also averaged 38.3 yards on 42 punts with a long of 53 and half of his 42 kickoffs were touchbacks ... earned all-area and all-district accolades as a junior after converting 19-of-22 PATs and 5-of-7 FGs, including two from 46 yards ... also averaged 40 yards per punt in 2009 ... garnered 2010 first-team academic all-state honors ... coached by Tab Dumont.

#### Personal

Born Feb. 15, 1993 ... son of Debbie and Jeff Ward ... pre-science major.



## Terrance Wilburn

RUNNING BACK
6-0 • 210 • Fr.-RS
SAN MARCOS, TEXAS
(SAN MARCOS HS)

#### Freshman (2011)

Sat out the season as a redshirt.

### **Prior To UTSA**

A versatile three-year starter who saw action at quarterback, running back, wide receiver, tight end, defensive line and safety during prep career ... a team captain his final two campaigns ... posted career stats of 1,109 rushing yards (5.3 avg.) and nine touchdowns on 209 carries and 21 receptions for 210 yards ... also was 5-for-11 for 109 yards passing ... added 82 tackles, including 21 for loss and eight sacks, and a pair of interceptions during his career ... rushed for 850 yards and eight TDs en route to second-team All-District 25-5A and Team Offensive Most Valuable Player honors at running back as a senior ... coached by Steve Van Nest.

#### Persona

Born July 24, 1993 ... son of Mikol and Anthony Wilburn ... brother, Mike, played receiver for UTSA during its inaugural 2011 season ... has yet to declare a major.

## MEET THE ROADRUNNERS





## Dan 9. Winter

Defensive End
6-3 • 245 • Jr.-TR
SAN JOSE, CALIF.
(WILLOW GLEN HS/
DE ANZA [CALIF.] JC)

#### **Prior To UTSA**

Registered 68 tackles (48 solos/20 assists), 24.5 tackles for loss and 12 sacks the last two seasons at De Anza (Calif.) College ... earned first-team All-Golden Gate Conference laurels following a sophomore campaign that saw him record 46 stops (30 solos/16 assists), including a team-leading 17 for loss and 6.5 sacks ... collected 22 tackles (18 solos/4 assists), 7.5 TFLs and squad-best 4.5 sacks as a freshman ... team won league title that season ... played defensive end, linebacker, running back and tight end during his prep career ... named league Defensive Player of the Year as a senior ... led team with 73 tackles (42 solos/31 assists) and 498 rushing yards (58 carries/8.6 avg.) that fall ... also racked up 2.5 sacks, scored 10 total touchdowns (9 rush/1 pass) and recorded 14 receptions for 197 yards (14.1 avg.) in 2009 ... posted 46 stops (26 solos/20 assists) during his junior campaign.

#### Personal

Born July 22, 1992 ... son of Pat and the late Charles Winter ... multidisciplinary studies major.



CHARLES WORT

SAFETY
6-1 • 200 • FR.-HS
NEW BRAUNFELS, TEXAS
(NEW BRAUNFELS HS)

#### **Prior To UTSA**

Earned first-team all-area honors from the San Antonio Express-News and also was a unanimous All-District 25-5A selection as a senior ... recorded 128 tackles, one sack, two interceptions and a pair of defensive touchdowns that season ... a second-team all-area and first-team all-district selection as a junior after racking up 110 stops and two interceptions ... coached by Chuck Caniford.

#### **Personal**

Born March 15, 1994 ... son of Linda and Brian Wort ... brother, Tom, is an All-Big 12 linebacker at Oklahoma ... also has an older sister, Catherine ... a native of England, he did not move to the United States until he was nine years old ... pre-science major.





XAVIAR 35 Archangel

CORNERBACK
5-10 • 175 • JR.-SQ
PORT LAVACA, TEXAS
(CALHOUN HS)



Codie Brooks

DEFENSIVE END
6-1 • 245 • FR.-HS
SEGUIN, TEXAS
(SEGUIN HS)

94



JERRY 39 BYNUM

RUNNING BACK
6-0 • 180 • Fr.-HS
HOUSTON, TEXAS
(ALIEF ELSIK HS)



DONTAE 35
CAINE

CORNERBACK
5-9 • 170 • FR.-HS
DICKINSON, TEXAS
(DICKINSON HS)



Parker 46
Cundiff

PLACE\_KICKER/PUNTER
6-1 • 230 • Sr.-SQ
SAN ANTONIO, TEXAS
(WARREN HS)



RILEIGH 16
DAVIS

WIDE RECEIVER
5-9 • 150 • FR.-HS
SAN ANGELO, TEXAS
(CENTRAL HS)



ALEX Delgado

OFFENSIVE TACKLE
6-5 • 305 • FR.-HS
BOERNE, TEXAS
(BOERNE HS)

77



SEAN EVANS

LINEBACKER
6-1 • 220 • Fr.-HS
DUNCANVILLE, TEXAS
(DUNCANVILLE HS)

39

26



Andy 57 Flores

CENTER
6-0 • 265 • FR.-RS
AUSTIN, TEXAS
(McCallum HS)



AARON Grubb

WIDE RECEIVER
5-8 • 170 • FR.-HS
LA VERNIA, TEXAS
(LA VERNIA HS)



45

42

29

89



Gage 48 Hadlock

SAFETY
5-11 • 190 • Fr.-HS
NEW BRAUNFELS, TEXAS
(CANYON HS)



Drew Johnson

DEEP SNAPPER
6-0 • 220 • So.-RS
DENTON, TEXAS
(GUYER HS/
SAM HOUSTON STATE)



CADE 46
LAUFER

TIGHT END
6-2 • 225 • FR.-RS
HOUSTON, TEXAS
(WESTSIDE HS)



Sal Martinez

SAFETY
6-0 • 200 • FR.-HS
EDINBURG, TEXAS
(EDINBURG HS)



Travis 14 Menn

QUARTERBACK
6-5 • 205 • So.-SQ
SAN ANTONIO, TEXAS
(ROOSEVELT HS)



Wes Meridith

WIDE RECEIVER
6-1 • 175 • FR.-HS
GLENDALE, ARIZ.
(MOUNTAIN RIDGE HS)



DALTON 56
MILLER

LINEBACKER
5-11 • 220 • FR.-HS
SAN ANTONIO, TEXAS
(WARREN HS)



Austin Rushing

TIGHT END
6-1 • 225 • FR.-RS
SAN ANTONIO, TEXAS
(TAFT HS)



Brent Swanson

CENTER
5-11 • 280 • Fr.-HS
CORPUS CHRISTI, TEXAS
(CARROLL HS)

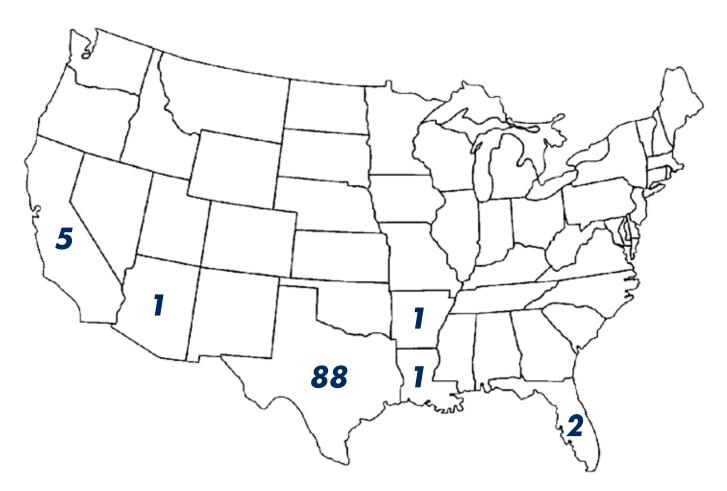


Christian 30 Wood-Dvorak

LINEBACKER
6-4 • 210 • So.-TR
HALLETTSVILLE, TEXAS
(HALLETTSVILLE HS/
SOUTHWESTERN ASSEMBLIES OF GOD)

69





## Seniors (6)

Franky Anaya, DT Parker Cundiff, P Lekenwic Haynes, DE Patrick Hoog, OT Sean Luchnick, S Brandon Reeves, LB

## Juniors (15)

Xaviar Archangel, CB
Cody Berry, S
Erik Brown, CB
Tucker Carter, QB
Brandon Guerrero, LB
Jarron Harris, DE
Cole Hicks, WR
Steven Kurfehs, LB
Jeremiah Moeller, TE
Evans Okotcha, RB
Maurice Poullard, CB
William Ritter, DE
CheRod Simpson, RB
Eric Soza, QB
Dan Winter, DE

## Sophomores (42)

Crosby Adams, CB Brandon Armstrong, RB Richard Burge, DT Miguellino Byrd, S Brandon Freeman, WR David Glasco II, RB Seth Grubb, WR Cody Harris, OG Kenny Harrison, WR Dominique Henderson, DT Earon Holmes, WR Cole Hubble, TE Sean lanno, PK Scott Inskeep, OG Drew Johnson, DS Nic Johnston, S Kam Jones, WR Brian King, S Nate Leonard, C Joseph Lizcano, S Ashaad Mabry, DT Marcellus Mack, WR Ferrington Macon, DT Jesse Medrano, DS Travis Menn, QB Josiah Monroe, WR

David Morgan, TE Jason Neill, DT Payton Rion, OG Cody Rogers, DE John Roper, DE Mauricio Sanchez, S Nate Shaw, RB John Simmons, QB Robert Singletary, DE Darrien Starling, CB Kristian Stern, P/PK Blake Terry, LB Triston Wade, S Josh Walker, OT Josh Ward, P/PK Christian Wood-Dvorak, DE

## Freshmen (35)

Jamie Bernal, OG Kenny Bias, WR Brendon Brinkmann, DE Codie Brooks, LB Jerry Bynum, RB Dontae Caine, CB William Cavanaugh, C Cody Cole, OG Treston Coleman, RB

Zach Conque, QB Rileigh Davis, WR Alex Delgado, OT Drew Douglas, LB Sean Evans, LB Andy Flores, C Jordan Gray, TE Aaron Grubb, WR Gage Hadlock, S Sean Hesler, WR Zach Hester, OT Ja'Len James, CB Cade Laufer, TE Sal Martinez, S Wes Meridith, WR Dalton Miller, LB Bennett Okotcha, CB Ryan Polite, QB Michael Roberson, OT Tre Rosser, CB Austin Rushing, TE Trevor Stevens, TE Brent Swanson, C Brian Vaughn, RB Terrance Wilburn, RB Charles Wort, S

# 2011 SEASON REVIEW





## 2011 UTSA FINAL STATISTICS

## **SCHEDULE/RESULTS**

	JUILD	OLL/ IX				
Date	Opponent		Score	Record	Time	Attend
Sept. 3	NORTHEASTERN STATE	W	_ 31-3	1-0	_ 2:54	_ 56,743
Sept. 10	_MCMURRY	L	_21-24 _	1-1	_ 3:08	_ 31,634
Sept. 17	_at Southern Utah	L	_22-45 _	1-2	_ 2:55	8,683
Sept. 24	BACONE	W	_ 54-7	2-2	_ 3:23	33,517
Oct. 1	_at #16 Sam Houston State	L	_ 7-22	2-3	_ 3:00	6,889
Oct. 8	_SOUTH ALABAMA	L (OT)	_27-30 _	2-4	_ 3:12	_ 32,886
Oct. 15	_at UC Davis	L	_1 <i>7-</i> 38 _	2-5	_ 2:59	8,876
Oct. 29		_ W (OT) _	_1 <i>7</i> -14 _	3-5	_ 3:14	_ 25,977
Nov. 12	_at McNeese State	L	_21-24 _	3-6	2:55	_ 11,463
Nov. 19	_MINOT STATE	W	_ 49-7	4-6	_ 3:06	_ 32,369

SCORING	TEAM	STATISTICS	
Points Per Game			OPP
Points Per Game	SCORING	266	214
FIRST DOWNS Rushing	Points Per Game	26.6	21.4
Passing         97         84           Penally         21         21           RUSHING YARDAGE         1448         1262           Yards gained rushing         1716         1558           Yards lost rushing         268         296           Rushing Athempts         347         365           Average Per Rush         4.2         3.5           Average Per Game         144.8         126.2           TDs Rushing         16         15           PASSING YARDAGE         2197         2123           Comp-Att-Int         177-313-9         149-274-10           Average Per Gass         7.0         7.7           Average Per Game         219.7         212.3           TDs Possing         15         11           TOTAL OFFENSE         3645         3385           Total Plays         660         639           Average Per Bloy         5.5         5.3           Average Per Game         364.5         338.5           Total Plays         660         639           Average Per Game         364.5         338.5           KICK RETURNS: #Yards         15-104         23-257           INT RETURNS: #Yards	FIRST DOWNS	200	168
Penally         21         21           RUSHING YARDAGE         1448         1262           Yards gained rushing         1716         1558           Yards lost rushing         268         296           Rushing Altempts         347         365           Average Per Rush         4.2         3.5           Average Per Game         144.8         126.2           TDs Rushing         16         15           PASSING YARDAGE         2197         2123           Comp-Alt-Int         177-313-9         149-274-10           Average Per Gas         7.0         7.7           Average Per Game         219.7         212.3           Tos Passing         15         11           TOTAL OFFENSE         3645         3385           Total Plays         660         639           Average Per Game         364.5         338.5           KICK RETURNS: #Yards         38.890         41-64           PUNT RETURNS: #Yards         15-104         23-257           INT RETURNS: #Yards         15-104         23-257           INT RETURN AVERAGE         23.4         16.2           PUNT RETURN AVERAGE         23.4         16.2	Rushing	82	63
RUSHING YARDAGE	Passing	97	84
Yards gained rushing         1716         1558           Yards lost rushing         268         296           Rushing Attempts         347         365           Average Per Rush         4.2         3.5           Average Per Game         144.8         126.2           TDs Rushing         16         15           PASSING YARDAGE         2197         2123           Comp-Att-Int         177-313-9         149-274-10           Average Per Pass         7.0         7.7           Average Per Catch         12.4         14.2           Average Per Catch         12.4         14.2           Average Per Game         219.7         212.3           Total Plays         660         639           Average Per Game         3645         338.5           Total Plays         660         639           Average Per Play         5.5         5.3           Average Per Game         364.5         338.5           KICK RETURNS: #Yards         38-890         41-664           PUNT RETURNS: #Yards         15-104         23-257           INT RETURNS: #Yards         15-104         23-257           INT RETURN AVERAGE         23.4         16.2	Penalty	21	21
Average Per Rush	RUSHING YARDAGE	1448	1262
Average Per Rush	Yards gained rushing	1716	1558
Average Per Rush	Yards lost rushing	268	296
Dis Rushing	Rushing Affempts	34/	365
Dis Rushing	Average Per Rush	4.2	3.5
Dis Rushing	Average Per Game	144.8	126.2
Average Per Catch	IDs Rushing	16	15
Average Per Catch	PASSING YARDAGE	2197	2123
Average Per Catch         12.4         14.2           Average Per Game         219.7         212.3           TDs Passing         15         11           TOTAL OFFENSE         3645         3385           Total Plays         660         639           Average Per Play         5.5         5.3           Average Per Game         364.5         338.5           KICK RETURNS: #Yards         38-890         41-664           PUNT RETURNS: #Yards         15-104         23-257           INT RETURNS: #Yards         10-202         9-112           KICK RETURN AVERAGE         23.4         16.2           PUNT RETURN AVERAGE         6.9         11.2           INT RETURN AVERAGE         20.2         12.4           FUMBLES-LOST         25-11         21-11           PENALTIES-Yards         63-632         85-714           Average Per Game         63.2         71.4           PUNTS-Yards         47-1707         55-2107           Average Per Punt         36.3         38.3           Net punt average         29.6         34.6           TIME OF POSSESSION/Game         30:09         29:51           3RD-DOWN Conversions         52/134         <	Comp-Att-Int	1 <i>77</i> -313-9	149-274-10
TDs Passing         15         11           TOTAL OFFENSE         3645         3385           Total Plays         660         639           Average Per Play         5.5         5.3           Average Per Game         364.5         338.5           KICK RETURNS: #-Yards         38-890         41-664           PUNIT RETURNS: #-Yards         15-104         23-257           INT RETURNS: #-Yards         10-202         9-112           KICK RETURN AVERAGE         23.4         16-2           PUNT RETURN AVERAGE         6.9         11.2           INT RETURN AVERAGE         20.2         12.4           FUMBLES-LOST         25-11         21-11           PENALTIES-Yards         63-632         85-714           Average Per Game         63.2         71.4           PUNTS-Yards         47-1707         55-2107           Average Per Punt         36.3         38.3           Net punt average         29.6         34.6           TIME OF POSSESSION/Game         30:09         29:51           3RD-DOWN Conversions         52/134         45/135           3rd-Down Pct         39%         33%           4TH-DOWN Conversions         9/16	Average Per Pass	7.0	7.7
TDs Passing         15         11           TOTAL OFFENSE         3645         3385           Total Plays         660         639           Average Per Play         5.5         5.3           Average Per Game         364.5         338.5           KICK RETURNS: #-Yards         38-890         41-664           PUNIT RETURNS: #-Yards         15-104         23-257           INT RETURNS: #-Yards         10-202         9-112           KICK RETURN AVERAGE         23.4         16-2           PUNT RETURN AVERAGE         6.9         11.2           INT RETURN AVERAGE         20.2         12.4           FUMBLES-LOST         25-11         21-11           PENALTIES-Yards         63-632         85-714           Average Per Game         63.2         71.4           PUNTS-Yards         47-1707         55-2107           Average Per Punt         36.3         38.3           Net punt average         29.6         34.6           TIME OF POSSESSION/Game         30:09         29:51           3RD-DOWN Conversions         52/134         45/135           3rd-Down Pct         39%         33%           4TH-DOWN Conversions         9/16	Average Per Catch	12.4	14.2
TOTAL OFFENSE         3645         3385           Total Plays         660         639           Average Per Play         5.5         5.3           Average Per Game         364.5         338.5           KICK RETURNS: #Yards         38.890         41-664           PUNT RETURNS: #Yards         10-202         9-112           KICK RETURN AVERAGE         23.4         16.2           PUNT RETURN AVERAGE         6.9         11.2           INT RETURN AVERAGE         20.2         12.4           FUMBLES-LOST         25-11         21-11           PENALTIES-Yards         63-632         85-714           Average Per Game         63.2         71.4           PUNTS-Yards         47-1707         55-2107           Average Per Punt         36.3         38.3           Net punt average         29.6         34.6           IIME OF POSSESSION/Game         30:09         29:51           3RD-DOWN Conversions         52/134         45/135           3rd-Down Pct         39%         33%           4TH-DOWN Conversions         9/16         6/10           4H-Down Pct         56%         60%           SACKS BY-Yards         15         -3	Average Per Game	219.7	212.3
Total Plays         660         639           Average Per Play         5.5         5.3           Average Per Game         364.5         338.5           KICK RETURNS: #-Yards         38-890         41-664           PUNT RETURNS: #-Yards         15-104         23-257           INT RETURNS: #-Yards         10-202         9-112           KICK RETURN AVERAGE         23.4         16.2           PUNT RETURN AVERAGE         6.9         11.2           INT RETURN AVERAGE         6.9         11.2           INT RETURN AVERAGE         20.2         12.4           FUMBLES-LOST         25-11         21-11           PENALTIES-Yards         63-632         85-714           Average Per Game         63.2         71.4           PUNTS-Yards         47-1707         55-2107           Average Per Punt         36.3         38.3           Net punt average         29.6         34.6           TIME OF POSSESSION/Game         30:09         29:51           3RD-DOWN Conversions         52/134         45/135           3rd-Down Pct         39%         33%           4TH-DOWN Conversions         9/16         6/10           4th-Down Pct         56%	IDs Passing	15	
Average Per Game       364.5       338.5         KICK RETURNS: #Yards       38-890       41-664         PUNT RETURNS: #Yards       15-104       23-257         INT RETURNS: #Yards       10-202       9-112         KICK RETURN AVERAGE       23.4       16.2         PUNT RETURN AVERAGE       6.9       11.2         INT RETURN AVERAGE       20.2       12.4         FUMBLES-LOST       25-11       21-11         PENALTIES-Yards       63-632       85-714         Average Per Game       63.2       71.4         PUNTS-Yards       47-1707       55-2107         Average Per Punt       36.3       38.3         Net punt average       29.6       34.6         TIME OF POSSESSION/Game       30:09       29:51         3RD-DOWN Conversions       52/134       45/135         3rd-Down Pct       39%       33%         4TH-DOWN Conversions       9/16       6/10         4th-Down Pct       56%       60%         SACKS BY-Yards       15       -3         TOUCHDOWNS SCORED       33       28         FIELD GOALS-ATTEMPTS       11-18       6-15         ON-SIDE KICKS       00       1-1	TOTAL OFFENSE	3645	3385
Average Per Game       364.5       338.5         KICK RETURNS: #Yards       38-890       41-664         PUNT RETURNS: #Yards       15-104       23-257         INT RETURNS: #Yards       10-202       9-112         KICK RETURN AVERAGE       23.4       16.2         PUNT RETURN AVERAGE       6.9       11.2         INT RETURN AVERAGE       20.2       12.4         FUMBLES-LOST       25-11       21-11         PENALTIES-Yards       63-632       85-714         Average Per Game       63.2       71.4         PUNTS-Yards       47-1707       55-2107         Average Per Punt       36.3       38.3         Net punt average       29.6       34.6         TIME OF POSSESSION/Game       30:09       29:51         3RD-DOWN Conversions       52/134       45/135         3rd-Down Pct       39%       33%         4TH-DOWN Conversions       9/16       6/10         4th-Down Pct       56%       60%         SACKS BY-Yards       15       -3         TOUCHDOWNS SCORED       33       28         FIELD GOALS-ATTEMPTS       11-18       6-15         ON-SIDE KICKS       00       1-1	Total Plays	660	639
KICK RETURNS: #-Yards       38-890       41-664         PUNT RETURNS: #-Yards       15-104       23-257         INT RETURNS: #-Yards       10-202       9-112         KICK RETURN AVERAGE       23.4       16.2         PUNT RETURN AVERAGE       6.9       11.2         INT RETURN AVERAGE       20.2       12.4         FUMBLES-LOST       25-11       21-11         PENALTIES-Yards       63-632       85-714         Average Per Game       63.2       71.4         PUNTS-Yards       47-1707       55-2107         Average Per Punt       36.3       38.3         Net punt average       29.6       34.6         TIME OF POSSESSION/Game       30:09       29:51         3RD-DOWN Conversions       52/134       45/135         3rd-Down Pct       39%       33%         4TH-DOWN Conversions       9/16       6/10         4th-Down Pct       56%       60%         SACKS BY-Yards       26-194       16-110         MISC YARDS       15       -3         TOUCHDOWNS SCORED       33       28         FIELD GOALS-ATTEMPTS       11-18       6-15         ON-SIDE KICKS       00       1-1	Average Per Play	5.5	5.3
PUNT RETURNS: #-Yards         15-104         23-257           INT RETURNS: #-Yards         10-202         9-112           KICK RETURN AVERAGE         23.4         16.2           PUNT RETURN AVERAGE         6.9         11.2           INT RETURN AVERAGE         20.2         12.4           FUMBLES-LOST         25-11         21-11           PENALTIES-Yards         63-632         85-714           Average Per Game         63.2         71.4           PUNTS-Yards         47-1707         55-2107           Average Per Punt         36.3         38.3           Net punt average         29.6         34.6           TIME OF POSSESSION/Game         30:09         29:51           3RD-DOWN Conversions         52/134         45/135           3rd-Down Pct         39%         33%           4TH-DOWN Conversions         9/16         6/10           4th-Down Pct         56%         60%           SACKS BY-Yards         26-194         16-110           MISC YARDS         15         -3           TOUCHDOWNS SCORED         33         28           FIELD GOALS-ATTEMPTS         11-18         6-15           ON-SIDE KICKS         0-0         1-1	Average Per Game	364.5	338.5
INT RETURNS: #-Yards	KICK RETURNS: #-Yards	38-890	41-664
KICK RETURN AVERAGE       23.4       16.2         PUNT RETURN AVERAGE       6.9       11.2         INT RETURN AVERAGE       20.2       12.4         FUMBLES-LOST       25-11       21-11         PENALTIES-Yards       63-632       85-714         Average Per Game       63.2       71.4         PUNTS-Yards       47-1707       55-2107         Average Per Punt       36.3       38.3         Net punt average       29.6       34.6         TIME OF POSSESSION/Game       30:09       29:51         3RD-DOWN Conversions       52/134       45/135         3rd-Down Pct       39%       33%         4TH-DOWN Conversions       9/16       6/10         4th-Down Pct       56%       60%         SACKS BY-Yards       26-194       16-110         MISC YARDS       15       -3         TOUCHDOWNS SCORED       33       28         FIELD GOALS-ATTEMPTS       11-18       6-15         ON-SIDE KICKS       0-0       1-1         RED-ZONE SCORES       (29-37) 78%       (20-29) 69%         RED-ZONE TOUCHDOWNS       (22-37) 59%       (15-29) 52%         PAT-ATTEMPTS       (31-31) 100%       (26-27) 96%	PUNI RETURNS: #-Yards	15-104	23-25/
PUNT RETURN AVERAGE         6.9         11.2           INT RETURN AVERAGE         20.2         12.4           FUMBLES-LOST         25-11         21-11           PENALTIES-Yards         63-632         85-714           Average Per Game         63.2         71.4           PUNTS-Yards         47-1707         55-2107           Average Per Punt         36.3         38.3           Net punt average         29.6         34.6           TIME OF POSSESSION/Game         30:09         29:51           3RD-DOWN Conversions         52/134         45/135           3rd-Down Pct         39%         33%           4TH-DOWN Conversions         9/16         6/10           4th-Down Pct         56%         60%           SACKS BY-Yards         26-194         16-110           MISC YARDS         15         -3           TOUCHDOWNS SCORED         33         28           FIELD GOALS-ATTEMPTS         11-18         6-15           ON-SIDE KICKS         0-0         1-1           RED-ZONE SCORES         (29-37) 78%         (20-29) 69%           RED-ZONE TOUCHDOWNS         (22-37) 59%         (15-29) 52%           PAT-ATTEMPTS         (31-31) 100%	INI RETURNS: #-Yards	10-202	9-112
INT RETURN AVERAGE	KICK RETURN AVERAGE	23.4	16.2
PENALTIES-Yards       63-632       85-714         Average Per Game       63.2       71.4         PUNTS-Yards       47-1707       55-2107         Average Per Punt       36.3       38.3         Net punt average       29.6       34.6         TIME OF POSSESSION/Game       30:09       29:51         3RD-DOWN Conversions       52/134       45/135         3rd-Down Pct       39%       33%         4TH-DOWN Conversions       9/16       6/10         4th-Down Pct       56%       60%         SACKS BY-Yards       26-194       16-110         MISC YARDS       15       -3         TOUCHDOWNS SCORED       33       28         FIELD GOALS-ATTEMPTS       11-18       6-15         ON-SIDE KICKS       0-0       1-1         RED-ZONE SCORES       (29-37) 78%       (20-29) 69%         RED-ZONE TOUCHDOWNS       (22-37) 59%       (15-29) 52%         PAT-ATTEMPTS       (31-31) 100%       (26-27) 96%         ATTENDANCE       213126       35911         Games/Avg Per Game       6/35521       4/8978	PUNI RETURN AVERAGE	6.9	11.2
PENALTIES-Yards       63-632       85-714         Average Per Game       63.2       71.4         PUNTS-Yards       47-1707       55-2107         Average Per Punt       36.3       38.3         Net punt average       29.6       34.6         TIME OF POSSESSION/Game       30:09       29:51         3RD-DOWN Conversions       52/134       45/135         3rd-Down Pct       39%       33%         4TH-DOWN Conversions       9/16       6/10         4th-Down Pct       56%       60%         SACKS BY-Yards       26-194       16-110         MISC YARDS       15       -3         TOUCHDOWNS SCORED       33       28         FIELD GOALS-ATTEMPTS       11-18       6-15         ON-SIDE KICKS       0-0       1-1         RED-ZONE SCORES       (29-37) 78%       (20-29) 69%         RED-ZONE TOUCHDOWNS       (22-37) 59%       (15-29) 52%         PAT-ATTEMPTS       (31-31) 100%       (26-27) 96%         ATTENDANCE       213126       35911         Games/Avg Per Game       6/35521       4/8978	INI RETURN AVERAGE	20.2	12.4
Average Per Game       63.2       71.4         PUNTS-Yards       47-1707       55-2107         Average Per Punt       36.3       38.3         Net punt average       29.6       34.6         TIME OF POSSESSION/Game       30:09       29:51         3RD-DOWN Conversions       52/134       45/135         3rd-Down Pct       39%       33%         4TH-DOWN Conversions       9/16       6/10         4th-Down Pct       56%       60%         SACKS BY-Yards       26-194       16-110         MISC YARDS       15       -3         TOUCHDOWNS SCORED       33       28         FIELD GOALS-ATTEMPTS       11-18       6-15         ON-SIDE KICKS       0-0       1-1         RED-ZONE SCORES       (29-37) 78%       (20-29) 69%         RED-ZONE TOUCHDOWNS       (22-37) 59%       (15-29) 52%         PAT-ATTEMPTS       (31-31) 100%       (26-27) 96%         ATTENDANCE       213126       35911         Games/Avg Per Game       6/35521       4/8978	FUMBLES-LOST	25-11	21-11
Average Per Punt       36.3       38.3         Net punt average       29.6       34.6         TIME OF POSSESSION/Game       30:09       29:51         3RD-DOWN Conversions       52/134       45/135         3rd-Down Pct       39%       33%         4TH-DOWN Conversions       9/16       6/10         4th-Down Pct       56%       60%         SACKS BY-Yards       26-194       16-110         MISC YARDS       15       -3         TOUCHDOWNS SCORED       33       28         FIELD GOALS-ATTEMPTS       11-18       6-15         ON-SIDE KICKS       0-0       1-1         RED-ZONE SCORES       (29-37) 78%       (20-29) 69%         RED-ZONE TOUCHDOWNS       (22-37) 59%       (15-29) 52%         PAT-AITEMPTS       (31-31) 100%       (26-27) 96%         ATTENDANCE       213126       35911         Games/Avg Per Game       6/35521       4/8978	PENALIES-Yards	03-032	85-/ 14
Average Per Punt       36.3       38.3         Net punt average       29.6       34.6         TIME OF POSSESSION/Game       30:09       29:51         3RD-DOWN Conversions       52/134       45/135         3rd-Down Pct       39%       33%         4TH-DOWN Conversions       9/16       6/10         4th-Down Pct       56%       60%         SACKS BY-Yards       26-194       16-110         MISC YARDS       15       -3         TOUCHDOWNS SCORED       33       28         FIELD GOALS-ATTEMPTS       11-18       6-15         ON-SIDE KICKS       0-0       1-1         RED-ZONE SCORES       (29-37) 78%       (20-29) 69%         RED-ZONE TOUCHDOWNS       (22-37) 59%       (15-29) 52%         PAT-AITEMPTS       (31-31) 100%       (26-27) 96%         ATTENDANCE       213126       35911         Games/Avg Per Game       6/35521       4/8978	Average Per Game	03.2	/1.4
Net punt average         29.6         34.6           TIME OF POSSESSION/Game         30:09         29:51           3RD-DOWN Conversions         52/134         45/135           3rd-Down Pct         39%         33%           4TH-DOWN Conversions         9/16         6/10           4th-Down Pct         56%         60%           SACKS BY-Yards         26-194         16-110           MISC YARDS         15         -3           TOUCHDOWNS SCORED         33         28           FIELD GOALS-ATTEMPTS         11-18         6-15           ON-SIDE KICKS         0-0         1-1           RED-ZONE SCORES         (29-37) 78%         (20-29) 69%           RED-ZONE TOUCHDOWNS         (22-37) 59%         (15-29) 52%           PAT-AITEMPTS         (31-31) 100%         (26-27) 96%           ATTENDANCE         213126         35911           Games/Avg Per Game         6/35521         4/8978	PUNIS-Yards	4/-1/0/	33-210/
TIME OF POSSESSION/Game       30:09       29:51         3RD-DOWN Conversions       52/134       45/135         3rd-Down Pct       39%       33%         4TH-DOWN Conversions       9/16       6/10         4th-Down Pct       56%       60%         SACKS BY-Yards       26-194       16-110         MISC YARDS       15       -3         TOUCHDOWNS SCORED       33       28         FIELD GOALS-ATTEMPTS       11-18       6-15         ON-SIDE KICKS       0-0       1-1         RED-ZONE SCORES       (29-37) 78%       (20-29) 69%         RED-ZONE TOUCHDOWNS       (22-37) 59%       (15-29) 52%         PAT-AITEMPTS       (31-31) 100%       (26-27) 96%         ATTENDANCE       213126       35911         Games/Avg Per Game       6/35521       4/8978	Average Per Punt	30.3	38.3
3RD-DOWN Conversions       52/134       45/135         3rd-Down Pct       39%       33%         4TH-DOWN Conversions       9/16       6/10         4th-Down Pct       56%       60%         SACKS BY-Yards       26-194       16-110         MISC YARDS       15       -3         TOUCHDOWNS SCORED       33       28         FIELD GOALS-ATTEMPTS       11-18       6-15         ON-SIDE KICKS       0-0       1-1         RED-ZONE SCORES       (29-37) 78%       (20-29) 69%         RED-ZONE TOUCHDOWNS       (22-37) 59%       (15-29) 52%         PAT-ATTEMPTS       (31-31) 100%       (26-27) 96%         ATTENDANCE       213126       35911         Games/Avg Per Game       6/35521       4/8978	Net punt average	29.0	34.0
3rd-Down Pct     39%     33%       4TH-DOWN Conversions     9/16     6/10       4th-Down Pct     56%     60%       SACKS BY-Yards     26-194     16-110       MISC YARDS     15     -3       TOUCHDOWNS SCORED     33     28       FIELD GOALS-ATTEMPTS     11-18     6-15       ON-SIDE KICKS     0-0     1-1       RED-ZONE SCORES     (29-37) 78%     (20-29) 69%       RED-ZONE TOUCHDOWNS     (22-37) 59%     (15-29) 52%       PAT-ATTEMPTS     (31-31) 100%     (26-27) 96%       ATTENDANCE     213126     35911       Games/Avg Per Game     6/35521     4/8978	TIME OF POSSESSION/ Game	30:09	29:31
4TH-DOWN Conversions       9/16       6/10         4th-Down Pct       56%       60%         SACKS BY-Yards       26-194       16-110         MISC YARDS       15       -3         TOUCHDOWNS SCORED       33       28         FIELD GOALS-ATTEMPTS       11-18       6-15         ON-SIDE KICKS       0-0       1-1         RED-ZONE SCORES       (29-37) 78%       (20-29) 69%         RED-ZONE TOUCHDOWNS       (22-37) 59%       (15-29) 52%         PAT-ATTEMPTS       (31-31) 100%       (26-27) 96%         ATTENDANCE       213126       35911         Games/Avg Per Game       6/35521       4/8978			
4th-Down Pct     56%     60%       SACKS BY-Yards     26-194     16-110       MISC YARDS     15     -3       TOUCHDOWNS SCORED     33     28       FIELD GOALS-ATTEMPTS     11-18     6-15       ON-SIDE KICKS     0-0     1-1       RED-ZONE SCORES     (29-37) 78%     (20-29) 69%       RED-ZONE TOUCHDOWNS     (22-37) 59%     (15-29) 52%       PAT-ATTEMPTS     (31-31) 100%     (26-27) 96%       ATTENDANCE     213126     35911       Games/Avg Per Game     6/35521     4/8978	3rd-Down Pct	39%	33%
SACKS BY-Yards       26-194       16-110         MISC YARDS       15       -3         TOUCHDOWNS SCORED       33       28         FIELD GOALS-ATTEMPTS       11-18       6-15         ON-SIDE KICKS       0-0       1-1         RED-ZONE SCORES       (29-37) 78%       (20-29) 69%         RED-ZONE TOUCHDOWNS       (22-37) 59%       (15-29) 52%         PAT-ATTEMPTS       (31-31) 100%       (26-27) 96%         ATTENDANCE       213126       35911         Games/Avg Per Game       6/35521       4/8978	41H-DOVVIN Conversions	9/10	0/10
MISC YARDS       15       -3         TOUCHDOWNS SCORED       33       28         FIELD GOALS-ATTEMPTS       11-18       6-15         ON-SIDE KICKS       0-0       1-1         RED-ZONE SCORES       (29-37) 78%       (20-29) 69%         RED-ZONE TOUCHDOWNS       (22-37) 59%       (15-29) 52%         PAT-ATTEMPTS       (31-31) 100%       (26-27) 96%         ATTENDANCE       213126       35911         Games/Avg Per Game       6/35521       4/8978	4th-Down Pct	50%	00%
TOUCHDOWNS SCORED         33         28           FIELD GOALS-ATTEMPTS         11-18         6-15           ON-SIDE KICKS         0-0         1-1           RED-ZONE SCORES         (29-37) 78%         (20-29) 69%           RED-ZONE TOUCHDOWNS         (22-37) 59%         (15-29) 52%           PAT-ATTEMPTS         (31-31) 100%         (26-27) 96%           ATTENDANCE         213126         35911           Games/Avg Per Game         6/35521         4/8978	AUCC VARRE	20-194	10-110
FIELD GOALS-ATTEMPTS       11-18       6-15         ON-SIDE KICKS       0-0       1-1         RED-ZONE SCORES       (29-37) 78%       (20-29) 69%         RED-ZONE TOUCHDOWNS       (22-37) 59%       (15-29) 52%         PAT-ATTEMPTS       (31-31) 100%       (26-27) 96%         ATTENDANCE       213126       35911         Games/Avg Per Game       6/35521       4/8978		13	3
ON-SIDE KICKS       0-0       1-1         RED-ZONE SCORES       (29-37) 78%       (20-29) 69%         RED-ZONE TOUCHDOWNS       (22-37) 59%       (15-29) 52%         PAT-ATTEMPTS       (31-31) 100%       (26-27) 96%         ATTENDANCE       213126       35911         Games/Avg Per Game       6/35521       4/8978			
RED-ZONE SCORES       (29-37) 78%       (20-29) 69%         RED-ZONE TOUCHDOWNS       (22-37) 59%       (15-29) 52%         PAT-ATTEMPTS       (31-31) 100%       (26-27) 96%         ATTENDANCE       213126       35911         Games/Avg Per Game       6/35521       4/8978			
RED-ZONE TOUCHDOWNS       (22-37) 59%       (15-29) 52%         PAT-ATTEMPTS       (31-31) 100%       (26-27) 96%         ATTENDANCE       213126       35911         Games/Avg Per Game       6/35521       4/8978		0-0 /20.27\.70%	I-I
PAT-ATTEMPTS(31-31) 100%(26-27) 96% ATTENDANCE21312635911 Games/Avg Per Game6/355214/8978	DED 70NE TOLICHDOM/NIC	(29-37) 7 6 / <sub>0</sub>	(20-29) 09%
ATTENDANCE 213126 35911 Games/Avg Per Game 6/35521 4/8978	DAT ATTEMATIC	(21 21) 1000/	(13-27) 32%
Games/Avg Per Game6/355214/8978	ATTENDANCE	(31-31) 100%	25011
Neutral Site Games0/333214/89/8			
Neutral Site Gaitles0/0	Noutral Site Cames	0/35521	
	racollar one Oallies		0/0

## **RECORD BREAKDOWN**

Overall	4-6
Home	4-2
Away	
Overtime	
Day	4-3
Night	
Indoor	
Outdoor	
Artificial surface	
Natural grass	0-2
Wins coin toss	2-0
Loses coin toss	
Televised	3-3
Non-televised	
Scores first	3-2
Opponent scores first	
Leading after 1st quarter	3-1
Trailing after 1st quarter	
Tied after 1st quarter	
Leading at half	3-1
Trailing at half	
Tied at half	
Leading after 3rd quarter	3-1
Trailing after 3rd quarter	
Tied after 3rd quarter	



## **SCORE BY QUARTERS**

	<u>1 st</u>	<u>2nd</u>	<u>3rd</u>	<u>4th</u>	<u>OT</u>	<u>Total</u>
UTSA	59	64	55	75	13	_ 266
Opponents	29	82	41	_ 49 _	13	_ 214

## 2011 UTSA GAME-BY-GAME STATISTICS



### **OFFENSE**

			RUSHI	NG			RECEIV	ING		PA	SSING			KI	CK RET	URN	5	PI	<u>JNT RE</u>	<u>TURN</u>	<u>S</u>	tot
Date	Opponent	No.	Yds	TD	Lg	No.	Yds	TD	Lg	Cmp-Att-Int	Yds	TD	Lg	No	Yds	TD	Lg	No	Yds	TD	Lg	off
9/3	NORTHEASTERN STATE_	_34_	136_	_ 2 _	_19	_ 17 _	_237_	_ 2_	63_	1 <i>7-</i> 29-0	237 _	_ 2_	_ 63 _	1_	_ 37 _	_ 0_	_ 37	1 _	_ 12 _	_ 0 _	_ 12 _	_ 373
9/10	MCMURRY	_43_	232_	_ 1 _	_18	_ 15 _	_255_	_ 2_	45_	15-28-1	255 _	_ 2_	_ 45 _	5_	_ 97 _	_ 0_	_ 27	_ 0 _	0	_ 0 _	0	_ 487
9/17	at Southern Utah	_ 35_	147_	_ 2 _	_24	_ 15 _	_147_	_ 1_	20_	15-29-1	147 _	_ 1_	_ 20 _	8	_159_	_ 0_	_ 30	2 _	6	_ 0 _	5	_ 294
9/24	BACONE	_ 45_	216_	_ 3 _	_46	_ 13 _	_200_	_ 2_	63_	13-25-0	200 _	_ 2_	_ 63 _	2_	_ 63 _	_ 0_	_41	5 _	_ 34 _	_ 0 _	_ 16 _	_ 416
10/1 _	at Sam Houston State	_ 19_	29 _	_ 1 _	_10	_ 26 _	_217_	_ 0_	34_	26-52-3	217_	0	_ 34 _	4_	_ 85 _	_ 0_	_ 27	0 _	0	_ 0 _	0	_ 246
10/8 _	SOUTH ALABAMA	_ 46_	146_	_ 1 _	_18	_ 15 _	_263_	_ 2_	51_	15-22-0	263 _	_ 2_	_ 51 _	2_	_ 40 _	_ 0_	_ 25	2 _	_ 31 _	_ 0 _	_ 16 _	_ 409
10/15	at UC Davis	_22_	79 _	_ 0 _	_22	_ 22 _	_257_	_ 2_	59_	22-31-0	257 _	_ 2_	_ 59 _	7_	_163_	_ 0_	_ 34	2 _	5	_ 0 _	4	_ 336
10/29	Georgia State	_ 35_	108_	_ 1 _	_15	_ 17 _	_189_	_ 0_	27_	17-34-1	189 _	_ 0_	_ 27 _	3_	_ 90 _	_ 0_	_ 40	1 _	5	_ 0 _	5	_ 297
10/12 _	at McNeese State	_ 29_	66 _	_ 1 _	_20	_ 19 _	_254_	_ 2_	43_	19-36-2	254 _	_ 2_	_ 43 _	5_	_122_	_ 0_	_ 40	_ 0 _	0	_ 0 _	0	_ 320
10/19	MINOT STATE	39_	289	_4_	_77	18	178	_2_	_33	18-27-1	178	2_	33	1	34	0_	34	2_	11	0	7	467
	UTSA	_347	1448	_16_	_77	_ 177_	2197	_15	63_	177-313-9_	2197	15	63 _	38 _	_890_	_ 0_	_ 41_	15_	_104_	_ 0	_ 16_	_3645
	Opponents	_365	1262	_15_	_59	149_	2123	_11_	71_	149-274-10	2123	_11	_71 _	41_	_664_	_ 0_	_ 55_	23_	_257_	_ 1	_ 62_	_3385

## **DEFENSE**

			TA	CKLES		SACKS	FU	JMBLES	Pass			Blkd	Kicks		<b>XPTS</b>		
Date	Opponent	Solo	Ast _	Total	TFL-Yds	No-Yds	FF	FR-Yds	Int-Yds	QBH	Brk	Kick	Att-Mad	Run	Rcv	Saf_	Pts
9/3	_NORTHEASTERN STATE _	28 _	_ 44 _	72 _	6.0-27 _	3.0-18	2 _	2-0	0-0	3 _	_4_	0	4-4	0 _	0	_0	31
9/10	_MCMURRY	33 _	24 _	57 _	8.0-48	5.0-37	0 _	1-0	1-0	2_	_3_	1	3-3	0 _	0_	0	21
9/17	_at Southern Utah	37 _	28 _	65 _	3.0-17 _	1.0-10	1_	1-0	0-0	1_	_2_	0	2-2	0 _	_1_	_0	22
9/24	_BACONE	33 _	28 _	61 _	11.0-55_	5.0-46	2 _	2-0	3-86	3 _	_5_	1	6-6	0 _	0_	0	54
10/1 _	_at Sam Houston State	37 _	36 _	73 _	2.0-7	0.0-0	2 _	1-0	1-0	0_	_2_	1	1-1	0 _	0	_0	7
10/8 _	SOUTH ALABAMA	33 _	28 _	61 _	4.0-20 _	2.0-18	0 _	1-0	1-15 _	3 _	_0_	0	3-3	0 _	0	_0	27
10/15	_at UC Davis	40 _	28 _	68 _	5.0-19 _	2.0-16	1_	1-0	0-0	1_	_2_	1	2-2	0 _	0_	0	17
10/29	_georgia state	30 _	46 _	76 _	7.0-19 _	1.0-1	0 _	0-0	0-0	3 _	_2_	1	0-0	0 _	_1_	_0	1 <i>7</i>
11/12 _	_at McNeese State	42 _	40 _	82 _	9.0-27 _	3.0-15	1_	2-0	1-0	0_	_3_	0	3-3	0 _	0	_0	21
11/19	MINOT STATE	27	34	61	5.0-35	4.0-33	0	0-0	3-101	5	_1_	1	7-7	0_	0_	0	49
	_Totals	340_	336_	676_	60.0-274	26.0-194 _	9_	11-0 _	10-202	21	24 _	6	31-31	0 _	2 _	0	266
	_Opponents	371 _	274_	645 _	54.0-240	16.0-110 _	_ 14_	_ 11-1 <b>7</b> _	9-112_	21	_ 31 _	3	27-26	0 _	0_	_1	214

## **SPECIAL TEAMS**

					PUN	NTING					FIELD	GOAL	<u>S</u>		KIC	CKOFFS		
DateO	pponent	_ No _	Yds	_ Avg _	Long_	Blkd_	_ TB	_ FC_	_ 50+_	_l20	Att-Made_	Lg _	_Blkd	No	Yds	Avg	TB	OB
9/3N	ORTHEASTERN STATE	6_	205	34.2	37	0	1	0_	0_	_ 1	2-1	21_	0	5	318	_ 63.6 _	0_	1
9/10M	ICMURRY	5_	105	21.0	34	1	0	2_	0_	3	2-0	0	1	4	233	_ 58.2 _	0_	2
9/17at	Southern Utah	6_	261	43.5	50	0	1	1_	1	_ 1	0-0	0	0	4	274	_ 68.5 _	2_	0
9/24BA	ACONE	4 _	145	_36.2_	52	0	0	0_	1_	_ 4	4-4	45 _	0	11	738	_ 67.1 _	3_	0
10/1at	Sam Houston State	7_	_ 246 _	35.1	39	0	0	1_	0	_ 1	0-0	0	0	3	197	_ 65.7 _	0_	0
10/8S	OUTH ALABAMA	3 _	90	30.0	39	0	0	2_	0	_ 0	3-2	48 _	1	4	258	_ 64.5 _	0_	0
10/15 <u>at</u>	UC Davis	3 _	148	49.3	55	0	0	0_	2_	_ 1	2-1	28_	0	4	271	_ 67.8 _	0_	1
10/29 <u>G</u>	EORGIA STATE	5_	195	39.0	45	0	0	3 _	0_	_ 2	4-3	39_	0	4	259	_ 64.8 _	0_	0
11/12 <u>at</u>	McNeese State	6_	232	38.7	47	0	1	2 _	0_	_ 1	1-0	0	0	4	214	_ 53.5 _	0_	1
<u>11/19</u> M	NINOT STATE	2	08	40.0	42_	0	0	2	0	1	0-0	0_	00	8	525_	65.6	0	0
To	otals	47	1707_	36.3	55	1_	_3_	_ 13_	4	15	18-11	48 _	2	51	_ 3287 _	64.5	5_	5
0	pponents	55	_2107_	38.3	64	2	5	12	8	16	15-6	_48	3	41	2488	60.7_	2_	_0

## **RED ZONE**

			Times	Times	Total		Rush	Pass	FGs		F	ailed to	score insid	le RZ	
Date Opponent		Score	In RZ	Scored	Pts	TDs	TDs	TDs	Made	FGA	Downs	Int	Fumb	Half	Game
9/3NORTHEASTERN STATE _	W _	31-3	5	5	31	4	2	2	1	0	0	0_	0	0	0
9/10MCMURRY	L	_ 21-24 _	3	2	14	2	1	1	0	1	0	0	0	0	0
9/17at Southern Utah	L	_ 22-45 _	3	3	22	3	2	1	0	0	0	0_	0	0	0
9/24BACONE	W _	54-7	7	6	30	3	2	1	3	0	0	0_	1	0	0
10/1at Sam Houston State	L	7-22	2	1	7	1	1	0	0	0	1	0	0	0	0
10/8SOUTH ALABAMA	L	_ 27-30 _	3	1	7	1	1	0	0	0	0	0	1	1	0
10/15at UC Davis	L	_ 17-38 _	3	2	10	1	0	1	1	0	1	0	0	0	0
10/29GEORGIA STATE	W _	_ 1 <i>7</i> -14 _	4	3	14	1	1	0	2	0	0	1_	0	0	0
11/12at McNeese State	L	_ 21-24 _	2	2	14	2	1	1	0	0	0	0	0	0	0
11/19 MINOT STATE	W_	49-7	5	4	28	4	3	1	00	0	00	1	00	0_	0
UTSA — 29 of 37 (78.4%)	UTSA — 29 of 37 (78.4%)						14	8	7	1	2	2	2	1_	0
Opponents — 20 of 29 (69	P. <b>0</b> %)		29 _	20	119	15	10	5	5	3	2	2	1	1_	0



## 2011 OPPONENT GAME-BY-GAME STATISTICS

## **OFFENSE**

							PA	SSING			K	CK RET	TURN:	5	_ P	UNT RE	TURN	<u>S</u>	tot			
Date	Opponent	No.	Yds	TD	Lg	No.	Yds	TD	Lg	Cmp-Att-Int	Yds	TD	Lg	No	Yds	TD	Lg	No	Yds	TD	Lg	off
9/3	NORTHEASTERN STATE_	_29_	_ 36 _	_ 0 _	_10	_ 22 _	_271_	_ 0_	_35_	22-35-0	271 _	_ 0_	_ 35 _	4_	_ 68 _	_ 0_	_ 26 _	_ 2 _	4	_ 0 _	7 _	_ 307
9/10	MCMURRY	_20_	3	_ 1 _	_14	_ 29 _	_372_	_ 1_	_61_	29-45-1	372 _	_ 1_	61_	2_	_ 25 _	_ 0_	_ 14 .	_ 2 _	_ 27 _	_ 1 _	8	_ 375
9/17	at Southern Utah	_34_	_118_	_ 2 _	_50	_ 24 _	_305_	_ 3_	47_	24-36-0	305 _	_ 3_	_ 47 _	2_	_ 42 _	_ 0_	_ 26 _	_ 4 _	_102_	_ 0 _	_ 62 _	_ 423
9/24	BACONE	_31_	71 _	_ 0 _	_50	_ 12 _	_189_	_ 1_	_71_	12-27-3	189 _	_ 1_	71_	8	_101_	0_	_ 19 .	_ 3 _	1	_ 0 _	2 _	_ 260
10/1 _	at Sam Houston State	_43_	_222_	_ 2 _	_59	8	_126_	_ 1_	45_	8-21-1	126 _	_ 1_	45_	3	_ 47 _	_ 0_	_ 19 _	_ 6 _	_ 64 _	_ 0 _	_ 17 _	_ 348
10/8 _	SOUTH ALABAMA	_38_	176_	_ 4 _	_25	_ 11 _	_1 <i>7</i> 6_	_ 0_	35_	11-1 <i>7</i> -1	176 _	_ 0_	_ 35 _	4_	_109_	_ 0_	_ 55 _	_ 0 _	0	_ 0 _	0_	_ 352
10/15 _	at UC Davis	_42_	135_	_ 2 _	_12	_ 18 _	_320_	_ 3_	50_	18-30-0	320 _	_ 3_	_ 50 _	3_	_ 43 _	_ 0_	_ 23 _	_ 2 _	_ 19 _	_ 0 _	_ 17 _	_ 455
10/29 _	GEORGIA STATE	_44_	164_	_ 1 _	_28	6_	_ 91 _	_ 1_	54_	6-15-0	91_	_ 1_	_ 54 _	4_	_ 57 _	_ 0_	_ 19 _	_ 1 _	_ 14 _	_ 0 _	_ 14 _	_ 255
11/12 _	at McNeese State	_51_	_251_	_ 2 _	_59	_ 10 _	_124_	_ 1_	30_	10-23-1	124 _	_ 1_	30_	3_	_ 60 _	_ 0_	_ 26 _	3 _	_ 28 _	_ 0 _	_ 21 _	_ 375
11/19	MINOT STATE	33	86	_1_	18	9	149	0_	38	9-25-3	149	0_	38	8	112	0_	22	0	00	0	0	235
	Opponents	_365	1262	_15_	_59	149	2123	_11_	_71_	149-274-10	_2123	_11_	_71 _	41 _	_664	_ 0_	_ 55_	23_	_257_	_ 1	_ 62_	_3385
	UTSA	_347	1448	_16_	_77	_ 177_	2197	_15_	63_	_ 177-313-9_	2197	_15	_63 _	38 _	_890_	_ 0_	_ 41_	15_	_104_	_ 0	_ 16_	_3645

## **DEFENSE**

			TA	CKLES		SACKS	FU	IMBLES	Pass			Blkd	Kicks		<b>XPTS</b>		
Date	Opponent	Solo	Ast	Total	TFL-Yds	No-Yds	FF	FR-Yds	Int-Yds	QBH	Brk	_ Kick _	Att-Mad	Run	Rcv	Saf	Pts Pts
9/3	_NORTHEASTERN STATE _	36 _	12 _	48	7.0-43 _	2.0-17	1 _	0-0	0-0	2_	_4_	0	0-0	0 _	0	_0_	3
9/10	MCMURRY	38 _	36 _	74	5.0-21	1.0-12	1 _	0-0	1-20 _	6_	6	2	3-3	0 _	0 _	_0_	24
9/17	_at Southern Utah	42 _	20 _	62	5.0-21 _	1.0-2	3 _	1-0	1-33 _	2_	_2_	0	6-6	0 _	0	_0_	45
9/24	_BACONE	44 _	28 _	72	5.0-34	3.0-17	1 _	2-0	0-0	2_	_2_	0	1-1	0 _	0	_0_	7
10/1 _	_at Sam Houston State	34 _	30 _	64	5.0-23 _	2.0-18	2 _	2-17 _	3-23 _	0_	_4_	0	3-2	0 _	0	_1_	22
10/8 _	SOUTH ALABAMA	41 _	32 _	73	7.0-27 _	2.0-11	3 _	1-0	0-0	2_	_2_	1	3-3	0 _	0	_0_	30
10/15 _	_at UC Davis	32 _	24 _	56	7.0-27 _	1.0-9	1 _	2-0	0-0	0_	_3_	0	5-5	0 _	0	_0_	38
10/29 _	_georgia state	39 _	28 _	67	4.0-14	2.0-9	0 _	0-0	1-21 _	3 _	6	0	2-2	0 _	0 _	_0_	14
11/12 _	_at McNeese State	33 _	22 _	55	6.0-19 _	1.0-7	1 _	2-0	2-15	3 _	_1_	0	3-3	0 _	0	_0_	24
11/19	MINOT STATE	32	42	74	3.0-11	1.0-8	1_	1-0	1-0	1_	_1_	00	1-1	0	0_	0	7
	Opponents	371_	274_	645	54.0-240	16.0-110 _	_ 14_	_ 11-17	9-112_	21	_ 31 _	3	27-26	0 _	0	_1_	214
	_UTSA	340 _	336_	676 _	60.0-274	26.0-194 _	9 _	11-0 _	10-202	21	24 _	6	31-31	0 _	_2_	_0_	266

## **SPECIAL TEAMS**

					PUI	NTING					FIELD	GOAL	.S		KIC	CKOFFS		
Date	Opponent	No	Yds	Avg _	Long_	Blkd_	_ TB	FC	_ 50+_	l20	Att-Made_	Lg _	Blkd	No	Yds	Avg	TB _	ОВ
9/3	NORTHEASTERN STATE	6_	235 _	39.2_	49	0	1_	1_	0_	0	2-1	22	_02_	98	_ 49.0 _	0	0	
9/10	MCMURRY	4 _	198 _	49.5 _	52	0	1_	0_	3_	2	2-1	31	_15_	243 _	_ 48.6 _	0	0	
9/17	_at Southern Utah	4 _	177 _	44.2 _	47	0	0_	0_	0_	1	1-1	36	_08_	504 _	_ 63.0 _	0	0	
9/24	BACONE	10	287 _	28.7_	40	1	0_	2_	0_	0	0-0	0	_02_	117 _	_ 58.5 _	0	0	
10/1	at Sam Houston State	8	280 _	35.0_	52	0	0_	4_	1_	6	1-0	0	_04_	260 _	_ 65.0 _	0	0	
10/8	SOUTH ALABAMA	3 _	126 _	42.0_	47	0	0_	0_	0_	1	1-1	48	_04_	273 _	_ 68.2 _	2	0	
10/15	_at UC Davis	3 _	147 _	49.0 _	56	0	0_	0_	2_	1	2-1	42	_17_	462 _	_ 66.0 _	0	0	
10/29	georgia state	5 _	235 _	47.0 _	64	0	2 _	0_	1_	1	4-0	0	_13_	173 _	_ 57.7 _	0	0	
11/12	_at McNeese State	5 _	155 _	31.0_	43	0	1_	2_	0_	1	2-1	30	_05_	301 _	_ 60.2 _	0	0	
11/19	MINOT STATE	7_	267	38.1	51	1	0_	3	1_	3	0-0	0_	0 1	57	57.0	0	0	
	Opponents	55_	2107_	38.3 _	64	2	5_	12	8	16	15-6	48	_3 41_	2488_	60.7	2	0	
	UTSA	47	1707	36.3	55	1	3	13	4	15	18-11	48	2 5 1	3287	64.5	5	5	

## **RED ZONE**

				Times	Times	Total		Rush	Pass	FGs		F	ailed to	score insid	e RZ	
Date	Opponent		Score	In RZ	Scored	Pts	TDs	TDs	TDs	Made	FGA	Downs	Int	Fumb	Half	Game
9/3	_Northeastern State	_W _	31-3	4	1	3	0	0	0	1	1	2	0	0	0_	0
9/10	McMurry	_ L	_ 21-24 _	3	2	10	1	1_	0	1	1	0	0_	0	0_	0
9/17	_at Southern Utah	_ L	_ 22-45 _	7	6	38	5	2	3	1_	0	0	0	1	0_	0
9/24	Bacone	_W _	54-7	0	0	0	0	0	0	0	0	0	0_	0	0	0
10/1	_at Sam Houston State	_ L	7-22	4	2	13	2	1	1	0	1	0	1_	0	0_	0
10/8	South Alabama	_ L	_ 27-30 _	3	2	14	2	2	0	0	0	0	1_	0	0_	0
10/15	_at UC Davis	_ L	_ 1 <i>7-</i> 38 _	5	4	24	3	2	1	1	0	0	0_	0	1	0
10/29	Georgia State	_W _	_ 1 <i>7</i> -14 _	0	0	0	0	0	0	0	0	0	0	0	0_	0
11/12	_at McNeese State	_ L	_ 21-24 _	2	2	10	1	1	0	1_	0	0	0	0	0_	0
11/19	Minot State	W	49-7	1	11	7	1	1	0	00	0	00	0	00	0	0
	_Opponents — 20 of 29 (69.0%)			29 _	20	119	15	10	5	5	3	2	2	1	1_	0
	UTSA — 29 of 37 (78.4%)			37	29	177	22	14	8	7	1	2	2	2	1_	0

## 2011 UTSA INDIVIDUAL STATISTICS



### **RUSHING**

	GP	Att	Gain	Loss	Net	Avg	TD	Long	Avg/G
Okotcha, Evans	10_	50 _	336	10	326	_ 6.5_	4	_77_	_32.6
Soza, Eric	_10_	95 _	_ 409 _	124_	_ 285 _	_ 3.0_	_ 3 _	19	_28.5
Johnson, Chris	_ 8 _	49 _	_ 203 _	27 _	_ 176 _	_ 3.6_	_ 1 _	31	_22.0
Armstrong, Brandon	_10_	25 _	_ 1 <i>77</i> _	6	_ 171 _	_ 6.8_	_ 0 _	22	1 <i>7</i> .1
Glasco II, David	_10_	44 _	_ 160 _	_ 11 _	149_	_ 3.4_	_ 5 _	18	_14.9
Jones, Kam	_10_	22 _	_ 157 _	30	_ 127 _	_ 5.8_	_ 1 _	22	_12.7
Williams, Tevin	_ 6 _	24 _	_ 104 _	_ 11 _	93	_ 3.9_	_ 1 _	24	15.5
Harrison, Kenny	_10_	9	65	4	61	_ 6.8_	_ 0 _	18	_ 6.1
Simmons, John	_ 4 _	9	54	14	40	_ 4.4_	_ 0 _	36	_ 10.0
Simpson, CheRod	_10_	10 _	27	0_	27	_ 2.7_	_ 0 _	_ 6 _	_ 2.7
Shaw, Nate	_ 9 _	4	16	0_	16	_ 4.0_	_ 1 _	_ 6 _	_ 1.8
Wilburn, Mike	_10_	2	5	2	3	_ 1.5_	_ 0 _	5	_ 0.3
Roper, John	_10_	1_	2	0_	2	_ 2.0_	_ 0 _	_ 2 _	_ 0.2
Monroe, Josiah	_10_	1_	1	0_	1	_ 1.0_	_ 0 _	_ 1 _	0.1
TEAM	7_	2	0	29	-29	-14.5	0	0	-4.1
Total	_ 10_	347_	_ 1716_	268_	_1448_	_ 4.2_	_16_	77	144.8
Opponents	_ 10_	365 _	_ 1558_	296_	_1262_	_ 3.5_	_15_	59	126.2

## **PASSING**

	G	Ettic	Cmp-Att-Int	Pct	Yds	TD	Lng	Avg/G
Soza, Eric	10	123.98	1 <i>7</i> 2-307-9_	_56.0	2148	14_	_63_	214.8
Simmons, John	4	206.93	5-6-0	83.3	49	1	18	12.2
Total	_ 10	125.57	177-313-9_	_56.5	2197	15_	_63_	_ 219.7
Opponents	10_	125.41	_ 149-274-10	_54.4	_ 2123 _	_11_	_71_	_ 212.3

## **RECEIVING**

	G	No.	Yds	Avg	TD	Long	Avg/G
Jones, Kam	_10	39	578	14.8	2	51	57.8
Freeman, Brandon _	_10	30	419	14.0	4	63	41.9
Harrison, Kenny	_10	28	209	7.5	1	28	20.9
Morgan, David	_10	13	214	16.5	2	63	21.4
Armstrong, Brandon	_10	11	109	9.9	0	27	10.9
Okotcha, Evans	_10	10	148	14.8	1	50	14.8
Monroe, Josiah	_10	8	86	10.8	1	18	8.6
Wanamaker, Jake	_ 8	7	123	17.6	2	37	15.4
Simpson, CheRod	_10	7	79	11.3	1	22	7.9
Wilburn, Mike	_10	6	54	9.0	1	19	5.4
Mack, Marcellus	_10	4	34	8.5	0	1 <i>7</i>	3.4
Johnson, Chris	_ 8	3	42	14.0	0	24	5.2
Holmes, Earon	_ 6	3	27	9.0	0	11	4.5
Moeller, Jeremiah	_10	2	32	16.0	0	19	3.2
Glasco II, David	_10	2	7	3.5	0	5	0.7
Hubble, Cole	_ 6	1	16	16.0	0	16	2.7
Shaw, Nate	_ 9	1	11	11.0	0	11	1.2
Seaber, Cody			11	11.0	0	11	5.5
Williams, Tevin	6	11	-2	-2.0	0	0	-0.3
Total	_ 10	177	2197	12.4	15	63	219.7
Opponents	_ 10	149	2123	14.2	_11_	71	212.3

## **PUNT RETURNS**

	No.	Yds	Avg	TD	Long
Brown, Erik	11	75	6.8	0	16
Armstrong, Brandon	2	13	6.5	0	12
Jones, Kam	1	5	5.0	0	5
Lizcano, Joseph	1	11	11.0	0	0
Total	15	104	6.9	0	16
Opponents	23	257	11.2	1	62

## **INTERCEPTIONS**

	No.	Yds	Avg	TD	Long
Wade, Triston	2	52	26.0	0	29
Kurfehs, Steven	2	45	22.5	1	45
Johnston, Nic	2	23	11.5	0	12
Starling, Darrien	2	0	0.0	0	0
Waters, Mark	11	15	15.0	0	15
Neill, Jason	1	67	67.0	1	67
Total	10	202	20.2	2	67
Opponents	9	112	12.4	1	33

## **KICK RETURNS**

	No.	T ds	Avg	עו	Long
Harrison, Kenny	19	510	26.8	0	41
Jones, Kam	7	171	24.4	0	37
Armstrong, Brandon	4	79	19.8	0	30
Grubb, Seth	3	57	19.0	0	20
Okotcha, Evans	1	9	9.0	0	9
Shaw, Nate	1	16	16.0	0	16
Monroe, Josiah	1	22	22.0	0	22
Moeller, Jeremiah	1	16	16.0	0	16
Brown, Erik	1	10	10.0	0	10
Total	38	890	23.4	0	41
Opponents	41	664	16.2	0	55

## **FUMBLE RETURNS**

	No	Yds	Avg	TD	Long
Total	0	0	0.0	0	0
Opponents	1	17	17.0	0	17

## **SCORING**

			PATs						
	TD	FGs	Kick	Rush	Rcv	Pass	DXP	Saf	<b>Points</b>
lanno, Sean	_ 0 _	11-18_	31-31	0-0 _	_ 0 _	_ 0-0 _	0 _	0 _	64
Okotcha, Evans	_ 5 _	0-0	0-0	0-0 _	_ 0 _	_ 0-0 _	0 _	0 _	30
Glasco II, David	_ 5 _	0-0	0-0	0-0	_ 0 _	_ 0-0 _	0 _	0 _	30
Freeman, Brandon _	_ 4 _	0-0	0-0	0-0	_ 2 _	_ 0-0 _	0 _	0 _	28
Jones, Kam	_ 3 _	0-0	0-0	0-0	_ 0 _	_ 0-0 _	0 _	0 _	18
Soza, Eric	_ 3 _	0-0	0-0	0-0	_ 0 _	_ 2-2 _	0 _	0 _	18
Wanamaker, Jake	_ 2 _	0-0	0-0	0-0	_ 0 _	_ 0-0 _	0 _	0 _	12
Morgan, David	_ 2 _	0-0	0-0	0-0	_ 0 _	_ 0-0 _	0 _	0 _	12
Wilburn, Mike	_ 1 _	0-0	0-0	0-0	_ 0 _	_ 0-0 _	0 _	0 _	6
Shaw, Nate	_ 1 _	0-0	0-0	0-0 _	_ 0 _	_ 0-0 _	0 _	0 _	6
Johnson, Chris	_ 1 _	0-0	0-0	0-0 _	_ 0 _	_ 0-0 _	0 _	0 _	6
Monroe, Josiah	_ 1 _	0-0	0-0	0-0 _	_ 0 _	_ 0-0 _	0 _	0 _	6
Simpson, CheRod	_ 1 _	0-0	0-0	0-0 _	_ 0 _	_ 0-0 _	0 _	0 _	6
Neill, Jason	_ 1 _	0-0	0-0	0-0 _	_ 0 _	_ 0-0 _	0 _	0 _	6
Harrison, Kenny	1	0-0	0-0	0-0	0	0-0	0	0	6
Kurfehs, Steven	_ 1 _	0-0	0-0	0-0 _	_ 0 _	_ 0-0 _	0 _	0 _	6
Williams, Tevin	1	0-0	0-0	0-0	0	0-0	0	0	6
Total	_ 33	11-18_	_31-31	0-0	2_	2-2	0	0 _	266
Opponents	_ 28_	6-15 _	26-27	0-0 _	_ 0	_ 0-0 _	0 _	_1_	_ 214

## TOTAL OFFENSE

	G	Plays	Rush	Pass	Total	Avg/G
Soza, Eric	10	402	285	2148	2433	243.3
Okotcha, Evans	10	50	326	0	326	32.6
Johnson, Chris	8	49	176	0	176	22.0
Armstrong, Brandon _	10	25	1 <i>7</i> 1	0	171	1 <i>7</i> .1
Glasco II, David	10	44	149	0	149	14.9
Jones, Kam	10	22	127	0	127	12.7
Williams, Tevin	6	24	93	0	93	15.5
Simmons, John	4	15	40	49	89	22.2
Harrison, Kenny	10	9	61	0	61	6.1
Simpson, CheRod	10	10	27	0	27	2.7
Shaw, Nate	9	4	16	0	16	1.8
Wilburn, Mike	10	2	3	0	3	0.3
Roper, John	10	1	2	0	2	0.2
Monroe, Josiah	10	1	1	0	1	0.1
TEAM	7	2	-29	0	-29	-4.1
Total	10	660	_ 1448 _	2197	3645	364.5
Opponents	10	639	1262	2123	3385	338.5



## 2011 UTSA INDIVIDUAL STATISTICS

### **FIELD GOALS**

	FGM-FGA	Pct	01-19	20-29	30-39	40-49	50-99	Lg	Blk
lanno, Sean	11-18	61.1	0-0	4-5	3-5	4-7	0-1	48	_2

FG SEQUENCE	UTSA	OPPONENTS
Northeastern State	(21),38	40,(22)
McMurry	48,31	(31),22
Southern Utah		(36)
Bacone	(21),(45),(25),(42)	
Sam Houston State		
South Alabama	(48),26,(43)	(48)
	(28),49	
Georgia State	50,(30),(39),(32)	49,47,45,48
McNeese State	48	44,(30)
Minot State		<u> </u>

Numbers in (parentheses) indicate field goal was made.

## **PUNTING**

	No.	Yds	Avg	Long	TB	FC	<u> </u> 120	Blkd
Ward, Josh	30 _	1052	35.1	52	2	6	10_	1
Stern, Kristian _	16 _	655	40.9	55	1	7	5 _	0
TEAM	11	00	0.0	0	0_	0_	0	0
Total	47 _	1707	36.3	55	3_	13	15_	1
Opponents	55 _	2107	38.3	64	5	12	16_	2

## **KICKOFFS**

	No.	Yds	Avg	TB	OB	Retn	Net	YdLn
lanno, Sean	42	2737_	65.2	5	2			
Ward, Josh	9	550	61.1	0	3			
Total	51	3287	64.5	5	5	664	49.5	20
Opponents	41	2488	60.7	2	0	890_	38.0	32

## **ALL-PURPOSE**

	G	Rush	Rec	PR	KOR	_IR_	Tot	Avg/G
Jones, Kam	_ 10 _	_ 127 _	578 _	5_	_171_	0	881_	88.1
Harrison, Kenny	10	61	209	0_	_510_	0	780_	78.0
Okotcha, Evans			148	0	9	0	483	48.3
Freeman, Brandon	10	0	419	0_	0	0	_419_	41.9
Armstrong, Brandon			109 _		_ 79 _	0	372_	37.2
Soza, Eric	_ 10 _	_ 285 _	0	0_	0_	0	285_	28.5
Johnson, Chris	8	_ 176 _	42	0_	0_	0	218_	27.2
Morgan, David		0	214 _	0_	0_	0	214_	21.4
Glasco II, David			7		0_	0	156_	15.6
Wanamaker, Jake	8	0	123 _	0_	0_		123_	15.4
Monroe, Josiah	_ 10 _	1	86	0_	_ 22 _	0	109_	10.9
Simpson, CheRod	_ 10 _		79	0_	0_	0	106_	10.6
Williams, Tevin	6	93	2	0_	0_	0	91 _	15.2
Brown, Erik	8	0	0	_ 75 _	10 _	0	85 _	10.6
Neill, Jason	_ 10 _	0	0	0_	0_	_ 67 _	67 _	6.7
Wilburn, Mike	_ 10 _	3	54	0_	0_	0	57 _	5.7
Grubb, Seth	_ 10 _		0	0_	_ 57 _	0	57 _	5.7
Wade, Triston	_ 10 _	0	0	0_	0_	_ 52 _	52 _	5.2
Moeller, Jeremiah	_ 10 _	0	32	0_	16 _	0	48 _	4.8
Kurfehs, Steven	7_	0	0	0_	0_	_ 45 _	45 _	6.4
Shaw, Nate	9	16	11	0_	16 _	0	43 _	4.8
Simmons, John	4	40			0_	0	40 _	10.0
Mack, Marcellus	_ 10 _	0	34		0_	0	34 _	3.4
Holmes, Earon	6_	0	27		0_		27 _	4.5
Johnston, Nic			0	0_	0_	_ 23 _	23 _	2.3
Hubble, Cole			16	0_	0_	0	16 _	2.7
Waters, Mark	_ 10 _	0	0	0_	0_	_ 15 _	15 _	1.5
Seaber, Cody	2_	0	11	0_	0_	0	11 _	5.5
Lizcano, Joseph	7_	0	0	_ 11 _	0_	0	11 _	1.6
Roper, John	_ 10 _	2	0	0_	0_	0	2	0.2
TEAM	7_	-29	0	0_	0_	0	-29	-4.1
Total	10 _	_ 1448_	2197_	_104_	890_	_202_	_ 4841	484.1
Opponents	10	1262	2123	257	664	112	4418	441.8

Offense	Starters Summary											
Opponent	QB	ТВ	НВ	W	2	WR	TE	LT	LG	С	RG	RT
Northeastern State	Soza	Johnson	Armstrong (W	R) Freem	an War	amaker	Kazen	Phillips	Rion	Leonard	Inskeep	Harris
McMurry	Soza	Glasco II	Okotcha	Freem	ian $\Lambda$	<b>Nack</b>	Kazen	Phillips	Rion	Leonard	Inskeep	Harris
Southern Utah	Soza	Glasco II	Okotcha	Freem	ian Jo	nes,K	Kazen	Phillips	Rion	Leonard	Inskeep	Harris
Bacone	Soza	Glasco II	Okotcha	Freem	ian Jo	nes,K	Kazen	Phillips	Rion	Leonard	Inskeep	Harris
Sam Houston State	Soza	Glasco II	Armstrong (W	R) Freem	ian Jo	nes,K	Morgan	Phillips	Rion	Leonard	Inskeep	Harris
South Alabama	Soza	Glasco II	Harrison (WR		es Jo	nes,K	Moeller	Phillips	Bakke	Leonard	Inskeep	Harris
UC Davis	Soza	Glasco II	Okotcha	Freem	ian Jo	nes,K	Morgan	Phillips	Rion	Leonard	Inskeep	Harris
Georgia State	Soza	Armstrong	Harrison (WR	Freem	ian Jo	nes,K	Mack (WR)	Phillips	Rion	Leonard	Inskeep	Harris
McNeese State	Soza	Glasco II	Monroe (WR)	Freem	ian Jo	nes,K	Mack (WR)	Phillips	Sanchez,Mi	Leonard	Hoog	Inskeep
Minot State	Soza	Glasco II	Okotcha	Freem		nes,K	Moeller	Phillips	Anderson	Leonard	Hoog	Inskeep
Defense												
Opponent	DE	DT	DT	DE	LB (MIKE)	LB (HA	WK) <b>S</b> (DAW	/G)	S (ROVER)	FS	СВ	СВ
Northeastern State	Smith,M	Burge	Macon	Ritter	Kurfehs	Reev	es Johnst	on So	anchez,Ma	Waters	Adams	Starling
McMurry	Smith,M	Burge	Macon	Neill	Kurfehs	Reev	es Johnst	on So	anchez,Ma	Waters	Adams	Starling
Southern Utah	Smith,M	Burge	Macon	Neill	Kurfehs	Reev	es Johnst	on So	anchez,Ma	Waters	Thorn	Starling
Bacone	Ritter	Burge	Macon	Neill	Kurfehs	Reev	es Johnst	on So	anchez,Ma	Waters	Brown,E	Starling
Sam Houston State	Smith,M	Burge	Macon	Anaya	Walker III	Reev	es Johnst	on So	anchez,Ma	Waters	Brown,E	Starling
South Alabama	Smith,M	Neill	Anaya	Ritter	Kurfehs	Wade	(S) Johnst	on So	anchez,Ma	Waters	Brown,E	Starling
UC Davis	Smith,M	Burge	Mabry	Anaya	Kurfehs	Reev	es Johnst	on So	anchez,Ma	Waters	Brown,E	Starling
Georgia State	Smith,M	Burge	Mabry	Ritter	Reeves	Roge	ers Johnst	on	Wade	Waters	Brown,E	Starling
McNeese State	Smith,M	Burge	Mabry	Neill	Reeves	Roge		on	Wade	Waters	Thorn	Starling
Minot State	Ritter	Burge	Mabry	Neill	Reeves	Roge		on	Wade	Waters	Brown,E	Starling

## 2011 UTSA INDIVIDUAL STATISTICS



### **DEFENSIVE STATISTICS**

				Tackles			<u>Sacks</u>	Pass	<u>Def</u>	<u>Fumbles</u>		Blkd	
	DEFENSIVE LEADERS	GP-GS	Solo	Ast	Total	TFL/Yds	No-Yards	Int-Yds	BrUp	QBH_	Rcv-Yds FF	Kick_	Sa
53 _	Reeves, Brandon	10-9	27	42	69	8.5-53	6.0-48	·	·	2	1-01_	·_	
25 _	Waters, Mark	10-10	36	32	68	4.0-15	0.5-4	1-15	3	·	1-0	·_	
44 _	Kurfehs, Steven	7-6	32	29	61	4.0-18	1.0-7	2-45	1	3	1_		
22 _	Johnston, Nic	10-10	30	29	59	9.0-29	0.5-4	2-23	1	·	3-02	·_	·
20 _	Sanchez, Mauricio	9-7	17	27	44	0.5-0		·	·	·	1_	·_	·
45 _	Smith, Marlon	9-8	21	19	40	10.0-59	8.0-57	·	7	5	1_	1_	
	Wade, Triston	10-4	23	16	39	1.0-1		2-52	1	·	2-03 _	·_	·
43 _	Rogers, Cody	9-3	16	21	37	1.0-6	0.5-5	·	·	1		·_	·
24 _	Starling, Darrien	10-10	23	12	35	·	·	2-0	4	·			
61_	Burge, Richard	10-9	11	20	31	1.5-5	0.5-3		1	·		1	
17_	Brown, Erik	8-6	18	8	26	0.5-1		·	2	·		1	·
97_	Mabry, Ashaad	10-4	8	12	20	3.0-11	1.0-7	·	·	4		·_	·
58 _	Macon, Ferrington	10-5	8	7	15	3.5-14	2.5-13			·	· · _		
96_	Neill, Jason	10-6	7	7	14	4.0-11	1.0-3	1-67		2	··		
40 _	Ritter, William	7-5	7	7	14	2.5-8	1.5-6		·	2	··		
64_	Anaya, Franky	10-3	7	7	14	2.0-13	1.0-10	·	·	·	·· .	1_	
23 _	Walker III, John	9-1	6	5	11	1.0-1	·	·	1	1	1-0	·_	
52 _	Terry, Blake	9-0	2	7	9	1.5-5	1.0-4	·	·	·	·· .	·_	
	Haynes, Lekenwic	6-0	4	2	6							·	
9	Mack, Marcellus	10-3	5	1	6						1-0	·	
83 _	Wilburn, Mike	10-0	2	4	6	·	·	·	·	·	·· .	·_	
3	Thorn, Alondre	9-2	5		5	1.0-1			1			·	
1	Jones, Kam	10-8	2	3	5							·	
31_	Lizcano, Joseph	<i>7-</i> 0	2	3	5	1.0-23	1.0-23	·	·	·	·· .	1_	
49 _	Henderson, Dominique	6-0	1	3	4	0.5-0						·	
36 _	Okotcha, Evans	10-5	3		3							·	
29 _	Adekeye, Adefemi	10-0	2	1	3		·	·	·	·	·· .	·_	
50 _	Hubble, Cole	6-0	1	2	3							·	
4	Adams, Crosby	10-2	2	1	3						1-0	·	
93 _	Williams, Cory	9-0	1	1	2		·	·	1	·	·· .	1_	
79 _	Inskeep, Scott	10-10	1	1	2							·	
91_	Roper, John	10-0	2	·	2	·	·	·	·	·	·· .	·_	
33 _	Byrd, Miguellino	6-0	1	1	2		·	·	·	·	·· .	·_	
85 _	Moeller, Jeremiah	10-2	1	1	2							·	
	Luchnick, Sean	6-0		2	2						··· _		
TM_	TEAM	7-0	2	·	2						··· _		
2	Hall, Jeremy	<i>7-</i> 0	1	·	1				1		1-0		
8	Soza, Eric	10-10	1	·	1						··· _		
26 _	Hicks, Cole	8-0	1	·	1		·				··		
	Johnson, Chris	8-1	·	1	1						··· _		
68 _	Harris, Cody	10-8		1	1						··· _		
	Smith, Jake	5-0		1	1						··· _		
	Shaw, Nate	9-0	1_		1	·	·	·			··		
38	Jones, Shane	2-0								1			
	Total	10-0	340	336	676	60-274	26-194	10-202_	24	21	11-09	6	
	Opponents	10-0	371	274	645	54.0-240_	16-110	9-112	31		11-17 14	3	- 1

## **Team Captains**

Northeastern State — Kam Jones, Steven Kurfehs, Eric Soza, Mark Waters

McMurry — David Glasco II, Ferrington Macon

Southern Utah — Nate Leonard, Marlon Smith

Bacone — Kam Jones, Steven Kurfehs, Eric Soza, Mark Waters

Sam Houston State — Richard Burge, Scott Inskeep, Marcellus Mack, John Walker III

South Alabama — Brandon Armstrong, Nic Johnston, John Simmons, Marlon Smith

UC Davis — Franky Anaya, Brandon Reeves, CheRod Simpson, Eric Soza

Georgia State — Brandon Armstrong, Cody Harris, Cody Rogers, Darrien Starling

McNeese State — Nic Johnston, Kam Jones, Nate Leonard, Marlon Smith, Eric Soza, Mark Waters

Minot State — Nic Johnston, Kam Jones, Nate Leonard, Eric Soza, Mark Waters

## 2011 UTSA GAME CAPSULES

## GAME 1 — SATURDAY, SEPT. 3 UTSA 31, NORTHEASTERN STATE 3 SAN ANTONIO, TEXAS (ALAMODOME)

**SAN ANTONIO** — Larry Coker resumed his head coaching career with the quick start that resembled his first job a decade ago.

Coker's UTSA team won its first football game, defeating Northeastern State, 31-3, on Saturday.

Eric Soza threw for 237 yards and ran for 102 more, accounting for three touchdowns (2 pass/1 rush), as the Roadrunners scored on their first three possessions before an NCAA start-up program record crowd of 56,743 at the Alamodome. South Florida held the previous modern record with 49,212 on Sept. 6, 1997, against Kentucky Wesleyan.

Coker won his first 24 games as coach at Miami (Fla.) and led the Hurricanes to the 2001 National Championship. Saturday looked like 10 years ago when his players emptied a large drink bucket on him as the final seconds ticked away.

Just seconds after he led his team onto the field, as fireworks showered with the school's colors of blue and orange, Coker saw his offense promptly drive down the field for the program's first-ever score.

Coker, who went 60-15 (.800) in six seasons at Miami, witnessed opening plays that could not possibly have gone any more smoothly for a first-year program.

After Kam Jones returned the opening kickoff 37 yards to the UTSA 45-yard line, Soza ran 14 yards for UTSA's first touchdown, then connected with Jake Wanamaker for a 6-yard scoring toss and Jones for a 3-yard score before the first quarter had ended.

UTSA's defense also contributed early.

Strong safety Nic Johnston broke through the line and delivered a hard hit to stop Northeastern's Joel Rockmore for a 5-yard loss. The RiverHawks didn't get a first down until the last play of the first quarter.

Sean lanno kicked a field goal as time expired in the half, giving the Roadrunners a 24-0 cushion heading into the locker room.

Soza completed 17-of-29 passes for 237 yards, was not intercepted and sacked just once.

Northeastern State, a Division II independent, only managed a 22-yard field goal by Dylan Beers in the third quarter.

			1	2	3	4	SCORE		
North	eastern Stat	e	0	0 0 3 0					
UTSA			21 3 7 0				31		
SCORI	ING SUMM	ARY							
1 st	11:35	UTSA	Soza 14 ya	Soza 14 yd run (lanno kick)					
	06:34	UTSA	Wanamake	Wanamaker 6 yd pass from Soza (lanno kick)					
	01:26	UTSA	Jones, K 3 y	d pass from S	Soza (lanno ki	ck) ,	6-74 3:52		
2nd	00:00	UTSA	lanno 21 y		•	•	9-61 2:13		
3rd	10:41	NSU	Beers 22 ye	11-62 4:19					
	05:46	UTSA		yd run (lanno	kick)		3-70 0:52		

	NSU	UTSA
FIRST DOWNS	16	23
RUSHES-YARDS (NET)	29-36	34-136
PASSING YDS (NET)	271	237
Passes Att-Comp-Int	35-22-0	29-17-0
TOTAL OFFENSE PLAYS-YARDS	64-307	63-373
Fumble Returns-Yards	0-0	0-0
Punt Returns-Yards	2-4	1-12
Kickoff Returns-Yards	4-68	1-37
Interception Returns-Yards	0-0	0-0
Punts (Number-Avg)	6-39.2	6-34.2
Fumbles-Lost	4-2	1-0
Penalties-Yards	9-76	5-46
Possession Time	28:08	31:52
Third-Down Conversions	3 of 13	3 of 11
Fourth-Down Conversions	0 of 2	0 of 0
Red-Zone Scores-Chances	1-4	5-5
Sacks By: Number-Yards	2-17	3-18

RUSHING: Northeastern State-Evans, Travis 5-15; Rockmore, Joel 5-14; Deaton, Johnny 2-11; Dixon, Terrance 3-5; Donohue, Sean 2-1; Bryant, Chucky 2-1; Davis, Kenny 10-minus 11. UTSA-Soza, Eric 14-102; Glasco II, David 4-26; Williams, Tevin 4-11; Armstrong, Brandon 2-5; Johnson, Chris 6-0; Okotcha, Evans 2-minus 2; Simmons, John 2-minus 6.

**PASSING:** Northeastern State-Deaton, Johnny 12-16-0-133; Davis, Kenny 7-12-0-84; McCutcheon, Dallas 3-6-0-54; Coleman, Jahmai 0-1-0-0. UTSA-Soza, Eric 17-29-0-237; Simmons, John 0-0-0-0.

RECEIVING: Northeastern State-Sherman, Jermaine 5-95; McVay, Trey 5-75; Rockmore, Joel 3-18; Dixon, Terrance 2-29; Coleman, Jahmai 1-16; Donohue, Sean 1-11; Beam, Kyle 1-9; Nelson, Montra 1-9; Repass-Orduna, Adam 1-8; Evans, Travis 1-2; Dvorak, Ryan 1-minus 1. UTSA-Freeman, Brandon 5-43; Jones, Kam 4-59; Simpson, CheRod 3-22; Morgan, David 1-63; Monroe, Josiah 1-17; Armstrong, Brandon 1-15; Okotcha, Evans 1-12; Wanamaker, Jake 1-6.

INTERCEPTIONS: Northeastern State-None. UTSA-None.

FUMBLES: Northeastern State-Davis, Kenny 2-0; McVay, Trey 1-1; Robinson, Nate 1-1. UTSA-Simmons, John 1-0.

# GAME 2 — SATURDAY, SEPT. 10 McMurry 24, UTSA 21 SAN ANTONIO, TEXAS (ALAMODOME)

**SAN ANTONIO** — Jake Mullin threw a 32-yard touchdown pass to Delfonte Diamond with 19 seconds remaining to give McMurry a 24-21 win against UTSA in front of 31,634 fans at the Alamodome.

The Division III War Hawks took a 17-14 lead with 7:07 to go when Markell Rice recovered a blocked punt and ran eight yards for a score. UTSA came back to lead four minutes later when David Glasco II ran seven yards for a touchdown with 3:02 remaining on the clock.

Mullin, who completed 29-of-45 passes for 372 yards and one interception in addition to running for a 1-yard score, then found Diamond for the game-winner.

Diamond finished with game highs of seven receptions for a career-best 142 yards.

Eric Soza was 15-of-28 for 255 yards and two touchdowns for the Roadrunners. He also ran a dozen times for 51 yards, as UTSA racked up 487 total yards, including 232 on the ground.

Meanwhile, the Roadrunners limited McMurry to just three rushing yards on 20 attempts, but the War Hawks amassed 372 through the air.

Marlon Smith led UTSA with nine tackles, including four sacks, and he also broke up three passes and blocked a 22-yard field-goal attempt by Jesse Garcia in the second quarter.

SCORE

McMu	irry		3	7	0	14	24
UTSA	•		0	0	14	7	21
SCOR	NG SUMM	ARY					
1 st	13:08	MCM	Garcia 31	yd field goal			7-63 1:52
2nd	13:14	MCM	Mullin 1 yd	Í run (Garcia	kick)		13-86 4:36
3rd	11:29	UTSA	Simpson 22	2 yd pass froi	m Soza (lanno	kick)	7-65 3:31
	03:07	UTSA	Freeman 13	3 yd pass froi	m Soza (lanno	kick)	2-58 0:29
4th	07:07	MCM	Rice 8 yd b	olocked punt r	eturn (Garcia l	kick)	
	03:02	UTSA	Glasco II 7	yd run (lanno	kick)		5-46 2:25
	00:19	MCM	Diamond 3	2 yd pass fro	m Mullin (Gard	cia kick)	7-82 2:43

	MCM	UTSA
FIRST DOWNS	16	26
RUSHES-YARDS (NET)	20-3	43-232
PASSING YDS (NET)	372	255
Passes Att-Comp-Int	45-29-1	28-15-1
TOTAL OFFENSE PLAYS-YARDS	65-375	71-487
Fumble Returns-Yards	0-0	0-0
Punt Returns-Yards	2-27	0-0
Kickoff Returns-Yards	2-25	5-97
Interception Returns-Yards	1-20	1-0
Punts (Number-Avg)	4-49.5	5-21.0
Fumbles-Lost	1-1	1-0
Penalties-Yards	6-40	3-35
Possession Time	26:08	33:52
Third-Down Conversions	6 of 16	5 of 12
Fourth-Down Conversions	3 of 3	0 of 0
Red-Zone Scores-Chances	2-3	2-3
Sacks By: Number-Yards	1-12	5-3 <i>7</i>

RUSHING: McMurry-Johnson, Justin 10-26; Brooks, Austin 3-minus 1; Mullin, Jake 7-minus 22. UTSA-Soza, Eric 12-51; Glasco II, David 10-50; Okotcha, Evans 5-47; Johnson, Chris 6-34; Williams, Tevin 4-19; Jones, Kam 1-15; Armstrong, Brandon 2-9; Wilburn, Mike 1-5; Harrison, Kenny 1-2; Simpson, CheRod 1-0.

PASSING: McMurry-Mullin, Jake 29-45-1-372. UTSA-Soza, Eric 15-28-1-255.

RECEIVING: McMurry-Diamond, Delfonte 7-142; Neal, Simeon 6-90; Long, R.J. 6-48; Johnson, Justin 4-15; Shoffer, Eric 3-39; Brooks, Austin 1-30; Freeman, Greg 1-13; Mullin, Jake 1-minus 5. UTSA-Armstrong, Brandon 4-41; Freeman, Brandon 3-35; Morgan, David 3-32; Wanamaker, Jake 2-50; Simpson, CheRod 2-46; Jones, Kam 1-51.

INTERCEPTIONS: McMurry-Cleere, Austin 1-20, UTSA-Starling, Darrien 1-0.

FUMBLES: McMurry-Baiza, D.J. 1-1. UTSA-Johnson, Chris 1-0.

## 2011 UTSA GAME CAPSULES



## GAME 3 — SATURDAY, SEPT. 17 SOUTHERN UTAH 45, UTSA 22 CEDAR CITY, UTAH (ECCLES COLISEUM)

CEDAR CITY, Utah — Eric Soza's 10-yard touchdown pass to David Morgan put UTSA on the board first, but Southern Utah responded with 38 unanswered points en route to a 45-22 victory on Saturday night at Eccles Coliseum

Soza led a 12-play, 76-yard scoring march on the game's opening possession, but it was all Thunderbirds (2-1) from there, as the Roadrunners (1-2) dropped their first-ever contest away from the Alamo City.

Zach Sorenson connected with Deckar Alexander for a 26-yard scoring strike to tie the game at seven and back-to-back rushing scores by Austin Minefee, first from 14 yards out and later from the 1-yard line, put Southern Utah up by 14 points. Sorenson's second TD pass of the night, a 3-yarder to Jared Ursua, gave the Thunderbirds a 28-7 advantage at the half.

Dion Turner's 33-yard interception return at the 12:48 mark in the third quarter made it 35-7 and Colton Cook's 36-yard field goal a little more than two minutes later extended the lead to 31.

David Glasco II ended the drought with an 8-yard run to paydirt with 6:41 remaining in the third period, which gave him three touchdowns in as many games this season. Tevin Williams scored from nine yards out in the final quarter and Soza's 2-point conversion toss to Brandon Freeman pulled UTSA to within 16.

Ursua's second touchdown grab of the night, this time from 24 yards out, finished the scoring.

Sorenson completed 20-of-28 passes for 287 yards and three scores, as the Thunderbirds outgained the Roadrunners, 423-294.

Steven Kurfehs led the UTSA defense with a career-high 13 tackles (8 solos/5 assists).

UTSA Southe	ern Utah		1 7 14	0 14	<b>3</b> 7 10	8 7	22 45
SCORI	NG SUMM	ARY					
1 st	08:43	UTSA	Morgan 10	yd pass from	Soza (lanno l	kick)	12-76 6:17
	03:20	SUU	Alexander	11-80 5:23			
	01:08	SUU	Minefee 14	2-18 0:51			
2nd	06:38	SUU	Minefee 1	12-84 4:29			
	00:16	SUU	Ursua 3 yd	pass from So	rensen (Cook l	kick)	9-66 3:59
3rd	12:48	SUU	Turner 33 y	d interception	return (Miller	kick)	
	10:32	SUU	Cook 36 y		•	•	4-4 0:47
	06:41	UTSA	Glasco II 8	yd run (lanno	kick)		10-73 3:43
4th	09:46	UTSA			nan pass from	Soza)	9-83 3:19
	04:55	SUU			orensen (Mille		9-82 4:45

	USTA	SUU
FIRST DOWNS	22	19
RUSHES-YARDS (NET)	35-147	34-118
PASSING YDS (NET)	147	305
Passes Att-Comp-Int	29-15-1	36-24-0
TOTAL OFFENSE PLAYS-YARDS	64-294	70-423
Fumble Returns-Yards	0-0	0-0
Punt Returns-Yards	2-6	4-102
Kickoff Returns-Yards	8-159	2-42
Interception Returns-Yards	0-0	1-33
Punts (Number-Avg)	6-43.5	4-44.2
Fumbles-Lost	6-1	2-1
Penalties-Yards	5-42	10-84
Possession Time	28:20	31:40
Third-Down Conversions	6 of 14	9 of 16
Fourth-Down Conversions	0 of 1	1 of 1
Red-Zone Scores-Chances	3-3	6-7
Sacks By: Number-Yards	1-10	1-2

RUSHING: UTSA-Williams, Tevin 8-49; Soza, Eric 9-29; Johnson, Chris 5-18; Glasco II, David 6-18; Jones, Kam 1-18; Okotcha, Evans 3-14; Harrison, Kenny 1-10; Simmons, John 1-minus 2; TEAM 1-minus 7. Southern Utah-Alexander, Deckar 12-68; Minefee, Austin 14-45; Wilson, Brian 2-12; Tagliaferri, Mike 1-2; Mayer, J.J. 1-2; Team 2-minus 3; Sorensen, Brad 2-minus 8.

PASSING: UTSA-Soza, Eric 14-28-1-141; Simmons, John 1-1-0-6. Southern Utah-Sorensen, Brad 20-28-0-287; Mayer, J.J. 4-8-0-18.

RECEIVING: UTSA-Jones, Kam 4-43; Freeman, Brandon 3-38; Morgan, David 3-35; Harrison, Kenny 2-16; Okotcha, Evans 1-7; Glasco II, David 1-5; Simpson, CheRod 1-3. Southern Utah-Ursua, Jared 6-67; Pedersen, East 4-76; Alexander, Deckar 4-45; Measom, Brady 2-60; Brown, Henna 2-19; Minefee, Austin 2-18; Carli, Kaden 1-7; Aiono, Abbel 1-7; Brown, Daryl 1-5; Fox, Dylan 1-1.

INTERCEPTIONS: UTSA-None. Southern Utah-Turner, Dion 1-33

FUMBLES: UTSA-Soza, Eric 2-0; Glasco II, David 1-0; Williams, Tevin 1-0; TEAM 1-0; Armstrong, Brandon 1-1. Southern Utah-Alexander, Deckar 1-1; Team 1-0.

## GAME 4 — SATURDAY, SEPT. 24 UTSA 54, BACONE 7 SAN ANTONIO, TEXAS (ALAMODOME)

SAN ANTONIO — Evans Okotcha rushed for 106 yards and a touchdown and the UTSA defense held Bacone scoreless for more than 50 minutes in a 54-7 rout of the Warriors.

Okotcha carried the ball eight times for a 13.2-yard average en route to becoming the program's first running back to rush for more than 100 yards. The Roadrunners ground attack piled up 216 yards and three scores on 45 carries (4.8 avg.), as UTSA racked up 416 yards of total offense on the

day.

Meanwhile, the UTSA defense forced five turnovers — three interceptions and a pair of fumbles — and held Bacone, an NAIA team from Muskogee, Okla., to just 260 yards of offense.

It was the first Warriors miscue of the afternoon that led to the first UTSA

Affer Ezell Brown muffed a 47-yard punt at his own 11-yard line and Nic Johnston recovered at the seven, Soza scooted in from seven yards out on a keeper on the first play.

The defense forced a three-and-out on Bacone's next possession and a poor punt gave UTSA the ball at the 36. Dayid Glasco II capped a six-play drive with a 1-yard rush on the first play of the second quarter for his teamleading fourth fouchdown of the season.

Following another three-and-out, Soza connected with Brandon Freeman

for a 63-yard scoring strike that helped give the Birds a 21-0 lead. Steven Kurfehs then picked off a Mike Cook pass on the Warriors next drive and returned it 45 yards for the program's first-ever defensive

The defense forced another three-and-out to help set up UTSA's next

scoring march

On 4th-and-1 from the Bacone 39-yard line, Okotcha broke through the line and raced to the end zone to put the Roadrunners up by five touchdowns. Sean lanno drilled field goals from 21 and 45 yards out later in the second quarter to push the advantage to 41-0 at the half.

lanno added two more field goals — from 25 and 42 yards out — in the third stanza, extending the lead to 47-0.

Mike Wilburn hauled in an 18-yard pass from Simmons early in the fourth

quarter to make it 54-0.

Bacone broke up the shutout with 9:11 to play in the fourth when Cook found Anthony Ezell for a 71-yard touchdown pass over the middle.

			1	2	3	4	SCORE
Bacon	ne		0	0	0	7	7
UTSA			7	34	6	7	54
SCOR	ING SUMM	ARY					
1 st	04:48	UTSA	Soza 7 yd	run (lanno kic	k)		1-7 0:05
2nd	14:56	UTSA	Glasco Íl 1	yd run (lanno	kick)		6-36 2:17
	12:26	UTSA		3 yd pass fron		kick)	3-55 0:51
	10:26	UTSA		yd interceptio			
	06:38	UTSA	Okotcha 3	9 yd run (lann	o kick)		4-48 2:01
	02:56	UTSA		rd field goal	,		4-1 1:29
	00:05	UTSA	lanno 45 y	d field goal			7-19 0:51
3rd	11:3 <i>7</i>	UTSA		d field goal			6-59 2:21
	09:29	UTSA	lanno 42 y	d field goal			4-6 1:50
4th	11:33	UTSA	Wilburn 1	8 yd pass from	Simmons (lar	no kick)	9-65 4:21
	09:11	BC		d pass from Co			4-85 2:22

	BC	UTSA
FIRST DOWNS	9	15
RUSHES-YARDS (NET)	31-71	45-216
PASSING YDS (NET)	189	200
Passes Att-Comp-Int	27-12-3	25-13-0
TOTAL OFFENSE PLAYS-YARDS	58-260	70-416
Fumble Returns-Yards	0-0	0-0
Punt Returns-Yards	3–1	5-34
Kickoff Returns-Yards	8-101	2-63
Interception Returns-Yards	0-0	3-86
Punts (Number-Avg)	10-28.7	4-36.2
Fumbles-Lost	3-2	2-2
Penalties-Yards	7-55	8-65
Possession Time	29:38	30:22
Third-Down Conversions	3 of 15	7 of 17
Fourth-Down Conversions	0 of 0	1 of 2
Red-Zone Scores-Chances	0-0	6-7
Sacks By: Number-Yards	3-17	5-46

RUSHING: Bacone-Thomas, Tyler 13-52; Cook, Michael 7-28; TEAM 1-minus 1; Montgomery, Geo 7-minus 3; Twenty, Isaac 3-minus 5. UTSA-Okotcha, Evans 8-106; Simmons, John 5-45; Johnson, Chris 8-44; Simpson, CheRod 6-17; Williams, Tevin 4-13; Glasco II, David 3-4; Soza, Eric 8-minus 5: Jones, Kam 3-minus 8.

**PASSING:** Bacone-Cook, Michael 11-25-3-177; Montgomery, Geo 1-2-0-12. UTSA-Soza, Eric 9-20-0-157; Simmons, John 4-5-0-43.

RECEIVING: Bacone-Johnson, Stanley 4-24; Ezell, Anthony 3-102; Montgomery, Geo 1-24; Thomas, Sheriff 1-13; Retting, Chase 1-12; Judkins, Daniel 1-9; Rich, Rashad 1-5. UTSA-Harrison, Kenny 5-51; Freeman, Brandon 2-75; Monroe, Josiah 2-23; Wilburn, Mike 1-18; Morgan, David 1-17; Seaber, Cody 1-11; Jones, Kam 1-5

INTERCEPTIONS: Bacone-None. UTSA-Kurfehs, Steven 1-45; Wade, Triston 1-29; Johnston, Nic 1-12.

FUMBLES: Bacone-Cook, Michael 1-1; Ezell, Anthony 1-1; Retting, Chase 1-0. UTSA-Simmons, John 1-1; Johnson, Chris 1-1.



#### 2011 UTSA GAME CAPSULES

## GAME 5 — SATURDAY, OCT. 1 No. 16 SAM HOUSTON STATE 22, UTSA 7 HUNTSVILLE, TEXAS (BOWERS STADIUM)

**HUNTSVILLE** — Tim Flanders had four receptions for 93 yards and added another 91 on the ground, as 16th-ranked Sam Houston State held off UTSA (2-3) by a score of 22-7 on Saturday night at Bowers Stadium.

Torrance Williams added 96 rushing yards on just two carries, including a 59-yard reverse for a touchdown in the third quarter.

The Bearkats (4-0) got on the board first when Roadrunners quarterback Eric Soza was flagged for intentional grounding in the end zone with 2:14 remaining in the opening quarter.

Richard Sincere's 2-yard scoring toss to Keyshawn Hill with 1:33 left in the first half increased the advantage to eight.

After Williams pushed the lead to 15, Soza capped a 13-play, 39-yard scoring drive with a 1-yard plunge four seconds into the fourth quarter.

Flanders put the game out of reach seven-and-a-half minutes later when he reached paydirt from 10 yards out.

Soza connected on 26-of-52 passes for 217 yards and three interceptions, while Kam Jones caught seven for 103 yards to become the first receiver in program history to eclipse the century mark.

Steven Kurfehs led the UTSA defense with 13 tackles (9 solos/4 assists), including one for loss, and he also forced a fumble and intercepted a pass for the second game in a row.

		-					
			1	2	3	4	SCORE
UTSA			0	0	0	7	7
Sam H	Houston Stat	e	2	6	7	7	22
SCORI	NG SUMM	ARY					
1 st	02:14	SHSU	TEAM safe	tv			
2nd	01:33	SHSU			ere (Antonio kicl	k blockd)	4-32 1:45
3rd	08:43	SHSU		9 yd run (Ant		,	1-59 0:15
4th	14:56	UTSA		run (lanno ki			13-39 6:49
	07:33	SHSU	Flanders 10	O yd`run (Ant	onio kick)		4-55 0:59
					USTA		SHSU
	FIRS	ST DOWNS	5		19		14
	RUS	HES-YARD	S (NET)		19-29	4	43-222
		SING YDS			217		126
		ses Att-Com	· /		52-26-3		21-8-1

FIRST DOWNS	19	14
RUSHES-YARDS (NET)	19-29	43-222
PASSING YDS (NET)	217	126
Passes Att-Comp-Int	52-26-3	21-8-1
TOTAL OFFENSE PLAYS-YARDS	71-246	64-348
Fumble Returns-Yards	0-0	1-1 <i>7</i>
Punt Returns-Yards	0-0	6-64
Kickoff Returns-Yards	4-85	3-47
Interception Returns-Yards	1-0	3-23
Punts (Number-Avg)	7-35.1	8-35.0
Fumbles-Lost	2-2	2-1
Penalties-Yards	6-61	14-127
Possession Time	27:55	32:05
Third-Down Conversions	4 of 16	5 of 14
Fourth-Down Conversions	3 of 4	0 of 0
Red-Zone Scores-Chances	1-2	2-4
Sacks By: Number-Yards	0-0	2-18

RUSHING: UTSA-Okotcha, Evans 3-14; Johnson, Chris 3-11; Glasco II, David 2-2; Soza, Eric 7-1; Williams, Tevin 4-1. Sam Houston State-Williams, Torrance 2-96; Flanders, Tim 27-91; Hill, Keyshawn 4-21; Sincere, Richard 9-14; TEAM 1-0.

**PASSING:** UTSA-Soza, Eric 26-52-3-217. Sam Houston State-Sprowls, Greg 7-18-1-124; Sincere, Richard 1-3-0-2.

RECEIVING: UTSA-Jones, Kam 7-103; Freeman, Brandon 4-22; Okotcha, Evans 2-23; Holmes, Earon 2-16; Armstrong, Brandon 2-13; Mack, Marcellus 2-8; Harrison, Kenny 2-8; Monroe, Josiah 1-9; Wanamaker, Jake 1-6; Morgan, David 1-6; Wilburn, Mike 1-5; Williams, Tevin 1-minus 2. Sam Houston State-Flanders, Tim 4-93; Sincere, Richard 2-17; Williams, Torrance 1-14; Hill, Keyshawn 1-2.

INTERCEPTIONS: UTSA-Kurfehs, Steven 1-0. Sam Houston State-Jenkins, Kenneth 2-23; Swanson, Dax 1-0.

FUMBLES: UTSA-Johnson, Chris 1-1; Brown, Erik 1-1. Sam Houston State-Closner, Brando 2-1.

## GAME 6 — SATURDAY, OCT. 8 SOUTH ALABAMA 30, UTSA 27 (20T) SAN ANTONIO, TEXAS (ALAMODOME)

**SAN ANTONIO** — Demetre Baker ran for 88 yards and two touchdowns on just 10 carries, including the game winner in double overtime, to lift South Alabama to a 30-27 victory at UTSA on Saturday in front of 32,886 fans at the Alamodome.

Baker's first touchdown came from 21 yards out in the third quarter to tie the contest at 17.

The Roadrunners (2-4) had a chance to win it in regulation, but Sean lanno's 26-yard field goal attempt was blocked by Clifton Crews, which sent the game into overtime

In the first extra period, Ellis Hill ran for a 1-yard touchdown to put the Jaguars (3-2) up, 24-17, but UTSA answered when Eric Soza found Kam Jones wide open for a 30-yard scoring pass to continue the contest.

lanno's 43-yard field goal put the Roadrunners ahead, 27-24, but Baker responded with a 25-yard run, his longest of the season, on USA's next play from scrimmage to clinch the win.

Kendall Houston finished with 72 rushing yards and a score on 19 attempts for the Jaguars.

Meanwhile, Soza completed 15-of-22 passes for 263 yards and a pair of touchdowns, while Jones caught five of those for 103, which was his second consecutive outing over the century mark.

					J	4	OI	JCOKE
South.	Alabama		7	3	7	0	13	30
UTSA			0	17	0	0	10	27
SCORI	NG SUMM	ARY						
1 st	03:58	USA	Houston	1 yd run (	Means k	ick)		12-78 7:24
2nd	14:52	UTSA	Okotcha	50 yd pa	ss from S	oza (lann	o kick)	7-75 4:06
	11:44	USA	Means 4	8 yd field	goal		•	6-55 3:08
	06:07	UTSA	lanno 48	yd field g	goal			12-47 5:37
	02:54	UTSA	Okotcha	1 yd run	(lanno ki	ck)		2-52 0:31
3rd	08:09	USA	Baker 21	l yď run ( <i>N</i>	∧eans kid	:k)		7-76 2:47
OT	15:00	USA	Hill 1 yd	run (Mea	ns kick)	•		4-25 0:00
	15:00	UTSA	Jones 30	yd pass f	rom Sozo	a (lanno ki	ck)	1-25 0:00
	15:00	UTSA	lanno 43	yd field g	goal	•	•	4-1 0:00
	15:00	USA	Baker 25	yd run `				1-25 0:00

	USA	UTSA
FIRST DOWNS	18	23
RUSHES-YARDS (NET)	38-176	46-146
PASSING YDS (NET)	176	263
Passes Att-Comp-Int	1 <i>7</i> -11-1	22-15-0
TOTAL OFFENSE PLAYS-YARDS	55-352	68-409
Fumble Returns-Yards	0-0	0-0
Punt Returns-Yards	0-0	2-31
Kickoff Returns-Yards	4-109	2-40
Interception Returns-Yards	0-0	1-15
Punts (Number-Avg)	3-42.0	3-30.0
Fumbles-Lost	2-1	4-1
Penalties-Yards	7-50	5-53
Possession Time	26:09	33:51
Third-Down Conversions	4 of 10	5 of 13
Fourth-Down Conversions	0 of 1	3 of 3
Red-Zone Scores-Chances	2-3	1-3
Sacks By: Number-Yards	2-11	2-18

RUSHING: South Alabama-Baker, Demetre 10-88; Houston, Kendall 19-72; Keels, J.J. 3-9; Bennett, C.J. 5-6; Hill, Ellis 1-1. UTSA-Soza, Eric 15-48; Harrison, Kenny 3-36; Johnson, Chris 7-27; Okotcha, Evans 8-25; Jones, Kam 2-16; Glasco II, David 8-12; Armstrong, Brandon 1-2; Roper, John 1-2; TEAM 1-minus 22.

PASSING: South Alabama-Bennett, C.J. 11-17-1-176. UTSA-Soza, Eric 15-22-0-263.

RECEIVING: South Alabama-Gardner, Lamontis 4-70; Jones, Jereme 2-39; Lavender, Bryant 2-23; Helms, Kevin 1-32; Hollinger, Greg 1-8; Howton, Jake 1-4. UTSA-Jones, Kam 5-103; Okotcha, Evans 3-70; Harrison, Kenny 3-29; Morgan, David 1-21; Hubble, Cole 1-16; Johnson, Chris 1-15; Monroe, Joseph 1-9

 $\textbf{INTERCEPTIONS:} \ \, \textbf{South Alabama-None.} \ \, \textbf{UTSA-Waters, Mark 1-15}.$ 

FUMBLES: South Alabama-Baker, Demetre 1-0; Houston, Kendall 1-1. UTSA-Soza, Eric 3-1; TEAM 1-0.

#### 2011 UTSA GAME CAPSULES



#### GAME 7 — SATURDAY, OCT. 15 UC DAVIS 38, UTSA 17 DAVIS, CALIF. (AGGIE STADIUM)

**DAVIS, Calif.** — UC Davis sent UTSA to its third consecutive defeat with a 38-17 victory at Aggie Stadium.

After the Roadrunners (2-5) took an early 3-0 lead on Sean lanno's 28-yard field goal, the Aggies (2-4) reeled off 38 unanswered points to take command of the game.

UC Davis' scoring spree started when Randy Wright connected with Taylor Sloat for an 18-yard touchdown. Sean Kelley's 42-yard field goal with 5:54 left in the first half pushed the lead to seven and Colton Silveria ran the ball in from four yards out five minutes later to give the Aggies a 17-3 halftime lead.

Silveria added another 4-yard touchdown run with 8:29 remaining in the third quarter and Wright hooked up with Anthony Soto for a 46-yard score four-and-a-half minutes later to push the lead to 28.

Wright's third touchdown pass of the evening, this time for 21 yards to Tom Hemmingsen with 13:29 left in the game, ended the run.

Eric Soza, who was 22-of-31 for 257 yards, connected with Brandon Freeman (59 yards) and Kenny Harrison (13 yards) for scores early in the final quarter, but by then, it was too little, too late.

Wright completed 18-of-30 passes for 320 yards, while Silveria ran for 75 on 21 carries

Freeman finished the game with five catches for 108 yards to lead the Roadrunners. It was the third week in a row that a UTSA receiver surpassed the century mark.

Meanwhile, Brandon Reeves racked up a game-high 11 tackles in his return to his home state.

UTSA UC Do	ıvis		1 3 0	0 17	0 14	14 7	17 38
SCORI	NG SUMM	ARY					
1 st	01:57	UTSA	lanno 28 y	d field goal			13-88 6:57
2nd	07:31	UCD	Sloat 18 yo	d pass from W	/right (Kelley k	ick)	9-84 2:47
	05:54	UCD	Kelley 42 y	rd field goal	,		4-6 1:30
	00:53	UCD	Silveria 4 y	d run (Kelley	kick)		4-81 1:48
3rd	08:29	UCD	Silveria 4 y	d run (Kelley	kick)		5-31 2:24
	04:02	UCD	Soto 46 yd	pass from W	right (Kelley ki	ck)	3-65 0:53
4th	13:29	UCD	Hemmingse	n 21 yd pass	from Wright (	Kelley kick)	8-66 3:51
	12:51	UTSA			n Soza (lanno		2-74 0:38
	10:12	UTSA			n Soza (lanno		5-27 2:21

	USTA	UCD
FIRST DOWNS	16	25
RUSHES-YARDS (NET)	22-79	42-135
PASSING YDS (NET)	257	320
Passes Att-Comp-Int	31-22-0	30-18-0
TOTAL OFFENSE PLAYS-YARDS	53-336	72-455
Fumble Returns-Yards	0-0	0-0
Punt Returns-Yards	2-5	2-19
Kickoff Returns-Yards	7-163	3-43
Interception Returns-Yards	0-0	0-0
Punts (Number-Avg)	3-49.3	3-49.0
Fumbles-Lost	3-2	1-1
Penalties-Yards	6-48	6-71
Possession Time	25:19	34:41
Third-Down Conversions	3 of 10	5 of 12
Fourth-Down Conversions	0 of 3	2 of 2
Red-Zone Scores-Chances	2-3	4-5
Sacks By: Number-Yards	2-16	1-9

RUSHING: UTSA-Armstrong, Brandon 3-27; Jones, Kam 4-18; Soza, Eric 9-16; Johnson, Chris 5-9; Harrison, Kenny 1-9. UC Davis-Silveria, Colton 21-75; Edmonson, Austin 12-55; Hemmingsen, Tom 1-9; Reese, Josh 2-2; Wright, Randy 4-minus 1; TEAM 2-minus 5.

PASSING: UTSA-Soza, Eric 22-31-0-257. UC Davis-Wright, Randy 18-30-0-320.

RECEIVING: UTSA-Harrison, Kenny 6-23; Freeman, Brandon 5-108; Wilburn, Mike 3-30; Jones, Kam 2-31; Mack, Marcellus 1-17; Morgan, David 1-17; Wanamaker, Jake 1-12; Armstrong, Brandon 1-9; Monroe, Josiah 1-8; Glasco II, David 1-2. UC Davis-Galindo, Corey 4-41; Soto, Anthony 3-86; Hemmingsen, Tom 3-85; King, TJ 2-36; Smith, Dwight 2-28; Cody, Michael 2-26; Sloat, Taylor 1-18; Silveria, Colton 1-0.

INTERCEPTIONS: UTSA-None. UC Davis-None.

FUMBLES: UTSA-Harrison, Kenny 1-1; Soza, Eric 1-0; Jones, Kam 1-1. UC Davis-Silveria, Colton 1-1.

#### GAME 8 — SATURDAY, OCT. 29 UTSA 17, GEORGIA STATE 14 (OT) SAN ANTONIO, TEXAS (ALAMODOME)

**SAN ANTONIO** — Sean lanno's 32-yard field goal in overtime propelled UTSA to a 17-14 victory against Georgia State on Saturday at the Alamodome. The Roadrunners (3-5) rallied from an early 14-point deficit for the first come-from-behind win in program history.

After Christian Benvenuto missed wide right from 48 yards out to start the extra session, Evans Okotcha set up lanno's third field goal of the day with three rushes for nine yards on what turned out to be UTSA's first and only possession of overtime.

The Panthers (2-6) jumped out to a 14-0 advantage on a pair of big plays in the second quarter.

Donald Russell reversed field and raced past the Roadrunners defense for a 24-yard rushing touchdown with 6:28 remaining in the opening half.

Kelton Hill then connected with Albert Wilson on a 54-yard scoring toss a little less than three minutes later to silence the announced crowd of 25,977. Ianno connected on his first field goal of the afternoon, a 30-yarder, with

six seconds left on the clock and Georgia State took a 14-3 lead into the locker room.

After the two teams went scoreless in the third quarter, Chris Johnson scored from nine yards out to pull the Roadrunners within five and Eric Soza's pass to Brandon Freeman on the two-point try made it 14-11.

UTSA got the ball back with 1:59 remaining in regulation and Soza drove the Roadrunners 50 yards to set up lanno and the Pflugerville native sent the contest into overtime with a 39-yard field goal with 24 seconds to ao.

Soza was 17-of-34 for 189 yards, while Kam Jones caught a team-leading six passes for 52 yards.

Russell led Georgia State with 87 yards on 21 carries, while Hill added 46 on 11 totes in addition to completing 6-of-15 passes for 91 yards.

The Roadrunners allowed just 255 total yards, their best effort of the season, and Nic Johnston led the way with 11 tackles, two-and-a-half of which went for loss. Marlon Smith and Mark Waters also were in double figures with 10 apiece.

			1	2	3	4	ОТ	SCORE	
Georgi	ia State		0	14	0	0	0	14	
UTSA			0	3	0	11	3	1 <i>7</i>	
SCORII	NG SUMM	ARY							
2nd	06:28	GSU	Russell 2	4 yd run (	Benvenut	o kick)		8-97 4:	11
	03:44	GSU				II (Benvenu	to kick)	3-67 1:	
	00:06	UTSA		yd field		(=	,	10-48 3:	
4th	14:00	UTSA				pass from	Soza)	12-80 6:	
	00:24	UTSA		yd field		'	,	9-50 1:	35
OT	15:00	UTSA		yd field				4-9 0:0	00
						USA		UTSA	
	EIDO	ST DOWNS				16		16	
		SHES-YARDS				44-164		35-108	
		SING YDS				91		189	
		ses Att-Com				15-6-0		34-17-1	
			se Plays-yai	RDS		59-255		69-297	
		ble Returns		NDO .		0-0		0-0	
		t Returns-Ya				1-14		1-5	
		off Returns				4-57		3-90	
	Inte	rception Re	turns-Yards			1-21		0-0	
		ts (Number-				5-47.0		5-39.0	
		bles-Lost	- 31			1-0		0-0	
	Pen	alties-Yards				7-60		7-90	
	Pos	session Time	е			31:19		28:41	
	Thir	d-Down Co	nversions			3 of 13		5 of 17	
	Fou	rth-Down C	onversions			0 of 0		1 of 2	
	Red	-Zone Score	es-Chances			0-0		3-4	

RUSHING: Georgia State-Russell, Donald 21-87; Hill, Kelton 11-46; Evans, Travis 6-26; Lee, Parris 2-11; McCray, Darren 1-1; Giles, Jordan 1-0; Team 2-minus 7. UTSA-Johnson, Chris 9-33; Okotcha, Evans 9-28; Armstrong, Brandon 4-23; Soza, Eric 8-11; Harrison, Kenny 2-8; Jones, Kam 1-5; Glasco II. David 2-0.

PASSING: Georgia State-Hill, Kelton 6-15-0-91. UTSA-Soza, Eric 17-34-1-189.

RECEIVING: Georgia State-Wilson, Albert 1-54; Williams, Arthur 1-16; Williams, Danny 1-13; Giles, Jordan 1-4; Lee, Parris 1-3; Evans, Travis 1-1. UTSA-Jones, Kam 6-52; Freeman, Brandon 2-34; Johnson, Chris 2-27; Armstrong, Brandon 2-24; Harrison, Kenny 2-5; Okotcha, Evans 1-23; Morgan, David 1-16; Simpson, CheRod 1-8.

INTERCEPTIONS: Georgia State-Muasau, Jake 1-21. UTSA-None.

FUMBLES: Georgia State-Team 1-0. UTSA-None.

Sacks By: Number-Yards

#### 2011 UTSA GAME CAPSULES

#### GAME 9 — SATURDAY, NOV. 12 McNesse State 24, UTSA 21 LAKE CHARLES, LA. (COWBOY STADIUM)

**LAKE CHARLES, La.** — Andre Anderson rushed for 158 yards and a touchdown on 26 carries and McNeese State held off a late UTSA rally in a 24-21 victory.

Anderson became the first running back to eclipse the century mark against the Roadrunners, who fell to 3-6 on the year.

The Cowboys (5-5) scored the game's first 17 points before the UTSA offense came alive.

Josh Lewis' 30-yard field goal with one tick remaining in the opening quarter gave McNeese State an early 3-0 lead.

Champlain Babin's 5-yard rushing touchdown midway through the second period stretched the advantage to 10 and Anderson's 21-yard scamper a little less than four minutes later made it 17-0.

Evans Okotcha capped a six-play, 61-yard drive when he plunged into the end zone from one yard out with 39 seconds left in the half, which pulled UTSA to within 10.

Eric Soza's 7-yard scoring toss to David Morgan late in the third quarter cut the advantage to 17-14.

After Sean Ianno's potential game-tying 48-yard field goal was short midway through the final stanza, the Cowboys responded with an eight-play, 69-yard march that culminated with a 29-yard touchdown pass from Darius Carey to Josh Jordan, which put McNeese back in front by 10.

The Roadrunners answered a mere 45 seconds later when Soza connected with Jake Wanamaker on a 26-yard strike to make it 24-21, but the Cowboys were able to run off all but seven seconds to essentially clinch the three-point win.

Kam Jones set program records with eight receptions for 120 yards and it marked his third 100-yard performance in the last five games.

Meanwhile, Cody Rogers paced the defense with a school-record 16 tackles.

			1	2	3	4	SCORE
UTSA			0	7	7	7	21
McNe	ese State		3	14	0	7	24
SCOR	NG SUMM	ARY					
1 st	00:01	MCN	Lewis 30 y	d field goal			8-67 3:35
2nd	06:23	MCN	Babin 5 yd	l run (Lewis kid	ck)		6-49 2:13
	02:32	MCN	Anderson 2	21 yd run (Lev	vis kick)		5-47 1:57
	00:39	UTSA	Okotcha 1	yd run (lanno	kick)		6-61 1:24
3rd	03:31	USTA			Soza (lanno ki	ck)	7-55 3:12
4th	04:35	MCN	Jordan 29	yd pass from	Carey (Lewis k	ick)	8-69 3:21
	03:50	UTSA			from Soza (la		5-54 0:45

	UTSA	MCN
FIRST DOWNS	17	20
RUSHES-YARDS (NET)	29-66	51-251
PASSING YDS (NET)	254	124
Passes Att-Comp-Int	36-19-2	23-10-1
TOTAL OFFENSE PLAYS-YARDS	65-320	74-375
Fumble Returns-Yards	0-0	0-0
Punt Returns-Yards	0-0	3-28
Kickoff Returns-Yards	5-122	3-60
Interception Returns-Yards	1-0	2-41
Punts (Number-Avg)	6-38.7	5-31.0
Fumbles-Lost	4-2	3-2
Penalties-Yards	9-87	12-106
Possession Time	28:41	31:19
Third-Down Conversions	5 of 12	4 of 13
Fourth-Down Conversions	0 of 0	0 of 1
Red-Zone Scores-Chances	2-2	2-2
Sacks By: Number-Yards	3-15	1-7

RUSHING: UTSA-Glasco II, David 2-17; Soza, Eric 8-16; Jones, Kam 6-16; Okotcha, Evans 9-15; Simpson, CheRod 1-2; Armstrong, Brandon 3-0. McNeese State-Anderson, Andre 26-158; Carey, Darius 8-56; Celestie, Ernest 3-23; Wiltz, Marcus 4-20; Babin, Champlain 7-9; Stroud, Cody 3-minus 15.

PASSING: UTSA-Soza, Eric 19-36-2-254. McNeese State-Stroud, Cody 9-22-1-95; Carey, Darius 1-1-0-29

RECEIVING: UTSA-Jones, Kam 8-120; Harrison, Kenny 4-50; Moeller, Jeremiah 2-32; Okotcha, Evans 2-13; Wanamaker, Jake 1-26; Morgan, David 1-7; Freeman, Brandon 1-6. McNeese State-Carey, Darius 3-26; Jordan, Josh 2-38; Celestie, Ernest 2-20; Dixon, Damion 2-10; Edmonson, DeVionte' 1-30.

INTERCEPTIONS: UTSA-Starling, Darrien 1-0. McNeese State-Narcisse, Joe 1-11; Jenkins, Darrell 1-minus 52.

**FUMBLES:** UTSA-Jones, Kam 2-1; Soza, Eric 1-0; Harrison, Kenny 1-1. McNeese State-Carey, Darius 2-1; Wiltz, Marcus 1-1.

#### GAME 10 — SATURDAY, NOV. 19 UTSA 49, MINOT STATE 7 SAN ANTONIO, TEXAS (ALAMODOME)

**SAN ANTONIO** — UTSA erupted for 21 points in the first quarter and never looked back en route to a 49-7 victory against Minot State in Saturday's season finale at the Alamodome.

Jason Neill picked off a Bryce Joregenson screen pass on Minot State's opening possession and the 6-foot-3, 250-pound defensive end rumbled 67 yards to paydirt to get the Roadrunners' (4-6)scoring parade started.

Evans Okotcha extended to the lead to 14 a little more than four minutes later when he broke through the line for a 77-yard touchdown on UTSA's third play from scrimmage.

The advantage grew to 21-0 on the Roadrunners' ensuing possession when Kam Jones finished off a five-play, 48-yard drive with a 22-yard scoring jaunt.

Minot State got on the board with 8:53 remaining in the opening half when Tyson Schatz reached paydirt from two yards out, but that was all the Beavers got the rest of the way.

It was all UTSA after intermission, as Eric Soza connected with Brandon Freeman and Josiah Monroe on 33- and 14-yard scoring tosses, respectively, in the third guarter.

David Glasco II and Nate Shaw finished off the rout with short touchdown runs in the final stanza.

Brandon Armstrong rushed for 105 yards on just 10 carries, while Okotcha added 79 on his three totes, as the Roadrunners set a program record with 289 on the afternoon.

Meanwhile, Soza completed 18-of-27 passes for 178 yards and two scores.

Mark Waters had a game-high 12 tackles in his final game as a Roadrunner.

The game drew 32,369 fans and that helped UTSA break the NCAA record for average attendance for a first-year program. The Roadrunners welcomed 35,521 fans per game to the Alamodome during the 2011 season.

			1	2	3	4	SCORE
Minot	State		0	7	0	0	7
UTSA			21	0	14	14	49
SCORI	NG SUMM	ARY					
1 st	12:01	UTSA	Neill 67 yo	interception	return (lanno ki	ck)	
	07:46	UTSA		7 yd run <sup>'</sup> (lanr		'	3-86 1:29
	02:52	UTSA		d run (Ianno k			5-48 2:48
2nd	08:53	MSU	Schatz 2 ye	d run (Phillips	kick)		9-68 4:56
3rd	10:08	UTSA	Freeman 3	3 yd pass froi	m Soza (lanno	kick)	8-88 3:46
	00:00	UTSA			n Soza (lanno k		8-48 4:28
4th	09:04	UTSA	Glasco II 2	yd run (lanno	kick)		9-45 4:52
	00:22	UTSA	Shaw 5 yd	run (lanno ki	ck) ,		10-38 6:00
					MSU		UTSA

	MOU	UISA
FIRST DOWNS	15	23
RUSHES-YARDS (NET)	33-86	39-289
PASSING YDS (NET)	149	178
Passes Att-Comp-Int	25-9-3	2 <i>7</i> -18-1
TOTAL OFFENSE PLAYS-YARDS	58-235	66-467
Fumble Returns-Yards	0-0	0-0
Punt Returns-Yards	0-0	2-11
Kickoff Returns-Yards	8-112	1-34
Interception Returns-Yards	1-0	3-101
Punts (Number-Avg)	7-38.1	2-40.0
Fumbles-Lost	2-0	2-1
Penalties-Yards	7-45	9-105
Possession Time	27:19	32:41
Third-Down Conversions	3 of 13	9 of 12
Fourth-Down Conversions	0 of 0	1 of 1
Red-Zone Scores-Chances	1-1	4-5
Sacks By: Number-Yards	1-8	4-33

RUSHING: Minot State-Schatz, Tyson 16-66; Youngren, Nico 7-65; Eggl, Blake 1-2; Team 1-minus 2; Jorgenson, Bryce 2-minus 21; Evans, C.J. 6-minus 24. UTSA-Armstrong, Brandon 10-105; Okotcha, Evans 3-79; Jones, Kam 4-47; Glasco II, David 7-20; Soza, Eric 5-16; Shaw, Nate 4-16; Simpson, CheRod 2-8; Simmons, John 1-3; Monroe, Josiah 1-1; Wilburn, Mike 1-minus 2; Harrison, Kenny Liminus 4.

PASSING: Minot State-Evans, C.J. 3-13-1-68; Jorgenson, Bryce 6-12-2-81. UTSA-Soza, Eric 18-27-1-178.

RECEIVING: Minot State-Taylor, Jabari 7-128; Jones, Logan 1-23; Sorensen, Brent 1-minus 2. UTSA-Freeman, Brandon 5-58; Harrison, Kenny 4-27; Monroe, Josiah 2-20; Wanamaker, Jake 1-23; Jones, Kam 1-11; Holmes, Earon 1-11; Shaw, Nate 1-11; Mack, Marcellus 1-9; Armstrong, Brandon 1-7; Wilburn, Mike 1-1.

INTERCEPTIONS: Minot State-Henke, Eric 1-0. UTSA-Neill, Jason 1-67; Wade, Triston 1-23; Johnston, Nic 1-11.

**FUMBLES:** Minot State-Jorgenson, Bryce 1-0; Evans, C.J. 1-0. UTSA-Soza, Eric 1-1; Harrison, Kenny 1-0.

# RECORD BOOK





### TEAM SINGLE-SEASON RECORDS

Offense	
Offense	
<b>Points</b> 1266	_2011
Total Touchdowns 133	_2011
Two-Point Conversions 12	_2011
First Downs 1200	_2011
Rushing Attempts 1347	_2011
<b>Rushing Yards</b> 11,448	_2011
Rushing Yards Per Game 1144.8	_2011
Rushing Average 14.2	_2011
Rushing Touchdowns 116	_2011
Passing Attempts 1313	_2011
Passing Completions 1177	_2011
<b>Passing Yards</b> 12,197	_2011
Passing Yards Per Game 1219.7	_2011
Passing Average 112.4	_2011
Passing Touchdowns 115	_2011
Passing Efficiency 1125.6	_2011
<b>Total Plays</b> 1660	_2011
<b>Total Offense</b> 13,645	_2011

Total Offense Per Game 1364.5	_2011
<b>Yards Per Play</b> 15.5	_2011
Third-Down Conversions 152 (of 134)	_2011
Fourth-Down Conversions 19 (of 16)	_2011
Defense	
<b>Total Tackles</b> 1676	_2011
<b>Solo Tackles</b> 1340	_2011
Assisted Tackles 1336	_2011
<b>Tackles For Loss</b> 160 (for 274)	_2011
<b>Sacks</b> 126 (for 194)	_2011
Quarterback Hurries	_2011
Forced Fumbles	_2011
Fumble Recoveries	_2011
Interceptions 110	_2011
Interception Yards 1202	_2011
Yards Per Interception 120.2	_2011
Interception Touchdowns 12	_2011
Passes Defended	_2011

Special Teams	
Extra Points 131 (of 31)	_2011
<b>Field Goals</b> 111 (of 18)	2011
<b>Kickoffs</b> 151	2011
Touchbacks 15	2011
Kickoff Returns	2011
Kickoff Return Yards 1890	2011
Kickoff Return Average	2011
<b>Punts</b> 147	2011
<b>Punt Average</b> 136.3	2011
<b>Punt Returns</b> 115	2011
Punt Return Yards 1104	2011
Punt Return Average 16.9	2011
Blocked Kicks	2011
Other	
<b>Penalties</b> 163 (for 632)	_2011

### INDIVIDUAL SINGLE-SEASON/CAREER RECORDS

	٠,
74	=

Offense	Receiving Yards	Interceptions
Points         1. Sean lanno       64       2011         2. David Glasco II       30       2011         Evans Okotcha       30       2011         4. Brandon Armstrong       28       2011         5. Two players with       18       2011	Receiving Yards         1. Kam Jones       578       2011         2. Brandon Freeman       419       2011         3. David Morgan       214       2011         4. Kenny Harrison       209       2011         5. Evans Okotcha       148       2011	1. Nic Johnston 2 2011 Steven Kurfehs 2 2011 Darrien Starling 2 2011 Triston Wade 2 2011
Total Touchdouse	Receving Average         1. David Morgan       16.5       2011         2. Kam Jones       14.8       2011         Evans Okotcha       14.8       2011         4. Brandon Freeman       14.0       2011	Interception Yards
1. David Glasco II 5 (5/0) 2011 2. Evans Okotcha 5 (4/1) 2011 3. Brandon Freeman 4 (0/4) 2011 4. Kam Jones 3 (1/2) 2011 5. Eric Soza 2 (2/0) 2011	4. Brandon Freeman       14.0       2011         Receiving Yards Per Game         1. Kam Jones       57.8       2011         2. Brandon Freeman       41.9       2011         3. David Morgan       21.4       2011	Interception Touchdowns
Rushing Attempts         1. Eric Soza       95       2011         2. Evans Okotcha       50       2011         3. Chris Johnson       49       2011         4. David Glasco II       44       2011         5. Brandon Armstrong       25       2011	3. David Morgan       21.4       2011         Receiving Touchdowns         1. Brandon Freeman       4       2011         2. Kam Jones       2       2011         David Morgan       2       2011         Jake Wanamaker       2       2011	Passes Defended         1. Marlon Smith       7       2011         2. Darrien Starling       6       2011         3. Mark Waters       4       2011         4. Three players with       3       2011
Rushing Yards         1. Evans Okotcha       326       2011         2. Eric Soza       285       2011         3. Chris Johnson       176       2011         4. Brandon Armstrong       171       2011         5. David Glasco II       149       2011	Defense	Special Teams  Extra Points 1. Sean lanno 31 (of 31)2011
4. Brandon Armstrong	1. Brandon Reeves       69       2011         2. Mark Waters       68       2011         3. Steven Kurfehs       61       2011         4. Nic Johnston       59       2011         5. Mauricio Sanchez       44       2011	Field Goals 1. Sean lanno 11 (of 18)2011  Kickoffs
2. Evans Okotcha       6.5       2011         Rushing Yards Per Game         1. Evans Okotcha       32.6       2011         2. Eric Soza       28.5       2011         3. Chris Johnson       22.0       2011	Solo Tackles         1. Mark Waters       36       2011         2. Steven Kurfehs       32       2011         3. Nic Johnston       30       2011         4. Brandon Reeves       27       2011         5. Two players with       23       2011	1. Sean lanno 42 2011 2. Josh Ward 9 2011 <b>Touchbacks</b> 1. Sean lanno 5 2011
3. Chris Johnson       22.0       2011         Rushing Touchdowns       1. David Glasco II       5       2011         2. Evans Okotcha       4       2011         3. Eric Soza       3       2011		Kickoff Returns         1. Kenny Harrison       19       2011         2. Kam Jones       7       2011         3. Brandon Armstrong       4       2011         4. Seth Grubb       3       2011
3. Eric Soza32011  Passing Attempts 1. Eric Soza 3072011 2. John Simmons 62011	Assisted Tackles         1. Brandon Reeves       42       2011         2. Mark Waters       32       2011         3. Nic Johnston       29       2011         Steven Kurfehs       29       2011         5. Mauricio Sanchez       27       2011	Kickoff Return Yards  1. Kenny Harrison 510 2011  2. Kam Jones 171 2011
Passing Completions         1. Eric Soza	Tackles For Loss         1. Marlon Smith       10.0       2011         2. Nic Johnston       9.0       2011         3. Brandon Reeves       8.5       2011         4. Three players with       4.0       2011	3. Brandon Armstrong 79 2011 4. Seth Grubb 57 2011 5. Josiah Monroe 22 2011  Kickoff Return Average
Passing Yards         1. Eric Soza       2,148 _ 2011         2. John Simmons       49 _ 2011	Sacks         1. Marlon Smith       8.0       2011         2. Brandon Reeves       6.0       2011         3. Ferrington Macon       2.5       2011	1. Kenny Harrison26.82011 <b>Punts</b> 1. Josh Ward302011 2. Kristian Stern162011
Passing Yards Per Game 1. Eric Soza 214.8 _2011  Passing Touchdowns 1. Eric Soza 14 2011	Quarterback Hurries         1. Marlon Smith       5       2011         2. Ashaad Mabry       4       2011         3. Steven Kurfehs       3       2011         4. Three players with       2       2011	Punt Average 1. Josh Ward 35.1 2011
Passing Efficiency 1. Eric Soza 124.0 _2011		Punt Returns           1. Erik Brown         11         2011           2. Brandon Armstrong         2         2011
Total Offense 1. Eric Soza 2,433 _2011	Forced Fumbles           1. Triston Wade         3         2011           2. Nic Johnston         2         2011	Punt Return Yards         1. Erik Brown       75       2011         2. Brandon Armstrong       13       2011         3. Joseph Lizcano       11       2011         4. Kam Jones       5       2011
Total Offense Per Game 1. Eric Soza 243.3 _2011	Fumble Recoveries           1. Nic Johnston         3         2011           2. Triston Wade         2         2011	
Receptions         1. Kam Jones       39       2011         2. Brandon Freeman       30       2011         3. Kenny Harrison       28       2011         4. David Morgan       13       2011         5. Brandon Armstrong       11       2011		Punt Return Average 1. Eric Brown 6.82011  Blocked Kicks 1. Six players with 12011

#### TEAM SINGLE-GAME RECORDS

#### Offense

#### **Points**

- 1. 54 \_\_\_\_\_vs. Bacone (9/24/11)
- 2. 49 vs. Minot State (11/19/11)

#### **Total Touchdowns**

- 1. 7 \_\_\_\_\_ vs. Minot State (11/19/11)
- 2. 6 \_\_\_\_\_vs. Bacone (9/24/11)

#### First Downs

- 1. 26 \_\_\_\_\_ vs. McMurry (9/10/11)
- 2. 23 3x, last vs. Minot State (11/19/11)

#### **Rushing Attempts**

- 1. 46 \_\_\_ vs. South Alabama (10/8/11)
- 2. 45 vs. Bacone (9/24/11)

#### **Rushing Yards**

- 1. 289\_\_\_\_ vs. Minot State (11/19/11)
- 2. 232\_\_\_\_\_ vs. McMurry (9/10/11)

#### **Rushing Touchdowns**

- 1. 4 \_\_\_\_\_ vs. Minot State (11/19/11)
- 2. 3 vs. Bacone (9/24/11)

#### **Rushing Average**

- 1. 7.4 \_\_\_\_ vs. Minot State (11/19/11)
- 2. 5.4 \_\_\_\_\_ vs. McMurry (9/10/11)

#### **Passing Attempts**

- 1. 52 at Sam Houston State (10/1/11)
- 2. 36 \_\_\_at McNeese State (11/12/11)

#### **Passing Completions**

- 1. 26\_\_\_at Sam Houston State (10/1/11)
- 2. 22 at UC Davis (10/15/11)

#### **Passing Yards**

- 1. 263\_vs. South Alabama (10/8/11)
- 2. 257\_\_\_\_at UC Davis (10/15/11)

#### **Passing Average**

- 1. 12.0 \_\_\_ vs. South Alabama (10/8/11)
- 2. 9.1 \_\_\_\_\_ vs. McMurry (9/10/11)

#### **Passing Touchdowns**

1. 2 7x, last vs. Minot State (11/19/11)

#### **Total Plays**

1. 71 \_\_\_at Sam Houston State (10/1/11) 71 \_\_\_\_\_ vs. McMurry (9/10/11)

#### **Total Offense**

- 1. 487\_\_\_\_\_ vs. McMurry (9/10/11)
- 2. 467 vs. Minot State (11/19/11)

#### **Plays Average**

- 1. 7.1 \_\_\_\_ vs. Minot State (11/19/11)
- 2. 6.9 \_\_\_\_\_ vs. McMurry (9/10/11)

#### **Third-Down Conversions**

- 1. 9 (of 12) vs. Minot State (11/19/11)
- 2. 7 (of 17)\_\_\_\_\_vs. Bacone (9/24/11)

#### **Fourth-Down Conversions**

- 1. 3 (of 3) \_ vs. South Alabama (10/8/11)
- 2. 3 (of 4) \_\_ at Sam Houston State (10/1/11)

#### **Turnovers**

- 1. 5 \_\_\_at Sam Houston State (10/1//11)
- 2. 4 \_\_\_\_at McNeese State (11/12/11)

#### **Defense**

#### **Total Tackles**

- 1. 82 at McNeese State (11/12/11)
- 2. 76 \_\_\_ vs. Georgia State (10/29/11)

#### **Solo Tackles**

- 1. 42 at McNeese State (11/12/11)
- 2. 40 \_\_\_\_\_at UC Davis (10/15/11)

#### **Assisted Tackles**

- 1. 46 vs. Georgia State (10/29/11)
- 2. 44 \_\_ at Northeastern State (9/3/11)

#### **Tackles For Loss**

- 1. 11 \_\_\_\_\_vs. Bacone (9/24/11)
- 2. 9 \_\_\_\_at McNeese State (11/12/11)

#### Sacks

1. 5 \_\_\_\_\_vs. Bacone (9/24/11) 5 vs. McMurry (9/10/11)

#### **Quarterback Hurries**

1. 5 vs. Minot State (11/19/11) 3\_\_\_\_4x, last vs. Georgia State (10/29/11)

#### **Forced Fumbles**

1. 2 \_\_\_ 3x, last at Sam Houston State (10/1/11)

#### **Fumble Recoveries**

1. 2\_\_\_ 3x, last at McNeese State (11/12/11)

#### Interceptions

1. 3 \_\_\_\_\_ vs. Minot State (11/19/11) 3 vs. Bacone (9/24/11)

#### **Interception Yards**

- 1. 101\_\_\_\_ vs. Minot State (11/19/11)
- 2. 86 vs. Bacone (9/24/11)

#### **Interception Touchdowns**

1. 1 2x, last vs. Minot State (11/19/11)

#### **Passes Defended**

- 1. 8 vs. Bacone (9/24//11)
- 2. 4 3x, last vs. Minot State (11/19/11)

#### **Special Teams**

#### **Extra Points**

- 1. 7 (of 7)\_\_\_ vs. Minot State (11/19/11)
- 2. 6 (of 6) \_\_\_\_\_vs. Bacone (9/24/11)

#### Field Goals

- 1. 4 (of 4) \_\_\_\_\_vs. Bacone (9/24/11)
- 2. 3 (of 4) \_\_ vs. Georgia State (10/29/11)

#### **Kickoffs**

- 1. 11 \_\_\_\_\_vs. Bacone (9/24/11)
- 2. 8 vs Minot State (11/19/11)

#### **Touchbacks**

- \_\_vs. Bacone (9/24/11)
- 2. 2 at Southern Utah (9/17/11)

#### **Kickoff Returns**

- 1. 8 \_\_\_\_\_at Southern Utah (9/17/11)
- 2. 7 \_\_\_\_\_at UC Davis (10/15/11)

#### **Kickoff Return Yards**

- 1. 163 \_at UC Davis (10/15/11)
- 2. 159\_\_\_\_at Southern Utah (9/17/11)

#### **Punts**

- 1. 7 \_\_at Sam Houston State (10/1/11)
- 2. 6\_\_\_ 3x, last at McNeese State (11/12/11)

#### **Punt Returns**

- 1. 5 vs. Bacone (9/24/11)
- 2. 2 4x, last vs. Minot State (11/19/11)

#### **Punt Return Yards**

- 1. 34 vs. Bacone (9/24/11)
- 2. 31 \_\_\_ vs. South Alabama (10/8/11)

#### **Blocked Kicks**

1. 1\_\_\_\_6x, last vs. Minot State (11/19/11)

#### Other

#### **Penalties**

1. 9 (for 105) \_\_vs. Minot State (11/19/11) 9 (for 87) at McNeese State (11/12/11)

### INDIVIDUAL SINGLE-GAME RECORDS



Offense	Defense	Kickoffs
Points	Total Tackles	1. Sean lanno 10 (vs. BC, 9/24/11)
1. Sean lanno 18 (vs. BC, 9/24/11)	1. Cody Rogers 16 (at MCN, 11/12/11)	2. Sean lanno8 (vs. MSU, 11/19/11)
2. Evans Okotcha 12 (vs. USA, 10/8/11)	2. Steven Kurfehs13 (at SHSU, 10/1/11)	
	Steven Kurfehs13 (at SUU, 9/17/11)	Touchbacks
Total Touchdowns		1. Sean lanno 3 (vs. BC, 9/24/11)
1. Evans Okotcha 2 (vs. USA, 10/8/11)	Solo Tackles	2. Sean lanno 2 (vs. SUU, 9/17/11)
	1. Steven Kurfehs 9 (vs. USA, 10/8/11)	Kickoff Returns
Rushing Attempts	Steven Kurfehs 9 (at SHSU, 10/1/11)	1. Kenny Harrison 4 (at UCD, 10/15/11)
1. Eric Soza 15 (vs. USA, 10/8/11)		Brandon Armstrong 4 (at SUU, 9/17/11)
2. Eric Soza14 (vs. NSU, 9/3/11)	Assisted Tackles	
Rushing Yards	1. Cody Rogers 9 (at MCN, 11/12/11)	Kickoff Return Yards
1. Evans Okotcha 106 (vs. BC, 9/24/11)	2. Mark Waters 8 (vs. MSU, 11/19/11)	1. Kenny Harrison111 (at UCD, 10/15/11)
2. Brandon Armstrong _105 (vs. MSU, 11/19/11)	Steven Kurfehs 8 (vs. NSU, 9/3/11)	2. Kenny Harrison 86 (at MCN, 11/12/11)
2. Brandon / anishong _100 (13. 7400, 11, 17, 11)	Tackles For Loss	
Longest Rush	1. Marlon Smith 4 (vs. MCM, 9/10/11)	Longest Kickoff Return
1. Evans Okotcha 77t (vs. MSU, 11/19/11)	2. Nic Johnston 2.5 (vs. GSU, 10/29/11)	1. Kenny Harrison 41 (vs. BC, 9/24/11)
2. Evans Okotcha 46 (vs. BC, 9/24/11)	Marlon Smith2.5 (at UCD, 10/15/11)	2. Kenny Harrison 40 (2x, last at MCN, 11/12/11)
		Punts
Rushing Touchdowns	Sacks	
1. Seven players1 (last vs. MSU, 11/19/11)	1. Marlon Smith 4 (vs. MCM, 9/10/11)	1. Josh Ward7 (at SHSU, 10/1/11) 2. Kristian Stern6 (at MCN, 11/12/11)
	2. Marlon Smith 2 (at UCD, 10/15/11)	losh Ward 6 (at SIIII 9/17/11)
Passing Attempts		Josh Ward 6 (at SUU, 9/17/11) Josh Ward 6 (vs. NSU, 9/3/11)
1. Eric Soza52 (at SHSU, 10/1/11)	Quarterback Hurries	30311 77414 0 (73.1100, 770, 11)
2. Eric Soza 36 (at MSU, 11/12/11)	1. Ashaad Mabry2 (vs. MSU, 11/19/11)	Longest Punt
Passing Completions	Steven Kurfehs 2 (vs. MCM, 9/10/11)	1. Kristian Stern 55 (at UCD, 10/15/11)
Passing Completions 1. Eric Soza26 (at SHSU, 10/1/11)	e	2. Kristian Stern 52 (at UCD, 10/15/11)
2. Eric Soza 22 (at UCD, 10/15/11)	Forced Fumbles	Josh Ward 52 (vs. BC, 9/24/11)
2. Ene 6024 22 (at 665, 10, 10, 11)	1. Six players 1 (last at SHSU, 10/1/11)	
Passing Yards	Fumble Recoveries	Punt Returns
1. Eric Soza263 (vs. USA, 10/8/11)	1. Nic Johnston2 (vs. BC, 9/24/11)	1. Erik Brown4 (vs. BC, 9/24/11)
2. Eric Soza255 (vs. MCM, 9/10/11)	2. Eight players1 (last at MCN, 11/12/11)	2. Erik Brown2 (vs. MSU, 11/19/12)
	2. 2.g.:: prayers <u> </u>	Erik Brown 2 (at UCD, 10/15/11)
Longest Passing Completion	Interceptions	Erik Brown 2 (vs. USA (10/8/11)
1. Soza to Freeman63t (vs. BC, 9/24/11)	1. Seven players _ 1 (last, vs. MSU, 11/19/11)	Punt Return Yards
Soza to Morgan63 (vs. NSU, 9/3/11)	_ , , = ,	1. Erik Brown 31 (vs. USA, 10/8/11)
Descine Touchdours	Longest Interception Return	2. Erik Brown 23 (vs. BC, 9/24/11)
Passing Touchdowns  1 Fric Soza 2 /6x Jast vs MSU 11/10/11)	1. Jason Neill 67t (vs. MSU, 11/19/11)	=== (==, ., = ., ., .,
1. Eric Soza 2 (6x, last vs. MSU, 11/19/11)	2. Steven Kurfehs 45t (vs. BC, 9/24/11)	Longest Punt Return
Total Offense	<b>D D</b> ( ) (	1. Erik Brown 16 (vs. USA, 10/8/11)
1. Eric Soza339 (vs. NSU, 9/3/11)	Passes Defended	Erik Brown 16 (vs. BC, 9/24/11)
2. Eric Soza311 (vs. USA, 10/8/11)	1. Marlon Smith3 (vs. MCM, 9/10/11)	
	2. Darrien Starling 2 (vs. BC, 9/24/11)	All-Purpose Yards
Receptions	Triston Wade 2 (vs. BC, 9/24/11)	1. Kenny Harrison143 (at UCD, 10/15/11)
1. Kam Jones8 (at MCN, 11/12/11)	Special Teams	2. Kenny Harrison136 (at MCN, 11/12/11)
2. Kam Jones7 (at SHSU, 10/8/11)	•	Kam Jones 136 (at MCN, 11/12/11)
	Extra Points	Blocked Kicks
Receiving Yards	1. Sean lanno7 (vs. MSU, 11/19/12)	1. Six players _ 1 (6x, last vs. MSU, 11/19/11)
1. Kam Jones 120 (at MCN, 11/12/11)	2. Sean lanno6 (vs. BC, 9/24/11)	1. Jix piayers _ 1 (0x, last vs. 14150, 11/19/11)
2. Brandon Freeman 108 (at UCD, 10/15/11)	Field Goals	
Language Dagantian	1. Sean lanno 4 (of 4, vs. BC, 9/24/11)	
Longest Reception	2. Sean lanno _ 3 (of 4, vs. GSU, 10/29/11)	
<ol> <li>Brandon Freeman _ 63t (vs. BC, 9/24/11)</li> <li>David Morgan 63 (vs. NSU, 9/3/11)</li> </ol>	2. 3001 101110 _ 0 (01 4, 13. 300, 10/2//11)	
David Morgan 05 (vs. 1450, 9/3/11)	Longest Field Goal	
Description Touch decime	1 Sean Janno 48 (vs. LISA 10/8/11)	

 Receiving Touchdowns
 1. Sean lanno \_\_\_\_\_\_\_ 48 (vs. USA, 10/8/11)

 1. Nine players \_\_\_\_1 (last vs. MSU, 11/19/11)
 2. Sean lanno \_\_\_\_\_\_\_ 45 (vs. BC, 9/24/11)

### OPPONENT SINGLE-GAME RECORDS

Offense	Longest Reception	Special Teams
Points	<b>I:</b> 71tAnthony Ezell, BC (9/24/11)	Extra Points
<b>T:</b> 45 Southern Utah (9/17/11) <b>I:</b> 124x, last Colton Silveria, UCD (10/15/11)	Receving Touchdowns I: 2 Jared Ursua, UCD (10/15/11)	<b>T:</b> 6 (of 6) Southern Utah (9/17/11) <b>I:</b> 6 (of 6) Colton Cook, SUU (9/17/11)
<b>Total Touchdowns T:</b> 6 Southern Utah (9/17/11) <b>I:</b> 2 4x, last Colton Silveria, UCD (10/15/11)	Third-Down Conversions T: 9 (of 16) Southern Utah (9/17/11)	Field Goals  T: 1 6x, last McNeese State (11/12/11)  I: 1 6x, last Josh Lewis, MCN (11/12/11)
First Downs T: 25 UC Davis (10/15/11)	Fourth-Down Conversions T: 3 (of 3) McMurry (9/10/11)	Longest Field Goal I: 48 Jordan Means, USA (10/8/11)
Rushing Attempts	Defense	Kickoffs
<b>T:</b> 51 McNeese State (11/12/11) <b>I:</b> 27 Tim Flanders, SHSU (10/1/11)	Total Tackles 1: 12_3x, last, Jake Johnson, USA (10/8/11)	<b>T:</b> 8 Southern Utah (9/17/11) <b>I:</b> 7 _ 2x, last Sean Kelley, UCD (10/15/11)
Rushing Yards T: 251 McNeese State (11/12/11) 1: 158 _ Andre Anderson, MCN (11/12/11)	Tackles For Loss T: 7 3x, last UC Davis (10/15/11) I: 3 2x, last Jake Johnson, USA (10/8/11)	Touchbacks T: 2 South Alabama (10/8/11) I: 2 _Michel Chapuseaux, USA (10/8/11)
Longest Rush 1: 592x, last Andre Anderson, MCN (11/12/11)	Sacks T: 3 Bacone (9/24/11) I: 2 Jake Muasau, GSU (10/29/11)	Kickoff Returns T: 8 2x, last Minot State (11/19/11) I: 7 Stanley Johnson, BC (9/24/11)
<b>Rushing Touchdowns T:</b> 4 South Alabama (10/8/11) <b>I:</b> 2 3x, last Colton Silveria, UCD (10/15/11)	Quarterback Hurries 1: 22x, last Montavious Williams, USA (10/8/11)	Kickoff Return Yards T: 112 Minot State (11/19/11) I: 89 Stanley Johnson, BC (9/24/11)
Passing Attempts T: 45 McMurry (9/10/11) I: 45 Jake Mullin, MCM (9/10/11)	Forced Fumbles T: 3 _ 2x, last South Alabama (10/8/11) I: 2Clifton Crews, USA (10/8/11)	Longest Kickoff Return 1: 55 Jereme Jones, USA (10/8/11)
Passing Completions T: 29 McMurry (9/10/11) I: 29 Jake Mullin, MCM (9/10/11)	Fumble Recoveries T: 2 4x, McNeese State (11/12/11) I: 111x, last Luke Artz, MSU (11/19/11)	Punts T: 10 Bacone (9/24/11) I: 9 David Covey, BC (9/24/11)
Passing Yards T: 372 McMurry (9/10/11) I: 372 Jake Mullin, MCM (9/10/11)	Interceptions T: 3 Sam Houston State (10/1/11) I: 2 _ Kenneth Jenkins, SHSU (10/1/11)	Longest Punt I: 64 _ Matt Hubbard, GSU (10/29/11)
Longest Passing Completion 1: 71t Cook to Ezell, BC (9/24/11)	Longest Interception Return 1: 33t Dion Turner, SUU (9/17/11)	Punt Returns T: 6 Sam Houston State (10/1/11) I: 5 _Brandon Closner, SHSU (10/1/11)
Passing Touchdowns T: 3 2x, last UC Davis (10/15/11) I: 3 2x, last Randy Wright, UCD (10/15/11)	Interception Touchdowns T: 1 Southern Utah (9/17/11) I: 1 Dion Turner, SUU (9/17/11)	Punt Return Yards T: 102 Southern Utah (9/17/11) I: 103_Brady Measom, SUU (9/17/11)
<b>Total Plays T:</b> 74 McNeese State (11/12/11)	Passes Defended T: 7 _ 3x, last Georgia State (10/29/11) I: 4 Gene Hudson, MCM (9/10/11)	Longest Punt Return 1: 62 Brady Measom, SUU (9/17/11)
<b>Total Offense T:</b> 455 UC Davis (10/15/11) <b>I:</b> 350 Jake Mullin, MCM (9/10/11)	<b>Safeties T:</b> 1 Sam Houston State (10/1//11)	Blocked Kicks T: 2 McMurry (9/10/11) I: 13x, last Clifton Crews, USA (10/8/11)
Receptions 1: 7 _ 2x, last Jabari Taylor, MSU (11/19/11)	<b>Turnovers T:</b> 5Bacone (9/24//11)	Other Penalties T-14/(-107) C - 14 - 15 (10/1/11)
Receving Yards		<b>T:</b> 14 (for 127)Sam Houston State (10/1/11)

Receving Yards
1: 142 \_Delfonte Diamond, MCM (9/10/11)

#### ALAMODOME SINGLE-GAME RECORDS



#### Offense

#### **Points**

**T:** 54 \_\_\_\_\_ UTSA (vs. BC, 9/24/11) **I:** 18 \_ Sean lanno, UTSA (vs. BC, 9/24/11)

#### **Total Touchdowns**

T: 7 \_\_\_\_\_UTSA (vs. MSU, 11/19/11)
1: 2 \_\_\_\_Demetre Baker, USA (10/8/11)

#### **First Downs**

**T:** 26\_\_\_\_\_ UTSA (vs. MCM, 9/10/11)

#### **Rushing Attempts**

**T:** 46 \_\_\_\_\_ UTSA (vs. USA, 10/8/11) **I:** 21 \_ Donald Russell, GSU (10/29/11)

#### **Rushing Yards**

**T:** 289\_\_\_\_\_UTSA (vs. MSU, 11/19/11) **I:** 106 \_ Evans Okotcha, UTSA (vs. BC, 11/19/11)

#### **Longest Rush**

1: 77t \_\_ Evans Okotcha, UTSA (vs. MSU, 11/19/11)

#### **Rushing Touchdowns**

#### **Passing Attempts**

**T:** 45 \_\_\_\_\_ McMurry (9/10/11) **I:** 45 \_\_\_\_ Jake Mullin, MCM (9/10/11)

#### **Passing Completions**

**T:** 29 \_\_\_\_\_ McMurry (9/10/11) **I:** 29 \_\_\_\_ Jake Mullin, MCM (9/10/11)

#### **Passing Yards**

**T:** 372 \_\_\_\_\_ McMurry (9/10/11) **I:** 372 \_\_\_\_ Jake Mullin, MCM (9/10/11)

#### **Longest Passing Completion**

1: 71t\_\_\_\_ Cook to Ezell, BC (9/24/11)

#### **Passing Touchdowns**

**T:** 2 \_ UTSA (5x, last vs. MSU, 11/19/11) **I:** 2 \_ Eric Soza, UTSA (4x, last vs. MSU, 11/19/11)

#### **Total Plays**

**T:** 71 \_\_\_\_\_ UTSA (vs. MCM, 9/10/11)

#### **Total Offense**

**T:** 487\_\_\_\_ UTSA (vs. MCM, 9/10/11) **I:** 350\_\_\_ Jake Mullin, MCM (9/10/11)

#### Receptions

1: 7 \_ 2x, last Jabari Taylor, MSU (11/19/11)

#### **Receving Yards**

1: 142 \_Delfonte Diamond, MCM (9/10/11)

#### **Longest Reception**

1: 71t\_\_\_\_Anthony Ezell, BC (9/24/11)

#### **Receving Touchdowns**

1: 1 \_\_\_\_\_13x, last Josiah Monroe & \_\_\_\_Brandon Freeman, UTSA (vs. MSU, 11/19/11)

#### **Third-Down Conversions**

**T:** 9 (of 12) \_\_UTSA (vs. MSU, 11/19/11)

#### **Fourth-Down Conversions**

**T:** 3 (of 3) \_\_ 2x, last UTSA (vs. USA, 10/8/11)

#### **Defense**

#### **Total Tackles**

1: 12 \_ 5x, last Mark Waters, UTSA (vs. MSU, 11/19/11)

#### **Tackles For Loss**

**T:** 11 \_\_\_\_\_ UTSA (vs. BC, 9/24/11) **I:** 4\_ Marlon Smith, UTSA (vs. MCM, 9/10/11)

#### Sacks

**T:** 5 \_\_\_ UTSA (2x, last vs. BC, 9/24/11) **I:** 4\_ Marlon Smith, UTSA (vs. MCM, 9/10/11)

#### **Quarterback Hurries**

1: 2 4x, last Montavious Williams, USA (10/8/11)

#### **Forced Fumbles**

**T:** 3 \_\_\_\_\_\_South Alabama (10/8/11) **I:** 2 \_\_\_\_\_Clifton Crews, USA (10/8/11)

#### **Fumble Recoveries**

**T:** 2 \_\_ 3x, last UTSA & Bacone (9/24/11) **I:** 2 \_\_Nic Johnston, UTSA (vs. BC, 9/24/11)

#### **Interceptions**

**T:** 3 \_\_UTSA (2x, last vs. MSU, 11/19/11) **I:** 1 \_\_11x, last 3 UTSA players (vs. MSU, 11/19/11)

#### **Longest Interception Return**

1: 67t Jason Neill, UTSA (vs. MSU, 11/19/11)

#### **Interception Touchdowns**

**T:** 1 \_ UTSA (2x, last vs. MSU, 11/19/11) **I:** 1 \_ 2x, last Jason Neill, UTSA (vs. MSU, 11/19/11)

#### **Passes Defended**

**T:** 8 \_\_\_\_\_UTSA (vs. BC, 9/24/11) **I:** 4 \_\_\_ Gene Hudson, MCM (9/10/11)

#### **Turnovers**

**T:** 5 \_\_\_\_\_\_Bacone (9/24//11)

#### **Special Teams**

#### **Extra Points**

**T:** 7 (of 7) \_\_\_\_\_UTSA (vs. BC, 9/24/11) **I:** 7 (of 7) Sean lanno, UTSA (vs. BC, 9/24/11)

#### Field Goals

**T:** 4 (of 4) \_\_\_\_\_UTSA (vs. BC, 9/24/11) **I:** 4 (of 4) \_ Sean lanno, UTSA (vs. BC, 9/24/11)

#### **Longest Field Goal**

1: 48 \_\_ Sean lanno, UTSA (vs. USA, 10/8/11) 48 \_\_\_ Jordan Means, USA (10/8/11)

#### **Kickoffs**

**T:** 11 \_\_\_\_\_UTSA (vs. BC, 9/24/11) **I:** 10 \_\_Sean lanno, UTSA (vs. BC 9/24/11)

#### **Touchbacks**

**T:** 3 \_\_\_\_\_UTSA (vs. BC, 9/24/11) **I:** 3 Sean lanno, UTSA (vs. BC, 9/24/11)

#### **Kickoff Returns**

**T:** 8 \_\_\_ 2x, last Minot State (11/19/11) **I:** 7 \_\_\_ Stanley Johnson, BC (9/24/11)

#### **Kickoff Return Yards**

**T:** 112\_\_\_\_\_ Minot State (11/19/11) **I:** 89 \_\_\_ Stanley Johnson, BC (9/24/11)

#### **Longest Kickoff Return**

**1:** 55 \_\_\_\_ Jereme Jones, USA (10/8/11)

#### **Punts**

**T:** 10 \_\_\_\_\_ Bacone (9/24/11) **I:** 9 \_\_\_\_\_ David Covey, BC (9/24/11)

#### **Longest Punt**

**1:** 64 \_ Matt Hubbard, GSU (10/29/11)

#### **Punt Returns**

**T:** 5 \_\_\_\_\_UTSA (vs. BC, 9/24/11) **I:** 4 \_ Erik Brown, UTSA (vs. BC, 9/24/11)

#### **Punt Return Yards**

**T:** 34 \_\_\_\_\_UTSA (vs. BC, 9/24/11) **I:** 31 \_\_ Erik Brown, UTSA (vs. BC, 9/24/11)

#### **Longest Punt Return**

1: 16\_Erik Brown, UTSA (2x, last vs. USA, 10/8/11)

#### **Blocked Kicks**

**T:** 2 \_\_\_\_\_ McMurry (9/10/11) **I:** 1\_7x, last Cory Williams, UTSA (vs. MSU, 11/19/11)

#### Other

#### **Penalties**

**T:** 9 (for 105) UTSA (vs. MSU, 11/19/11) 9 (for 76) Northeastern State (9/3/11)

## 100

#### MISCELLANEOUS RECORDS

#### **UTSA Program Firsts**

**UTSA team captains** — Senior S Mark Waters, sophomores LB Steven Kurfehs and QB Eric Soza, freshman WR Kam Jones

**Opening kickoff** — Northeastern State's Dylan Beers for 62 yards

**Opening kickoff return** — UTSA's Kam Jones for 37 yards to UTSA's 45-yard line

Play from scrimmage — UTSA's Brandon Armstrong rush for 4-yard loss

First down & play of 10 or more yards — UTSA's Eric Soza rush for 19 yards (opening possession)

Pass completion, pass play for 10 or more yards & passing first down — Soza to CheRod Simpson for 13 yards on team's opening possession

**Touchdown** — Soza rush for 14 yards at 11:35 mark of first quarter

PAT — UTSA's Sean Ianno

First drive — 7 plays, 55 yards, 3:25 time of possession, which resulted in a touchdown

**Sack** — UTSA's Ferrington Macon for 6-yard loss on Northeastern State's second possession

**Three-and-out** — UTSA's first defensive possession

**Penalty** — Defensive offsides by Northeastern State on UTSA's second possession

**Passing TD** — Soza to Jake Wannamaker for six yards at 6:34 mark of first quarter

**Penalty against UTSA** — Josh Ward kick out-of-bounds following Roadrunners' second touchdown

**Timeout called by UTSA** — 3:59 mark in first quarter

**Play longer than 35 yards** — Soza pass to Jones for 38 yards on UTSA's third possession

**Punt by UTSA** — Ward for 37 yards on UTSA's fourth possession (returned for seven yards by Nate Robinson)

**Field-goal attempt** — Sean lanno for 21 yards, which was good with no time remaining in first half on UTSA's sixth possession

**Points allowed by UTSA** — Beers 22-yard field goal at 10:41 mark of third quarter

**Punt return** — Armstrong for 12 yards after a 32-yard punt by Cody Lenz at 6:38 mark of third quarter

**Play of more than 50 yards** — Soza pass to David Morgan for 63 yards at 5:56 mark of third quarter

**Turnover** — Mauricio Sanchez forced fumble on first play of fourth quarter, recovered by Crosby Adams

**Blocked FG** — Franky Anaya with 2:02 left in second quarter vs. McMurry (9/10)

**Interception** — Darrien Starling with 3:36 left in third quarter vs. McMurry (9/10)

**Defensive TD** — Steven Kurfehs interception return with 10:26 left in second quarter vs. Bacone (9/24)

**Blocked punt** — Joseph Lizcano with 4:25 left in second quarter vs. Bacone (9/24)

**Blocked PAT** — Marlon Smith with 1:53 left in the second quarter vs. Sam Houston State (10/1)

#### **All-Time Television Appearances**

	2011 (3-3)	
Sept. 1	) McMurry (LN) L, 2	1-24
Sept. 1	7 _ at Southern Útah (MUT) _ L, 2:	2-45
Sept. 2	4 Bacone (LN) W, .	54-7
Oct. 8	South Alabama (LN) _L, 27-30	) (2OT)
Oct. 2	Georgia State (LN) _ W, 17-1	<b>4</b> (OT)
Nov. 1	Minot State (LN) W.	49-7

Key: (LN) Longhorn Network; (MUT) My Utah TV

## All-Time Overtime Games

L, 27-30 (2OT) vs. South Alabama (10/8/11) W, 17-14 vs. Georgia State (10/29/11)



#### NCAA RECORDS





### ALL-TIME LETTERWINNNERS

Crosby Adams (2011)
Adefemi Adekeye (2011)
Franky Anaya (2011)
Darius Anderson (2011)
Brandon Armstrong (2011)
James Bakke (2011)
Brady Brown (2011)
Erik Brown (2011)
Richard Burge (2011)
Miguellino Byrd (2011)
Brandon Freeman (2011)
David Glasco II (2011)
Seth Grubb (2011)
Jeremy Hall (2011)
Cody Harris (2011)
Kenny Harrison (2011)

Lekenwic Haynes (2011)
Cole Hicks (2011)
Earon Holmes (2011)
Cole Hubble (2011)
Sean lanno (2011)
Scott Inskeep (2011)
Chris Johnson (2011)
Nic Johnston (2011)
Kam Jones (2011)
Steven Kurfehs (2011)
Nate Leonard (2011)
Joseph Lizcano (2011)
Sean Luchnick (2011)
Ashaad Mabry (2011)
Marcellus Mack (2011)
Ferrington Macon (2011)

Jesse Medrano (2011)
Jeremiah Moeller (2011)
Josiah Monroe (2011)
David Morgan (2011)
Jason Neill (2011)
T.J. Neilsen (2011)
Evans Okotcha (2011)
Drew Phillips (2011)
Brandon Reeves (2011)
Payton Rion (2011)
William Ritter (2011)
Cody Rogers (2011)
John Roper (2011)
Mike Sanchez (2011)
Mauricio Sanchez (2011)

Nate Shaw (2011)
CheRod Simpson (2011)
Marlon Smith (2011)
Eric Soza (2011)
Darrien Starling (2011)
Blake Terry (2011)
Alondre Thorn (2011)
Triston Wade (2011)
John Walker III (2011)
Jake Wanamaker (2011)
Josh Ward (2011)
Mark Waters (2011)
Mike Wilburn (2011)
Cory Williams (2011)

Tevin Williams (2011)